OFFICERS

Carl Ribaudo, President
Shelly Thomsen, Vice President
Harold Singer, Treasurer
<u>DIRECTORS</u>
Martin Goldberg
Jason Burke

TAHOE RESOURCE CONSERVATION DISTRICT
BOARD OF DIRECTORS MEETING
Tuesday, July 14, 2020
Location: Teleconference – See Below
South Lake Tahoe, CA 96150
10:00 AM – 1:00 PM

AGENDA

IMPORTANT NOTICE REGARDING COVID-19 AND TELECONFERENCED MEETINGS:

Based on the mandates by the Governor in Executive Order N-33-20 and the County Public Health Officer to shelter in place and the guidance from the CDC, to minimize the spread of the coronavirus, please note the following changes to the District's ordinary meeting procedures:

- The District offices are not open to the public at this time. (See the District's Promulgation of Rules and Orders)
- The meeting will be conducted via teleconference using Zoom. (See Executive Order N-29-20)
- All members of the public seeking to observe and/or to address the local legislative body may participate in the meeting telephonically or otherwise electronically in the manner described below.

HOW TO OBSERVE THE MEETING

Telephone: Listen to the meeting live by calling Zoom at (669) 900-6833 or (346) 248-7799. Enter the Meeting ID# 993-703-0547 followed by the pound (#) key. More phone numbers can be found on Zoom's website at https://zoom.us/u/abb4GNs5xM if the line is busy. Enter Password (if required): 749701

Computer: Watch the live streaming of the meeting from a computer by navigating to https://us04web.zoom.us/j/9937030547 using a computer with internet access that meets Zoom's system requirements (see https://support.zoom.us/hc/en-us/articles/201362023-System-Requirements-for-PC-Mac-and-Linux). Enter Password (if required): 749701

Mobile: Log in through the Zoom mobile app on a smartphone and enter Meeting ID# 993-703-0547, Enter Password (if required): 749701.

HOW TO SUBMIT PUBLIC COMMENTS:

Before the Meeting: Please email your comments to admin@tahoercd.org, write "Public Comment" in the subject line. In the body of the email, include the agenda item number and title, as well as your comments. If you would like your comment to be read aloud at the meeting (not to exceed five minutes at staff's cadence), prominently write "Read Aloud at Meeting" at the top of the email. All comments received before 5:00 PM on the day before the meeting will be held, will be included as an agenda supplement on the District's website under the relevant meeting date and provided to the Board at the meeting. Comments received after this time will be treated as contemporaneous (Telephonic / Electronic Comments).

Telephonic / Electronic Comments: During the meeting, the Board President or designee will announce the opportunity to make public comments and identify the cut off time for submission. A short recess (generally less

than 10 minutes) will take place during the time public comment is open to allow the comments to be collected. Please email your comments to admin@tahoercd.org, write "Public Comment" in the subject line. In the body of the email, include the agenda item number and title, as well as your comments. Once the public comment period is closed, all comments timely received will be read aloud by staff. Comments received after the close of the public comment period will be added to the official record after the meeting.

ACCESSIBILITY INFORMATION:

Board Meetings are accessible to people with disabilities and others who need assistance. Individuals who need special assistance or a disability-related modification or accommodation (including auxiliary aids or services) to observe and/or participate in this meeting and access meeting-related materials should contact Nicole Cartwright, Executive Director, at least 48 hours before the meeting at (530) 543-1501 ext. 111 or ncartwright@tahoercd.org. Advanced notification will enable the District to swiftly resolve such requests to ensure accessibility.

PUBLIC RECORDS

Public Records that relate to any item on the open session agenda for a meeting are available for public inspection. Those records that are distributed after the agenda posting deadline for the meeting are available for public inspection at the same time they are distributed to all or a majority of the members of the Board. The documents will be made available on the Tahoe RCD Website: www.tahoercd.org.

Agenda Posted: TRCD Administrative Office and www.tahoercd.org

AGENDA

RECOMMENDATION PAGE

- I. CALL TO ORDER
- II. DIRECTORS' ROLL CALL

III. COMMUNICATIONS FROM AUDIENCE

This is an opportunity for members of the public to address the Board on any short non-agenda items that are within the subject matter jurisdiction of the District. No discussion or action can be taken on matters not listed on the agenda, per the Brown Act. Each member of the public who has submitted a comment shall be allotted five minutes.

- IV. CHANGES OR ADDITIONS TO THE AGENDA
- V. APPROVAL OF THE AGENDA Action/Approve
- VI. FINANCIALS
 - 1. Financials through May 2020 Action/Approve 1-5
 - 2. Invoice Transmittals Action/Approve 6-15
 - Accounts Payable

6/1/20

6/8/20

6/15/20

6/22/20

Partners Payable

6/1/20

6/5/20

• US Bank 6/16/20

| | 3. Bank Reconciled Cash Statements | Discussion Only | 16-53 |
|-------|---|-----------------|-------|
| VII. | NRCS (Bulleted items will be discussed however no action will be ta | ken) | |
| | 1. General Update | Discussion Only | - |
| VIII. | CONSENT AGENDA | | |
| | June 9, 2020 Board Meeting Minutes June 23, 2020 Special Board Meeting Minutes | Action/Approve | 54-58 |
| IX. | CONSENT FORWARD | | |
| X. | REPORTS (Bulleted items will be discussed however no action will be | e taken) | |
| | Executive Director June 2020 Activity Report – Nicole Cartwright Final Polaris Creek Feasibility Study | Discussion Only | 59-60 |
| | Program Manager June 2020 Activity Report – Nicole Shaw Tahoe Home Retrofit Guide publication | Discussion Only | 61-62 |
| | 3. Program Manager June 2020 Activity Report – Chris Kilian Status of COVID operations and future plans | Discussion Only | 63-64 |
| | Program Manager June 2020 Activity Report – Andrew Schurr | Discussion Only | 65 |
| XI. | NEW BUSINESS | | |
| | 10:15 a.m. Nationwide Guaranteed Minimum Interest Rate change | Action/Approve | 66-71 |
| | 2. Nationwide investment fund plan change | Action/Approve | 72-76 |
| | 3. 10:30 a.m. Review monthly and quarterly financial reporting documents for Board presentation | Action/Approve | - |
| XII. | OLD BUSINESS None | | |

CLOSING STATEMENTS (Statements from the Board and Staff no discussion is permitted)

XIV. ADJOURNMENT

XIII.

Tahoe Resource Conservation District Balance Sheet

As of May 31, 2020

| | May 31, 20 |
|---|-------------------------|
| ASSETS | |
| Current Assets | |
| Checking/Savings 0101 · EDC | 3,319.89 |
| 0102 · Petty Cash | 250.00 |
| 0103 · JPMorgan Chase | 1,300,682.20 |
| Total Checking/Savings | 1,304,252.09 |
| Accounts Receivable | |
| 1000 · Accounts Receivable | 608,925.54 |
| Total Accounts Receivable | 608,925.54 |
| Other Current Assets | |
| 0142 · Prepaid Health Insurance | 70,303.93 |
| 0144 · Prepaid Rent | 1,291.50 5 430.02 |
| 0150 · Prepaid Workers Comp 1001 · Retention Receivable | -5,439.02 25,286.36 |
| 1002 - Other Receivables | -1,507.00 |
| Total Other Current Assets | 89,935.77 |
| Total Current Assets | 2,003,113.40 |
| Fixed Assets | ,, |
| 0160 · Fixed Assets - Equipment | 15,405.00 |
| 0162 · Fixed Assets - Computers | 46,715.00 |
| 0163 · Accrued Depreciation | -95,672.00 |
| 0164 · Fixed Assets - Furniture | 26,922.00 |
| 0166 · Fixed Assets - Autos | 54,711.00 |
| 0167 · Leasehold Improvement | 15,260.00 |
| Total Fixed Assets | 63,341.00 |
| TOTAL ASSETS | 2,066,454.40 |
| LIABILITIES & EQUITY | |
| Liabilities | |
| Current Liabilities | |
| Accounts Payable | |
| 0202 · Accounts Payable | 35,156.45 |
| 0203 · Partners Payable | 335,552.79 |
| 0214 · Sales Tax Payable | 829.03 |
| Total Accounts Payable | 371,538.27 |
| Credit Cards 0204 · US Bank Credit Card | 15 047 00 |
| | 15,247.92 |
| Total Credit Cards | 15,247.92 |
| Other Current Liabilities | 50 707 07 |
| 0159 · Comp Abs Liability | 59,787.97 |
| 0213 · Unearned Revenue - Advances | 81,375.24 |
| 0217 · Unearned Revenue- 120 Days 0219 · Partners Retentions Payable | -1,445.84 47.847.69 |
| 0213 · Partiers Retentions Payable | 25,286.36 |
| Total Other Current Liabilities | 212,851.42 |
| Total Current Liabilities | 599,637.61 |
| | <u> </u> |
| Total Liabilities | 599,637.61 |
| Equity 0340 - Capital Assets | 62 244 00 |
| 0340 · Capital Assets 0350 · Fund Balance | 63,341.00 858,794.58 |
| 0360 · Previous Year's Adjustment | -1,960,238.58 |
| 32000 · Retained Earnings | 2,675,500.89 |

9:34 AM 07/10/20 Accrual Basis

Tahoe Resource Conservation District Balance Sheet As of May 31, 2020

| | May 31, 20 |
|----------------------------|--------------|
| Net Income | -170,581.10 |
| Total Equity | 1,466,816.79 |
| TOTAL LIABILITIES & EQUITY | 2,066,454.40 |

Tahoe Resource Conservation District **Profit & Loss**

May 2020

| | May 20 | Jul '19 - May 20 |
|---|--------------|------------------------|
| Ordinary Income/Expense | | |
| Income 1100 · EDC Property Tax;Current Secure | 0.00 | 82,869.79 |
| 1160 · Placer County Taxes | 27,612.37 | 29,032.48 |
| 1170 · Placer County Property Tax | 0.00 | 42,717.52 |
| 1177 · EDC Interest Earnings | 75.11 | 9,754.58 |
| 1178 · US Bank Credit Incentive | 0.00 | 2,060.99 |
| 1200 · Grant Revenues 1200.75 · CTC SRP 16 | 0.00 | 24,211.75 |
| 1200.75 · CTC SRF 16 | 0.00 | 5,738.30 |
| 1200.83 · CTC AIS 16 | 0.00 | 115,330.98 |
| 1200.84 · PROP 84 R3 | 0.00 | 259,732.75 |
| 1200.86 · STPUD P84 R3 | 0.00 | 96,198.62 |
| 1200.87 · SWRCB SWP | 0.00 | 2,181.82 |
| 1200.88 · SNPLMA Fire 1200.92 · Placer SWP 17 | 0.00 0.00 | 526,996.26 |
| 1200.92 · Place! SWP 17 | 0.00 | 23,831.29 13,632.85 |
| | | |
| Total 1200 · Grant Revenues | 0.00 | 1,067,854.62 |
| 1201 · Grant Revenues - 2 1201.03 · NRCS 004 | 0.00 | 4,680.96 |
| 1201.03 · NRCS 004 1201.07 · EPCCHOA | 0.00 | 1,983.89 |
| 1201.08 · NDSL AIS 18 | 0.00 | 8,332.31 |
| 1201.09 · NRCS 040 | 0.00 | 7,266.86 |
| 1201.11 · CTCJPA-18-301 | 0.00 | 19,938.60 |
| 1201.12 · CTCJPA-18-001 | 0.00 | 4,164.87 |
| 1201.14 · CTC Polaris 18 1201.16 · CTC AIS EM 17 | 0.00 0.00 | 59,254.61 13,371.70 |
| 1201.16 • CTC AIS EM 17 1201.17 • CTC Monitoring 18 | 0.00 | 8,361.15 |
| 1201.18 · EDC EC 18 | 0.00 | 106,972.85 |
| 1201.19 · CTC AIS Collab | 0.00 | 420,005.18 |
| 1201.24 · Douglas SWP 19 | 0.00 | 8,119.61 |
| 1201.25 · Washoe SWP 19 | 0.00 | 13,642.26 |
| 1201.26 · CSLT SWP 19 1201.27 · NDOT SWP 19 | 0.00 0.00 | 18,680.54 23,917.56 |
| 1201.27 · NDOT SWP 19 1201.28 · NDOT SR431 | 0.00 | 11,844.19 |
| 1201.29 · TRPA 19 | 0.00 | 485,063.62 |
| 1201.31 · BOR JM | 0.00 | 118,260.75 |
| 1201.33 · NDSL AIS 19 | 0.00 | 4,900.55 |
| 1201.34 · CTCJPA-19-301 | 0.00 | 76,499.06 |
| 1201.35 · CTCJPA-19-001-0140 1201.36 · CTC RR 19 | 0.00 0.00 | 1,408.20 14,201.62 |
| 1201.36 CTC RK 19 1201.37 Calfire HRREV 19 | 0.00 | 4,145.70 |
| 1201.38 · CTC JPA 19-001 | 0.00 | 135,504.06 |
| 1201.39 · Calfire PAP 19 | 0.00 | 10,266.11 |
| 1201.40 · CALTRANS SWP 19 | 0.00 | 20,210.09 |
| 1201.41 · TRPA NDSL 19 M | 0.00 | 8,746.37 |
| 1201.42 · TRPA 20 1201.43 · Douglas SWP 20 | 0.00 0.00 | 131,723.17 5,095.05 |
| 1201.44 · CSLT SWP 20 | 0.00 | 5,150.73 |
| 1201 · Grant Revenues - 2 - Other | 0.00 | 23,544.50 |
| Total 1201 · Grant Revenues - 2 | 0.00 | 1,775,256.72 |
| 1250 · Contributions | 0.00 | 271.00 |
| 1500 · Administration Income | 0.00 | 286.92 |
| 1500.26 · NDSL AIS-16 1500.27 · CTC SRP 16 | 0.00 | 2,421.18 |
| 1500.34 · CTC AIS 16 | 0.00 | 9,002.89 |
| 1500.35 · CTC UVL | 0.00 | 2,530.21 |
| 1500.37 · Placer SWP 17 | 0.00 | 3,574.69 |
| 1500.38 · EDC SWP 17 | 0.00 | 13,762.07 |
| 1500.47 · NDSL AIS 18 | 0.00 | 416.62 |
| 1500.49 · CTCJPA-18-301 | 0.00 | 2,273.76 624.73 |
| 1500.50 · CTCJPA-18-001 1500.52 · CTC Polaris 18 | 0.00 0.00 | 624.73 47,842.50 |
| 1300.32 GTG F GIGITS 10 | 0.00 | 41,042.30 |

Tahoe Resource Conservation District **Profit & Loss**

May 2020

| | May 20 | Jul '19 - May 20 |
|---|--------------|--------------------|
| 1500.53 · CTC AIS EM 17 | 0.00 | 1,337.18 |
| 1500.54 · CTC Monitoring 18 | 0.00 | 507.82 |
| 1500.55 · EDC EC 18 | 0.00 | 4,529.58 |
| 1500.58 · Douglas SWP 19 | 0.00 | 13,427.04 |
| 1500.59 · Washoe SWP 19 | 0.00 | 13,763.72 |
| 1500.60 · CSLT SWP 19 | 0.00 | 2,802.08 |
| 1500.61 · NDOT SWP 19 | 0.00 | 3,587.63 |
| 1500.62 · NDOT SR431 | 0.00 | 406.28 |
| 1500.64 · CTCJPA-19-301 | 0.00 | 11,407.59 |
| 1500.65 · CTCJPA-19-001-0140 | 0.00 | 211.23 |
| 1500.66 · NDSL AIS 19 | 0.00 | 245.04 |
| 1500.67 · CTC RR 19 | 0.00 | 1,703.31 |
| 1500.68 · CTCJPA 19-001 | 0.00 | 20,286.32 |
| 1500.69 · TRPA CALFIRE 19 | 0.00 | 2,369.94 |
| 1500.70 · BOR JM | 0.00 | 8,822.18 |
| 1500.71 · Calfire HRREV 19 | 0.00 | 497.49 |
| 1500.72 · Calfire PAP 19 | 0.00 | 1,231.93 |
| 1500.73 · CALTRANS SWP 19 | 0.00 | 3,031.51 |
| 1500.74 · Douglas SWP 20 | 0.00 | 764.26 |
| 1500.75 · CSLT SWP 20 1500 · Administration Income - Other | 0.00 | 772.61 4,158.12 |
| | 0.00 | <u> </u> |
| Total 1500 · Administration Income | 0.00 | 178,598.43 |
| 1600 · CTCJPA Vehicle Maintenance | 0.00 | 1,343.14 |
| Total Income | 27,687.48 | 3,189,759.27 |
| Gross Profit | 27,687.48 | 3,189,759.27 |
| Expense 3000 · Gross Wages | 44,513.98 | 1,238,392.40 |
| 3020 · Retirement Expense | , | ,, |
| 3020.1 · CalPERS Unfunded Liability | 0.00 | 22,740.00 |
| 3020 · Retirement Expense - Other | 5,959.87 | 98,343.70 |
| Total 3020 · Retirement Expense | 5,959.87 | 121,083.70 |
| 3021 · OASDI Expense | 2,498.43 | 75,539.17 |
| 3022 · Medicare Expense | 620.83 | 17,534.47 |
| 3023 · Employee CalPERS | -2,882.06 | -25,847.33 |
| 3024 · CA SDI Employer | 0.00 | 1,490.87 |
| 3025 · Employee Nationwide | 0.00 | 0.00 |
| 3040 Employer Health Insurance | -0.02 | 71,361.43 |
| 3041 · SUI | 318.14 | 18,093.16 |
| 3042 · Employee Health | -1,701.70 | -16,297.53 |
| 3050 · Comp Abs Expense | 2,665.92 | 59,722.21 |
| 3060 · Workers Compensation | 835.05 | 60,153.80 |
| 3080 · Employee Benefits - Travel | 0.00 | 4,375.00 |
| 3090 · Paychex Expense | 192.76 | 1,795.85 |
| 3095 · FIT Liability | -2,552.48 | -3,490.93 |
| 4010 · Advertisement | 900.00 | 10,139.17 |
| 4040 · Telephone | 987.65 | 12,016.77 |
| 4060 · Meeting Expense | 0.00 | 1,167.05 |
| 4085 · Refuse Disposal | 0.00 | 7.05 |
| 4100 · Insurance | 0.00 | 25,311.31 |
| 4140 · Equipment Maintenance | 1,084.77 | 11,900.46 |
| 4161 · Vehicle Maintenance | 293.14 | 3,959.42 |
| 4220 · Membership / Dues 4240 · Miscellanious Expense | 0.00 0.00 | 10,665.51 12.00 |
| 4250 · Licenses and Permits | 0.00 | 14,609.25 |
| 4260 · Office Expense | 684.81 | 6,767.99 |
| 4260 · Office Expense 4261 · Postage | 173.76 | 855.01 |
| 4261 · Postage 4262 · Software Expense | 66.19 | 895.97 |
| 4266 · Printing | 0.00 | 9,864.46 |
| 4300 · Professional Fees | 0.00 | 5,007.40 |
| 4300.04 · GriffinSystems, Inc. | 0.00 | 1,218.75 |
| 4300.10 · Tahoe Marine & Excavating | 0.00 | 6,040.00 |
| a Experiently | 5.55 | 5,5 .5.00 |

Tahoe Resource Conservation District **Profit & Loss**

May 2020

| | May 20 | Jul '19 - May 20 |
|---|--------------|------------------------|
| 4300.11 · Platinum Advisors, LLC | 0.00 | 5,500.00 |
| 4300.14 · Cody's Tree Service | 0.00 | 1,800.00 |
| 4300.17 · Platinum Consulting Group | 0.00 | 10,393.75 |
| 4300.18 · Eide Bailly | 2,108.60 | 2,515.35 |
| Total 4300 · Professional Fees | 2,108.60 | 27,467.85 |
| 4305 · Audit Fees | 0.00 | 17,600.00 |
| 4313 · Legal Services | 819.00 | 4,925.12 |
| 4420 · Rents & Leases; Equipment | 961.88 | 5,631.61 |
| 4440 · Rent; Building | 4,709.60 | 56,518.74 |
| 4462 · Computer Equipment | 0.00 | 2,526.27 |
| 4500 · Project / Grant Supplies | 3,187.14 | 154,180.88 |
| 4501 · Contract Project | | |
| 4501.03 · Hauge Brueck Associates | 13,232.00 | 140,559.15 |
| 4501.06 · TCPUD | 0.00 | 3,013.35 |
| 4501.14 · Sierra Nevada Alliance | 0.00 | 13,750.00 |
| 4501.19 · Truckee Rvr Watershed Council | 0.00 | 50,981.60 |
| 4501.20 · UC Davis | 0.00 | 60,067.33 |
| 4501.21 · UNR | 0.00 | 73,843.14 |
| 4501.29 · STPUD | 0.00 | 109,924.93 |
| 4501.30 · Nevada Tahoe Conservation Dist | 0.00 | 1,797.07 |
| 4501.31 · Strasenburgh/High Sierra Water | 0.00 | 4,859.31 |
| 4501.35 · Marine Taxonomic Serv (MTS) | 8,900.00 | 144,086.25 |
| 4501.37 · North Tahoe FD | 0.00 | 133,283.57 |
| 4501.38 · North Lake Tahoe FPD | 0.00 | 141,001.01 |
| 4501.39 · Balance Hydrologics | 0.00 | 59,223.68 |
| 4501.4 · Clean Tahoe Program | 286.90 | 5,661.55 |
| 4501.40 · Tahoe Douglas FPD | 5,000.00 | 38,349.65 |
| 4501.41 · American Rivers | 0.00 | 8,573.52 |
| 4501.42 Alpine Watershed Group | 0.00 | 13,278.99 |
| 4501.46 · Brontosaurus LLC | 0.00 | 7,020.00 |
| 4501.48 · SDBX | 2,125.00 | 4,247.50 |
| 4501.49 · Geosyntec Consultants, Inc. | 0.00 0.00 | 13,414.50 |
| 4501.5 · DRI 4501.50 · CA State Parks & Recreation | 0.00 | 15,216.21 18,677.40 |
| 4501.50 · CA State Parks & Recreation 4501.51 · Zephyr Collaboration, LLC | 0.00 | 9,663.80 |
| 4501.91 · Ascent Environmental | 0.00 | 229,797.32 |
| 4501.93 · Turner & Associates | 0.00 | 392.00 |
| 4501.97 · Environmental Incentives | 0.00 | 17,411.15 |
| 4501 · Contract Project - Other | 0.00 | 3,612.80 |
| Total 4501 · Contract Project | 29,543.90 | 1,321,706.78 |
| 4502 · Education and Outreach | 0.00 | 2,532.47 |
| 4503 · Staff Development | 0.00 | 3,339.57 |
| 4540 · Professional Development | 0.00 | 1,800.00 |
| 4600 · Transportation / Travel | 0.00 | 1,506.75 |
| 4602 · Mileage | 132.12 | 2,639.60 |
| 4606 · Fuel Expense | 1,183.72 | 9,026.52 |
| 4607 Fines Fees and Penalties | 250.00 | 1,070.75 |
| 6040 · ULM Capital Outlay | 36.18 | 8,702.24 |
| 6043 · ULM Deferred Maintenance | 1,321.11 | 1,321.11 |
| 6600 · ULM Support | 710.30 | 5,556.23 |
| 6610 · CTCJPA Vehicle Mainten 6920 · Bank Charges | 0.00 0.00 | 136.19 74.00 |
| Total Expense | 99,622.59 | 3,360,340.37 |
| Net Ordinary Income | -71,935.11 | -170,581.10 |
| Net Income | -71,935.11 | -170,581.10 |
| | | |



| Date: | 6/1/2020 | | Document Total: | | |
|------------------|---|--|-----------------|-----------|---------------------|
| Prepared By: | Sarah Bauwens | | | \$ | 1,806.08 |
| Contact Phone: | 530-543-1501 ext.106 | | | | |
| I HEREBY CERTIFY | THAT THE INVOICE(S) LISTED BELOW WERE NECESSA THAT NO PRIOR CLAIM HAS BEEN P | | | 1 DELIVER | ED OR PERFORMED AND |
| Authorizing S | | - House | 1/8 | | Ce/4/2020 |
| Object | Vendor Name | Invoice Date | Invoice Number | | Amount |
| 4313 | Best Best & Krieger LLP | 5/14/2020 | 876795 | \$ | 369.00 |
| 4313 | Best Best & Krieger LLP | 5/14/2020 | 876796 | \$ | 450.00 |
| 4300 | Platinum Advisors, LLC | 6/1/2020 | 29737 | \$ | 500.00 |
| 4420 | Sani-Hut Company Inc. | 5/26/2020 | 0188777-IN | \$ | 309.20 |
| 4420 | Sani-Hut Company Inc. | 5/26/2020 | 0188776-IN | \$ | 177.88 |
| | | | | | |
| | | | TOTAL: | \$ | 1,806.08 |
| | | and the same of th | | | |
| | | | | | |
| | | PHS PA | ID | | |
| | | | | | |
| | | 11.00 | 2020 | | |
| | APPROVED | 6000 | | | |
| | APPROV | | | | |
| | V | | | | |
| | | | | | |
| | | | | | |
| | | | | | |
| | | | | | |
| | | | | | |
| | | | | | |
| | | | | | |
| | | | | | |
| | | | | | |
| | | | | | |
| | | | | | |
| | | | | | |
| | | | | _ | |
| | | | | | |
| | | | | | |
| | | | | | |
| | | | | | |
| | | | | | |
| | | | | | |
| | | | | _ | |
| | | | | | |
| | | | | | |
| | | | | | |
| | | | | | |
| | | - | | | |
| | | | | _ | |
| | | | | | |
| | | | | | |
| | | | | | |
| | | | | | |



| Date: | 6/8/2020 | | Document Total: | | |
|----------------|--|--|---|--------------------------|------------------------|
| Prepared By: | Sarah Bauwens | | | \$ | 46,900.02 |
| Contact Phone: | 530-543-1501 ext.106 | | | • | 10,000.02 |
| I HEREBY C | ERTIFY THAT THE INVOICE(S) LISTED BELOW V PERFORMED AND THAT NO PRIOR CLAIN | VERE NECESSARY FOR U | ISE BY THE DISTRICT AND FOR SAID ARTICLES OR | D HAVE BEEN SERVICES: | N DELIVERED OR |
| Authorizing | Signatures: | 0611 | old & | | i 11 zezo |
| Object | Vendor Name | Invoice Date | Invoice Number | | Amount |
| 4606 | Elvera Energy II C | 5/24/2222 | | | |
| 4300 | Flyers Energy LLC Griffin Systems, Inc. | 5/31/2020 | CFS-2293187 | \$ | 203.80 |
| 4500 | Liberty Utilities | 6/2/2020 6/4/2020 | 20200501 | \$ | 125.00 |
| 4140 | Meeks | 5/18/2020 | 5070697 | \$ | 16.22 |
| 0142 | SDRMA | 6/5/2020 | 1616930I 32705 | \$ | 7.72 |
| 0150 | SDRMA | 5/12/2020 | 68677 | \$ | 13,237.56 28,173.87 |
| 4501 | Tahoe Douglas Fire Protection District | 5/28/2020 | VehiclePurchase | \$ | 5,000.00 |
| 4420 | US Bank - Equipment Finance | 5/26/2020 | 415374305 | \$ | 135.85 |
| | | | TOTAL: | \$ | 46,900.02 |
| | | | | | |
| | | | | | |
| | | | | | |
| | | | | | |
| | | | | | |
| | | - OVED | | | |
| | I AP | PROVED | | | |
| | | and the state of t | | | |
| | | | | | |
| | - | | | | |
| | | | | | |
| | | | | | |
| | | | | | |
| | | | | + | |
| | | | | + | |
| | | | | | |
| | | | | | |
| | | | | | |
| | | | | | |
| | | | | | |
| | | | | | |
| | | | | | |
| | | | | | |
| | | | | | |
| | | | | | |
| | | | | | |
| | | | | | |
| | | | | | |
| | | | | | |
| | | | | | |
| | | | | | |
| | | | | | |
| | | | | | |
| | | | | | |



 Date:
 6/15/2020
 Document Total:

 Prepared By:
 Sarah Bauwens
 \$ 3,644.37

 Contact Phone:
 530-543-1501 ext.106
 \$ 3,644.37

| I HEREBY CE | ERTIFY THAT THE INVOICE(S) LISTED BELOW PERFORMED AND THAT NO PRIOR CLA | WERE NECESSARY FOR U | JSE BY THE DISTRICT AN | D HAVE BEE | N DELIVERED OR |
|-------------|--|----------------------|------------------------|------------|----------------|
| ıthorizing | Signatures: | 11 | rold Sim | - | Co/17/2020 |
| Object | Vendor Name | Invoice Date | Invoice Number | | Amount |
| 4602 | Andrea Buxton | 6/5/2020 | 6520ERF_Buxton | \$ | 38.1 |
| 4602 | Andrew Voelkel | 6/5/2020 | 6520ERF_Voelkel | \$ | 70.1 |
| 4501 | Clean Tahoe Program | 6/3/2020 | 18/19-44 | \$ | 640.7 |
| 6043 | DIY Home Center | 6/11/2020 | 2905/21 | \$ | 52,3 |
| 4500 | HI-NRG Screenworks | 6/1/2020 | 2047 | \$ | 1,344.7 |
| 4500 | Melinda Stearns | 6/2/2020 | 6220_Stearns | \$ | 500.0 |
| 4500 | Mind Body Physical Therapy | 6/5/2020 | 6520_PTTrain | \$ | 200.0 |
| 4420 | Sani-Hut Company Inc. | 6/10/2020 | 0189683-IN | \$ | 319.4 |
| 4420 | Sani-Hut Company Inc. | 6/10/2020 | 0189684-IN | \$ | 237.4 |
| 4420 | Sani-Hut Company Inc. | 6/10/2020 | 0189698-IN | \$ | 241.3 |
| | | | TOTAL: | \$ | 3,644.3 |
| | | | TOTAL | 7 | 3,044. |
| | | | | | |
| | | | | | |
| | | | AID. | | |
| | | | | | |
| | APPROVE | JUN | 1 9 2020 | | |
| | | | | | |
| | | | | | |
| | | | | | |
| | | | | | |
| | | | | | |
| | | | | | |
| | | | | | |
| | | | | | |
| | | | | | |
| | | | | | |
| | | | | | |
| | | | | | |
| | | | | | |
| | | | | | |
| | 1 | | | 1 | |

5034.27



| Date: | 6/22/2020 | | Document Total: | | |
|------------------|--|---|-------------------------|-------------------|---------------|
| Prepared By: | Sarah Bauwens | | | \$ | 9,590.07 |
| Contact Phone: | 530-543-1501 ext.106 | | | | |
| I HEREBY CERTIFY | THAT THE INVOICE(S) LISTED BELOW WERE NECES THAT NO PRIOR CLAIM HAS BEEN | SARY FOR USE BY TH PRESENTED FOR SAI | E DISTRICT AND HAVE BEE | EN DELIVERED OR F | PERFORMED AND |
| Authorizing S | | Harole | Sin | 6/25/201 | 20 |
| Object | Vendor Name | Invoice Date | Invoice Number | | nount |
| 4602 | Andrew Voelkel | 6/19/2020 | 61920ERF_Voelkel | \$ | 36.23 |
| 4040 | AT & T | 6/13/2020 | 14893775 | \$ | 21.17 |
| 4140 | DIY Home Center | 5/7/2020 | 2091/21 | \$ | 20.35 |
| 4500 | DIY Home Center | 6/10/2020 | 2892/21 | \$ | 73.88 |
| 4140 | DIY Home Center | 5/18/2020 | 2334/21 | \$ | 20.26 |
| 4140 | DIY Home Center | 5/14/2020 | 2276/21 | \$ | 53.85 |
| 4140 | DIY Home Center | 5/15/2020 | 2286/21 | \$ | 19.37 |
| 4140 | DIY Home Center | 5/7/2020 | 2111/21 | \$ | 35.51 |
| 4140 | DIY Home Center | 5/19/2020 | 2369/21 | \$ | 7.26 |
| 4140 | DIY Home Center | 5/21/2020 | 2431/21 | \$ | 4.63 |
| 4140 | DIY Home Center | 5/11/2020 | 2174/21 | \$ | 122.52 |
| 4140 | DIY Home Center | 5/18/2020 | 2329/21 | \$ | 13.55 |
| 4140 | DIY Home Center | 5/20/2020 | 2397/21 | \$ | 10.62 |
| 6600 | DIY Home Center | 6/15/2020 | 2974/21 | \$ | 25.20 |
| 6600 | DIY Home Center | 6/15/2020 | 2976/21 | \$ | 12.60 |
| 4606 | Flyers Energy LLC | 6/15/2020 | CFS-2308847 | \$ | 843.09 |
| 4500 | KLS Safety Solutions | 6/4/2020 | 060320 | \$ | 1,200.00 |
| 4602 | Lindsay Cline | 6/18/2020 | 61820ERF_Cline | \$ | 400.20 |
| 4500 | Lindsay Cline | 6/18/2020 | 61820ERF_Cline | \$ | 22.18 |
| 0144 | Mckinney& Associates Inc. | 6/22/2020 | 070120 | \$ | 4,709.60 |
| 4140 | Meeks | 5/20/2020 | 1617404 | \$ | 1.52 |
| 4140 | Petty Cash - Margaret Peart | 6/17/2020 | 61720ERF_Smith | \$ | 9.08 |
| 4500 | Petty Cash - Margaret Peart | 3/19/2020 | CKilian_Reimburse | \$ | 37.60 |
| 4501 | SDBX Studio, LLC | 6/6/2020 | 10744 | \$ | |
| 4501 | SDBX Studio, LLC | 6/6/2020 | 10743 | \$ | 589.80 |
| | | 0/0/2020 | 10743 | 3 | 1,300.00 |
| | | | TOTAL: | \$ | 9,590.07 |
| | | | | | |
| | | PAID | | | |
| | | | | | |
| | | JUN 26 2020 | | | |
| | APPROVED | | | | |
| | V A. | | | | |
| | | | | | |
| | | | | | |
| | | | | | |
| | | | | - | |
| | | | | | |
| | | | | | |
| | | | | | |
| | | | | | |
| | | | | | |
| | | | | | |
| | | | | | |
| | | | | | |
| | | | | | |
| | | | | | |
| | | | | | |



| Date: | 6/1/2020 - Partner | T | ransmittal Total: | | | | |
|-----------------|--|-----------------------|------------------------------|----------|-----------|-------|------------|
| Prepared By: | Sarah Bauwens | | | \$ | 43,315.66 | | |
| Contact Phone: | 530-543-1501 ext106 | | | | | | |
| I HEREBY CERTIF | Y THAT THE INVOICE(S) LISTED BELOW WERE NE | CESSARY FOR USE BY TH | IE DISTRICT AND HAVE BEEN DI | ELIVERED | OR PERFOR | MED A | ND THAT NO |
| | | | ID ARTICLES OR SERVICES: | | | | |
| Authorizing S | ignatures: Mu U | V Han | old Sing | | 4 | 41 | 2020 |
| Object | Vendor Name | Invoice Date | Invoice Number | Invoic | e Amount | Am | ount Paid |
| 4501 | North Tahoe Fire Protection District | 4/15/2020 | 12 | \$ | 16,864.17 | \$ | 16,864.17 |
| 4501 | North Lake Tahoe Fire Protection District | 1/9/2020 | 1920-28-SNPLMA16 | \$ | 17,678.82 | | 17,678.82 |
| 4501 | University of California, Davis | 4/20/2020 | 57414042 | \$ | 2,075.92 | | 2,075.92 |
| 4501 | University of California, Davis | 1/24/2020 | 56316536 | \$ | 2,266.86 | | 2,266.86 |
| 4501 | University of Nevada, Reno | 4/15/2020 | CI-01-000014253 | \$ | 4,429.89 | \$ | 4,429.89 |
| | | | | T | OTAL: | \$ | 43,315.66 |
| | | | | | | | |
| | | | FAIL | • | | | |
| | | | JULI 0 4 202 | 0 | | | |
| | | | | | | | |
| | | APPROVED | | | | | |
| | Y | ^ | | | _ | | |
| | | | | | | | |
| | | | | | | | |
| | | | | | | | |
| | | | | | | | |
| | | | | | | | |
| | | | | | | | |
| | | | | | | | |
| | | | | | | | |
| | | | | | | | |
| | | | | | | | |
| | | | | | | | |



Date: 6/5/2020 - Partner Transmittal Total: Prepared By: Sarah Bauwens 15,269.39 Contact Phone: 530-543-1501 ext106 I HEREBY CERTIFY THAT THE INVOICE(S) LISTED BELOW WERE NECESSARY FOR USE BY THE DISTRICT AND HAVE BEEN DELIVERED OR PERFORMED AND THAT NO PRIOR CLAIM HAS BEEN PRESENTED FOR SAID ARTICLES OR SERVICES: **Authorizing Signatures:** 11/202/11 Object Vendor Name **Invoice Date** Invoice Number Invoice Amount **Amount Paid** 4501 Desert Research Institute 11/6/2019 CI-06-2829/02 Revised 3,327.42 \$ 475.38 4501 Desert Research Institute 11/6/2019 CI-06-2829/02 Revised \$ 3,327.42 Ś 475.34 4501 Desert Research Institute 1/24/2020 CI-06-3102/03 \$ 4,424.44 \$ 632.06 4501 Desert Research Institute 1/24/2020 CI-06-3102/03 4,424.44 \$ \$ 632.06 4501 Desert Research Institute 4/22/2020 CI-06-3496/04 \$ 4,136.93 590.99 4501 Geosyntec Consultants 1/22/2020 391406 \$ 3,122.00 446.00 4501 Geosyntec Consultants 446.00 1/22/2020 391406 \$ 3,122.00 4501 Geosyntec Consultants 2/7/2020 \$ 392531 4,377.50 625.35 4501 Geosyntec Consultants 3/18/2020 \$ 396314 4,186.25 598.03 4501 High Sierra Water Laboratory, Inc. 3/3/2020 2022 \$ 1,920.00 274.28 4501 High Sierra Water Laboratory, Inc. 3/3/2020 \$ 2022 1,920.00 \$ 274.28 4501 High Sierra Water Laboratory, Inc 4/2/2020 2028 1,320.00 188.57 4501 Marine Taxonomic Services, Ltd. TRCD-2019-I-NDSL 19 TRPA Match 12/3/2019 \$ 1,291.67 1,291.67 4501 Nevada Tahoe Conservation District 11/30/2019 1459 173.87 24.83 4501 Nevada Tahoe Conservation District 11/30/2019 1459 173.87 24.83 4501 Nevada Tahoe Conservation District 12/31/2019 1470 \$ 578.21 82.60 4501 Nevada Tahoe Conservation District 12/31/2019 1470 \$ 578.21 82.60 4501 Nevada Tahoe Conservation District 1/31/2020 1490 \$ 689.13 \$ 98.44 University of California, Davis 4501 9/27/2019 33C37-02 \$ 3,291.78 \$ 470.25 University of California, Davis 4501 9/27/2019 33C37-02 \$ 3,291.78 \$ 470.25 4501 University of California, Davis 10/25/2019 33C37-03 \$ 2,540.16 \$ 362.88 4501 University of California, Davis 10/25/2019 \$ 33C37-03 2,540.16 \$ 362.88 4501 University of California, Davis 2/24/2020 33C37-04 \$ 2,423.73 \$ 346.24 4501 University of California, Davis 2/24/2020 33C37-04 \$ 2,423.73 | \$ 346.24 4501 University of California, Davis 3/12/2020 33C37-05 REV \$ 19,765.75 \$ 2,823.67 4501 University of California, Davis 3/12/2020 33C37-05 REV 19,765.75 \$ 2,823.67 TOTAL: \$ 15,269.39 APPROVED



| Date: | 6/16/2020 - Partner | | Transmittal Total: | | | | |
|----------------|--|------------------|--------------------------------|----------|-------------|-----------|-------------|
| Prepared By: | Sarah Bauwens | | 1 | \$ | 2,101.38 | | |
| Contact Phone: | 530-543-1501 ext106 | | 1 | - | -, | | |
| I HEREBY CERT | TIFY THAT THE INVOICE(S) LISTED BELOW WERE NEC | SSARY FOR USE B | Y THE DISTRICT AND HAVE BEEN D | ELIVERED | OR PERFORME | D AND THA | T NO |
| | | EN PRESENTED FOR | R SAID ARTICIES OR SERVICES: | | | | |
| Authorizing | Signatures: Mm CA | Hau | old Siz | | <i>ر</i> | 117/2 | <i>6</i> 70 |
| Object | Vendor Name | Invoice Date | Invoice Number | Invo | ice Amount | Amount | Paid |
| 4501 | Desert Research Institute | 4/22/2020 | CI-06-3496/04 | \$ | 4,136.93 | \$ | 590.99 |
| 4501 | Geosyntec Consultants | 2/7/2020 | 392531 | \$ | | \$ | 625.35 |
| 4501 | Geosyntec Consultants | 3/18/2020 | 396314 | \$ | 4,186.25 | \$ | 598.03 |
| 4501 | High Sierra Water Laboratory, Inc | 4/2/2020 | 2028 | \$ | 1,320.00 | \$ | 188.57 |
| 4501 | Nevada Tahoe Conservation District | 1/31/2020 | 1490 | \$ | 689.13 | \$ | 98.44 |
| | | | | - | TOTAL: | \$ 2 | ,101.38 |
| | | | | | | | , |
| | | | | | | | |
| | | - | | | | | |
| | | P | AID | | | | |
| | | | | | | | |
| | | JUA JUA | 1 5 2020 | | | | |
| | /APPROV | LD | | | | | |
| | - Andrews | (A PARTICIPATE) | | | | | |
| | - Committee and a second | | | | | | |
| | | 1 | | - | | | |
| | | | | | | | |
| | | | | | | | |
| | | | | _ | | | |
| | | | | _ | | | |
| | | | | | | | |
| | | | | | | | |
| | | | | | | | |
| | | | | | | | |
| | | | | _ | | | |
| | | | | | | | |



| D 4 | | | | | | | |
|----------------|--|-----------------------|-------------------------------|---------|-------------|----|-------------|
| Date: | 6/23/2020 - Partner | | Transmittal Total: | | | | |
| Prepared By: | Sarah Bauwens | | | \$ | 112,089.04 | | |
| Contact Phone: | | | | | | | |
| I HEREBY CER | TIFY THAT THE INVOICE(S) LISTED BELOW WERE | NECESSARY FOR USE BY | THE DISTRICT AND HAVE BEEN DI | ELIVERE | OR PERFORM | ED | AND THAT NO |
| | PRIOR CLAIM HA | AS BEEN PRESENTED FOR | SAID ARTICLES OR SERVICES: | | | | |
| Authorizing | Signatures: (1) | - How | When | | Colza | 5 | 2020 |
| Object | Vendor Name | Invoice Date | Invoice Number | Inve | oice Amount | | Amount Paid |
| 4501 | Ascent Environmental, Inc. | 4/24/2020 | 19010052.01-9 | \$ | 13,726.25 | \$ | 13,726.25 |
| 4501 | Ascent Environmental, Inc. | 3/30/2020 | 19010052.01-8 | \$ | 25,911.70 | _ | 25,911.70 |
| 4501 | Ascent Environmental, Inc. | 2/26/2020 | 19010052.01-7 | \$ | 14,467.40 | | 14,467.40 |
| 4501 | Forest Service | 3/31/2020 | 3003423529 | \$ | 877.48 | \$ | 877.48 |
| 4501 | Forest Service | 3/31/2020 | 3003423528 | \$ | 2,735.32 | _ | 2,735.32 |
| 4501 | Hauge Brueck Associates, LLC | 4/6/2020 | 18004-16 | \$ | 9,081.50 | - | 9,081.50 |
| 4501 | Hauge Brueck Associates, LLC | 3/9/2020 | 18004-15 | \$ | 8,751.00 | _ | 8,751.00 |
| 4501 | Hauge Brueck Associates, LLC | 2/6/2020 | 18004-14 | \$ | 6,437.00 | - | 6,437.00 |
| 4501 | High Sierra Water Lab, Inc. | 4/2/2020 | 2029 | \$ | 360.00 | _ | 360.00 |
| 4501 | Marine Taxonomic Services | 4/4/2020 | TRCD-2020-B-CTC AIS EM 17 | \$ | 6,075.00 | \$ | 6,075.00 |
| 4501 | University of Nevada, Reno | 4/27/2020 | CI-01-00014643 | \$ | 23,666.39 | \$ | 23,666.39 |
| | | 1,27,2020 | CI 01 00011013 | 7 | 23,000.33 | 7 | 23,000.33 |
| | | | | | TOTAL: | \$ | 112,089.04 |
| | | | | | TOTAL. | 7 | 112,005.04 |
| | | | | _ | | - | |
| | | | | | | | |
| | | | AID | | | | |
| | APPRO | NEDI | | | | | |
| | 1 APPR | 11 | N 7 2020 | | | | |
| | TAN TAN | 34 | H [62020 | | | | |
| | - Marian Control of the Control of t | | | | | | |
| | | | | | | | |
| | | | | | | | |
| | | | | | | | |
| | | | | | | | |
| | | | | | | | |
| | | | | | | | |
| | | | | | | | |
| | | | | | | | |
| | | | | | | | |
| | | | | | | | |
| | | | | 1 | | | |
| | | | | | | | |
| | | | | | | | |
| 2- | | | | | | | |
| | | | | | | | |
| | | | | 1 | | | |
| | | | | 1 | | _ | |
| | | | | | | | |



6/16/2020 - Credit Card Date: Document Total: Prepared By: Sarah Bauwens 8,725.44 \$ **Contact Phone:** 530-543-1501 ext.106

I HEREBY CERTIFY THAT THE INVOICE(S) LISTED BELOW WERE NECESSARY FOR USE BY THE DISTRICT AND HAVE BEEN DELIVERED OR PERFORMED AND THAT NO PRIOR CLAIM HAS BEEN PRESENTED FOR SAID ARTICLES OR SERVICES:

| Aι | itho | orizin | a Sic | natu | res: |
|----|------|--------|-------|------|------|
| | | | | | |

| Authorizing S | Signatures: Mu (4 | Husto . | 0 | 25/2020 |
|---------------|-------------------------------------|--------------------------|------------------|------------|
| Object | Vendor Name | Invoice Number | Account Number | Amount |
| 4262 | Adobe Creative Cloud | 1185246115 | 4246044555707840 | \$ 29.99 |
| 4262 | Adobe Creative Cloud | 42420-52320 | 4246044555707840 | \$ 34.99 |
| 4500 | Amazon | 112-1186058 | 4246044555707840 | \$ 243.12 |
| 4500 | Amazon | 112-118605R | 4246044555707840 | \$ (243.12 |
| 4500 | Amazon | 112-8013380 | 4246044555707840 | \$ 195.85 |
| 4500 | Amazon | 114-3188853 | 4246044555707840 | \$ 124.64 |
| 4500 | Amazon | 114-7815899 | 4246044555707840 | \$ 64.90 |
| 4500 | Amazon | 114-2044182 | 4246044555707840 | \$ 17.31 |
| 4500 | Amazon | 112-0080552 | 4246044555707840 | \$ 30.02 |
| 4500 | Amazon | 112-3473587 | 4246044555707840 | \$ 18.72 |
| 4500 | Amazon PAID | 112-8121389 | 4246044555707840 | \$ 16.80 |
| 4500 | Amazon | 113-3109456 | 4246044555707840 | \$ 21.42 |
| 6043 | Amazon JUN 252020 | 111-7027476 | 4246044555707840 | \$ 67.85 |
| 6043 | Amazon | 111-1025319 | 4246044555707840 | \$ 102.30 |
| 4500 | Amazon | 112-1722574 | 4246044555707840 | \$ 45.18 |
| 4500 | Amazon | 111-3558966 | 4246044555707840 | \$ 490.71 |
| 4500 | Amazon | 111-5887999 | 4246044555707840 | \$ 273.15 |
| 4500 | Amazon | 114-0515627 | 4246044555707840 | \$ 16.23 |
| 4606 | AmeriGas | 3106590500 | 4246044555707840 | \$ 162.49 |
| 4040 | Broadvoice | 512956 | 4246044555707840 | \$ 442.52 |
| 4260 | Charter | 04491870408 | 4246044555707840 | \$ 109.99 |
| 4260 | Charter | 04491870508 | 4246044555707840 | \$ 109.99 |
| 4500 | Discount Ramps | WEBN002588960 | 4246044555707840 | \$ 715.61 |
| 4261 | Discount Ramps Fed Ex Fed Ex Google | 7-000-44247 | 4246044555707840 | \$ 25.22 |
| 4261 | Fed Ex | 6-995-21105 | 4246044555707840 | \$ 4.72 |
| 4262 | Google | SOP.3351 | 4246044555707840 | \$ 29.99 |
| 4500 | Grainger | 9504912370 | 4246044555707840 | \$ 43.64 |
| 4140 | Home Depot | W858304873 | 4246044555707840 | \$ 17.77 |
| 4140 | Langenfeld True Value | B421901 | 4246044555707840 | \$ 47.74 |
| 4140 | Langenfeld True Value | A354424 | 4246044555707840 | \$ 3.95 |
| 4140 | Langenfeld True Value | A353822 | 4246044555707840 | \$ 62.39 |
| 4140 | Langenfeld True Value | B421039 | 4246044555707840 | \$ 3.21 |
| 4140 | Langenfeld True Value | A353824 | 4246044555707840 | \$ (12.69 |
| 4500 | Langenfeld True Value | A347254 | 4246044555707840 | \$ 2.04 |
| 4140 | Langenfeld True Value | B423651 | 4246044555707840 | \$ 26.82 |
| 4140 | Langenfeld True Value | B427730 | 4246044555707840 | \$ 20.02 |
| 6600 | Langenfeld True Value | A357262 | 4246044555707840 | \$ 40.92 |
| 4140 | McMaster-Carr | 0505CHRIS | 4246044555707840 | \$ 49.05 |
| 4140 | Meeks | 1613554 | 4246044555707840 | \$ 23.28 |
| 4140 | Meeks | 1613728 | 4246044555707840 | \$ 1.92 |
| 4140 | Meeks | 1613732 | 4246044555707840 | \$ 1.12 |
| 4140 | Meeks | 1613764 | 4246044555707840 | \$ 24.66 |
| 4140 | Meeks | 1614042 | 4246044555707840 | \$ 1.21 |
| 4140 | Meeks | 2487724 | 4246044555707840 | \$ 34.82 |
| 4500 | MSC | 123134942 | 4246044555707840 | \$ 105.36 |
| 4260 | Nametags.com | 196655 | 4246044555707840 | \$ 140.82 |
| 4040 | Phone.com | 11124971 | 4246044555707840 | \$ 6.77 |
| 4040 | Phone.com | 10550280 | 4246044555707840 | \$ 14.23 |
| 4260 | Pitney Bowes | 3103943200 | 4246044555707840 | \$ 87.48 |
| 4500 | Process Hose | S103943200 S103100838 | 4246044555707840 | \$ 321.70 |

| 4140 | Pool Supply Unlimited | 03570823 | 4246044555707840 | \$ 105.24 |
|------|-----------------------|--------------|------------------|----------------|
| 4500 | Pool Zoom | 1099367084 | 4246044555707840 | \$ 568.31 |
| 4501 | SDBX Studio, LLC | 10674 | 4246044555707840 | \$ 2,125.00 |
| 4501 | SDBX Studio, LLC | 10537 | 4246044555707840 | \$ 1,200.00 |
| 4501 | SDBX Studio, LLC | 10603 | 4246044555707840 | \$ 100.00 |
| 4500 | Sherwin Williams | 4232-4388-0 | 4246044555707840 | \$ 43.63 |
| 4040 | Verizon | 9853214972 | 4246044555707840 | \$ 320.62 |
| 4260 | Zoom | INV17280576 | 4246044555707840 | \$ 14.99 |
| 4500 | Zoro | WB5545991364 | 4246044555707840 | \$ 28.83 |
| | | | TOTAL: | \$ 8,725.44 |

Tahoe Resource Conservation District Reconciliation Summary 0103 · JPMorgan Chase, Period Ending 04/30/2020

| | Apr 30, 20 | |
|--|---------------------------|--------------------------|
| Beginning Balance Cleared Transactions | | 1,263,627.85 |
| Checks and Payments - 47 items Deposits and Credits - 7 items | -248,394.04 411,153.22 | |
| Total Cleared Transactions | 162,759.18 | TULO |
| Cleared Balance | | 1,426,387.03 |
| Uncleared Transactions Checks and Payments - 26 items Deposits and Credits - 1 item | -204,079.85 39,153.45 | 1,426,387.03 NC/1/120 |
| Total Uncleared Transactions | -164,926.40 | |
| Register Balance as of 04/30/2020 | · | 1,261,460.63 |
| New Transactions Checks and Payments - 100 items Deposits and Credits - 18 items | -404,849.76 263,873.40 | |
| Total New Transactions | -140,976.36 | |
| Ending Balance | | 1,120,484.27 |

Tahoe Resource Conservation District Reconciliation Detail

| Туре | Date | Num | Name | Clr | Amount | Balance |
|------------------------------------|--------------------------|---------------|-------------------------|--------|-------------|--------------|
| Beginning Balance Cleared Trans | | | | - | | 1,263,627.85 |
| | nd Payments - 47 | items | | | | |
| Bill Pmt -Check | 03/24/2020 | 102 | Mckinney & Associa | X | -4,709.60 | -4,709.60 |
| Bill Pmt -Check | 03/24/2020 | 105 | Special District Risk | x | -994.36 | -5,703.96 |
| Bill Pmt -Check | 03/24/2020 | 96 | Clean Tahoe Program | X | -535.57 | -6,239.53 |
| Bill Pmt -Check | 03/24/2020 | 99 | GriffinSystems, Inc. | x | -125.00 | -6,364.53 |
| Bill Pmt -Check | 03/24/2020 | 95 | Arthur Morton | X | -50.00 | -6,414.53 |
| Bill Pmt -Check | 03/24/2020 | 103 | Petty Cash - Margar | x | -45.22 | -6,459.75 |
| Bill Pmt -Check | 03/24/2020 | 101 | Liberty Utilities | x | -16.10 | -6,475.85 |
| General Journal | 03/27/2020 | 1927 | | X | -40,232.07 | -46,707.92 |
| Bill Pmt -Check | 03/27/2020 | 107 | University of Californ | X | -7,702.25 | -54,410.17 |
| Bill Pmt -Check | 03/27/2020 | 106 | Marine Taxonomic S | X | -117.71 | -54,527.88 |
| Check | 03/30/2020 | Onlin3 | Nationwide | X | -1,434.85 | -55,962.73 |
| Bill Pmt -Check | 03/31/2020 | 108 | Marine Taxonomic S | X | -20,650.00 | -76,612.73 |
| Bill Pmt -Check | 03/31/2020 | 111 | Larry Bain, CPA | x | -16,900.00 | -93,512.73 |
| Bill Pmt -Check | 03/31/2020 | 112 | Platinum Advisors, L | X | -500.00 | -94,012.73 |
| Bill Pmt -Check | 03/31/2020 | 113 | Andrea Buxton | X | -200.56 | -94,213.29 |
| Bill Pmt -Check | 03/31/2020 | 110 | Best Best & Krieger | x | -100.00 | -94,313,29 |
| Bill Pmt -Check | 04/07/2020 | 116 | Premier Water Clea | x | -22,328.25 | -116,641.54 |
| Bill Pmt -Check | 04/07/2020 | 118 | Flyers Energy LLC | x | -32.44 | -116,673.98 |
| Check | 04/08/2020 | Online | CalPERS | x | -6,417.00 | -123,090.98 |
| General Journal | 04/10/2020 | 1933 | Call ENS | x | -27,349.60 | -150,440.58 |
| General Journal | 04/10/2020 | 1933 | | x | -12,228.73 | • |
| General Journal | 04/10/2020 | 1933 | | x | | -162,669.31 |
| General Journal | 04/10/2020 | 1933 | | x | -180.71 | -162,850.02 |
| Check | 04/13/2020 | 119 | US Bank | X | -100.00 | -162,950.02 |
| Bill Pmt -Check | | 125 | University of Californ | | -13,809.41 | -176,759.43 |
| Bill Pmt -Check | 04/14/2020 04/14/2020 | 123 | , | X | -3,704.83 | -180,464.26 |
| Bill Pmt -Check | 04/14/2020 | 123 | Special District Risk | X | -1,044.20 | -181,508.46 |
| Bill Pmt -Check | | 126 | Eide Bailly | | -229.20 | -181,737.66 |
| Bill Pmt -Check | 04/15/2020 | 126 | County of El Dorado | X | -2,456.75 | -184,194.41 |
| Check | 04/15/2020 04/16/2020 | Online | County of Placer | X X | -50.00 | -184,244.41 |
| Check | | | Paychex | | -12.00 | -184,256.41 |
| Check | 04/20/2020 | Online | CalPERS | X | -5,946.34 | -190,202.75 |
| Bill Pmt -Check | 04/20/2020 04/21/2020 | Onlin3 144 | Nationwide | X | -1,450.44 | -191,653.19 |
| Bill Pmt -Check | 04/21/2020 | 137 | University of Californ. | x | -13,520.66 | -205,173.85 |
| Bill Pmt -Check | | 134 | CA Department of P | | -7,944.35 | -213,118.20 |
| Bill Pmt -Check | 04/21/2020 04/21/2020 | 139 | Sani-Hut Company I | X | -789.06 | -213,907.26 |
| Bill Pmt -Check | 04/21/2020 | | Geosyntec Consulta | X | -446.00 | -214,353.26 |
| Bill Pmt -Check | 04/21/2020 | 135 130 | US Bank Equipment | X | -216.58 | -214,569.84 |
| Bill Pmt -Check | | | Eide Bailly | X | -177.55 | -214,747.39 |
| | 04/21/2020 | 131 | Flyers Energy LLC | X | -136.92 | -214,884.31 |
| Bill Pmt -Check | 04/21/2020 | 128 | Andrea Buxton | X | -45.88 | -214,930.19 |
| Bill Pmt -Check | 04/21/2020 | 129 | DIY Home Center | X | -33.42 | -214,963.61 |
| Bill Pmt -Check | 04/21/2020 | 132 | Liberty Utilities | X | -32.32 | -214,995.93 |
| Check | 04/22/2020 | Onlin4 | Nationwide | X | -1,450.44 | -216,446.37 |
| General Journal | 04/24/2020 | 1935 | 0 10550 | X | -25,834.88 | -242,281.25 |
| Check | 04/24/2020 | Online | CalPERS | X | -5,994.29 | -248,275.54 |
| General Journal | 04/24/2020 | 1935 | | X | -100.00 | -248,375.54 |
| Check | 04/30/2020 | | | X | -18.50 | -248,394.04 |
| | ks and Payments | | | | -248,394.04 | -248,394.04 |
| | and Credits - 7 ite | ems | | | | |
| Deposit | 04/16/2020 | | | X | 14,839.01 | 14,839.01 |
| Deposit | 04/20/2020 | | | Χ | 83,629.02 | 98,468.03 |
| Deposit | 04/29/2020 | | | X | 12,209.10 | 110,677.13 |
| Deposit | 04/29/2020 | | | X | 63,206.31 | 173,883.44 |
| Transfer | 04/30/2020 | | | X | 100,829.00 | 274,712,44 |
| Deposit | 05/27/2020 | | | X | 135,149.11 | 409,861.55 |
| Deposit | 06/12/2020 | | | X | 1,291.67 | 411,153.22 |
| | eite and Crodite | | | | 411,153.22 | 411,153.22 |
| Total Depos | sits and Oredits | | | - | 111,100.22 | 111,100.22 |
| Total Depo: | | | | | 162,759.18 | 162,759.18 |

Tahoe Resource Conservation District Reconciliation Detail

| Туре | Date | Num | Name | Clr | Amount | Balance |
|------------------------------------|--------------------------|-------------|---|-----|--------------------------|----------------------------|
| Checks and | Payments - 26 | items | | | | |
| Check | 03/12/2020 | Online | CalPERS | | -5,884.58 | -5,884.58 |
| Bill Pmt -Check | 04/07/2020 | 115 | Special District Risk | | -14,048.46 | -19,933.04 |
| Bill Pmt -Check | 04/07/2020 | 114 | Marine Taxonomic S | | -353.12 -125.00 | -20,286.16 -20,411.16 |
| Bill Pmt -Check Bill Pmt -Check | 04/07/2020 04/14/2020 | 117 121 | GriffinSystems, Inc. Clean Tahoe Program | | -363.42 | -20,774.58 |
| Bill Pmt -Check | 04/21/2020 | 136 | Balance Hydrologics | | -14,612.67 | -35,387.25 |
| Bill Pmt -Check | 04/21/2020 | 145 | Zephyr Collaboratio | | -9,413.80 | -44,801.05 |
| Bill Pmt -Check | 04/21/2020 | 133 | Mckinney & Associa | | -4,709.60 | -49,510.65 |
| Bill Pmt -Check | 04/21/2020 | 141 | Marine Taxonomic S | | -3,875.00 | -53,385.65 |
| Bill Pmt -Check | 04/21/2020 | 138 | Desert Research Ins | | -1,107.40 | -54,493.05 |
| Bill Pmt -Check | 04/21/2020 | 143 | Tahoe City Public Ut | | -467.25 | -54,960.30 |
| Bill Pmt -Check | 04/21/2020 | 140 | High Sierra Water L | | -274.28 | -55,234.58 |
| Bill Pmt -Check | 04/21/2020 | 142 1935 | Nevada Tahoe Cons | | -107.43 -10,915.14 | -55,342.01 -66,257.15 |
| General Journal Check | 04/24/2020 04/24/2020 | Online | CalPERS | | -5,701.30 | -71,958.45 |
| Check | 04/24/2020 | Online | Nationwide | | -1,450.44 | -73,408.89 |
| General Journal | 04/24/2020 | 1935 | Tida Silvido | | -168.66 | -73,577.55 |
| Bill Pmt -Check | 04/28/2020 | 152 | South Tahoe Public | | -86,234.47 | -159,812.02 |
| Bill Pmt -Check | 04/28/2020 | 153 | Truckee River Water | | -22,353.08 | -182,165.10 |
| Bill Pmt -Check | 04/28/2020 | 149 | Alpine Watershed G | | -10,643.11 | -192,808.21 |
| Bill Pmt -Check | 04/28/2020 | 150 | American Rivers Inc. | | -5,079.20 | -197,887.41 |
| Bill Pmt -Check | 04/28/2020 | 151 | Marine Taxonomic S | | -3,709.99 | -201,597.40 |
| Bill Pmt -Check | 04/28/2020 04/28/2020 | 147 148 | Cody's Tree Service Platinum Advisors, L | | -1,800.00 -500.00 | -203,397.40 -203,897.40 |
| Bill Pmt -Check Check | 04/28/2020 | 155 | Nevada Tahoe Cons | | -154.83 | -204,052.23 |
| Bill Pmt -Check | 04/28/2020 | 146 | Arthur Morton | | -27.62 | -204,079.85 |
| | s and Payments | , | | | -204,079.85 | -204,079.85 |
| | d Credits - 1 ite | ·m | | | 20 1,07 0.00 | 20 1/01 0100 |
| Deposits an | 04/23/2020 | :111 | | | 39,153.45 | 39,153.45 |
| Total Deposi | ts and Credits | | | | 39,153.45 | 39,153.45 |
| Total Uncleared | Transactions | | | | -164,926.40 | -164,926.40 |
| Register Balance as o | of 04/30/2020 | | | | -2,167.22 | 1,261,460.63 |
| New Transaction | | | | | | |
| | Payments - 100 | | | | | 0.000.00 |
| Bill Pmt -Check | 05/05/2020 | 160 | University of Californ | | -8,006.08 | -8,006.08 |
| Check | 05/05/2020 | 162 | US Bank | | -3,400.47 -2,214.80 | -11,406.55 -13,621.35 |
| Bill Pmt -Check Bill Pmt -Check | 05/05/2020 05/05/2020 | 156 157 | Desert Research Ins Geosyntec Consulta | | -892.00 | -14,513.35 |
| Bill Pmt -Check | 05/05/2020 | 158 | High Sierra Water L | | -548.56 | -15,061.91 |
| Bill Pmt -Check | 05/05/2020 | 159 | Nevada Tahoe Cons | | -214.86 | -15,276.77 |
| General Journal | 05/08/2020 | 1936 | | | -29,341.96 | -44,618.73 |
| General Journal | 05/08/2020 | 1936 | | | -9,922.68 | -54,541.41 |
| General Journal | 05/08/2020 | 1936 | | | -192.78 | -54,734.19 |
| General Journal | 05/08/2020 | 1936 | ACCENIT Environme | | -100.00 | -54,834.19 -89,973.43 |
| Bill Pmt -Check Bill Pmt -Check | 05/12/2020 05/12/2020 | 163 176 | ASCENT Environme Special District Risk | | -35,139.24 -14,231.92 | -104,205.35 |
| Bill Pmt -Check | 05/12/2020 | 169 | University of Californ | | -8,006.22 | -112,211.57 |
| Bill Pmt -Check | 05/12/2020 | 164 | Desert Research Ins | | -2,214.82 | -114,426.39 |
| Bill Pmt -Check | 05/12/2020 | 170 | Best Best & Krieger | | -1,550.00 | -115,976.39 |
| Bill Pmt -Check | 05/12/2020 | 165 | Geosyntec Consulta | | -892.00 | -116,868.39 |
| Bill Pmt -Check | 05/12/2020 | 175 | Premier Water Clea | | -844.06 | -117,712.45 |
| Bill Pmt -Check | 05/12/2020 | 166 | High Sierra Water L | | -548.60 | -118,261.05 |
| Bill Pmt -Check | 05/12/2020 | 167 | Marine Taxonomic S | | -470.83 | -118,731.88 |
| Bill Pmt -Check | 05/12/2020 | 173 | Flyers Energy LLC Nevada Tahoe Cons | | -281.55 -214.93 | -119,013.43 -119,228.36 |
| Bill Pmt -Check Bill Pmt -Check | 05/12/2020 05/12/2020 | 168 171 | Christopher Kilian | | -214.93 | -119,411.57 |
| Bill Pmt -Check | 05/12/2020 | 177 | US Bank Equipment | | -126.54 | -119,538.11 |
| Bill Pmt -Check | 05/12/2020 | 172 | DIY Home Center | | -57.12 | -119,595.23 |
| Bill Pmt -Check | 05/12/2020 | 174 | Liberty Utilities | | -0.12 | -119,595.35 |
| Check | 05/18/2020 | Online | CalPERS | | -5,959.90 | -125,555.25 |
| Check | 05/18/2020 | Onlin5 | Nationwide | | -1,450.44 | -127,005.69 |
| Bill Pmt -Check | 05/18/2020 | 178 | Haley Lazar | | -598.64 | -127,604.33 |

Tahoe Resource Conservation District Reconciliation Detail

| Туре | Date | Num | Name | Clr | Amount | Balance |
|------------------------------------|--------------------------|------------|--|-----|--------------------------|----------------------------|
| Bill Pmt -Check | 05/19/2020 | 182 | Dynagraphics | | -3,247.59 | -130,851.92 |
| Bill Pmt -Check | 05/19/2020 | 181 | Clean Tahoe Program | | -286.90 | -131,138.82 |
| Bill Pmt -Check | 05/19/2020 | 183 | Sani-Hut Company I | | -212.41 | -131,351.23 |
| Bill Pmt -Check | 05/19/2020 | 180 | AT & T | | -131.10 | -131,482.33 |
| Bill Pmt -Check | 05/19/2020 | 179 | Andrea Buxton | | -61.94 | -131,544.27 |
| Bill Pmt -Check | 05/26/2020 | 196 | Environmental Incen | | -6,590.67 | -138,134.94 |
| Bill Pmt -Check | 05/26/2020 | 192 | Mckinney & Associa | | -4,709.60 | -142,844.54 |
| Bill Pmt -Check | 05/26/2020 | 189 | Eide Bailly | | -2,108.60 | -144,953.14 |
| Bill Pmt -Check | 05/26/2020 | 195 | AT & T | | -245.23 | -145,198.37 |
| Bill Pmt -Check Bill Pmt -Check | 05/26/2020 05/26/2020 | 187 190 | Christopher Kilian Flyers Energy LLC | | -203.42 -183.54 | -145,401.79 -145,585.33 |
| Bill Pmt -Check | 05/26/2020 | 194 | Xerox Corporation | | -141.38 | -145,726.71 |
| Bill Pmt -Check | 05/26/2020 | 188 | DIY Home Center | | -99.34 | -145,826.05 |
| Bill Pmt -Check | 05/26/2020 | 185 | Andrew Voelkel | | -70.18 | -145,896.23 |
| Bill Pmt -Check | 05/26/2020 | 193 | Langenfeld True Val | | -46.84 | -145,943.07 |
| Bill Pmt -Check | 05/26/2020 | 186 | AT & T | | -42.34 | -145,985.41 |
| Bill Pmt -Check | 05/26/2020 | 191 | Lakeside Napa Auto | | -18.85 | -146,004.26 |
| Bill Pmt -Check | 05/26/2020 | | DIY Home Center | | -0.70 | -146,004.96 |
| Check | 06/01/2020 | Online | CalPERS | | -6,066.33 | -152,071.29 |
| Check | 06/01/2020 | Onlin5 | Nationwide | | -1,450.44 | -153,521.73 |
| Bill Pmt -Check | 06/02/2020 | 200 | North Lake Tahoe Fi | | -17,678.82 | -171,200.55 |
| Bill Pmt -Check Bill Pmt -Check | 06/02/2020 | 201 203 | North Tahoe Fire Di | | -16,864.17 | -188,064.72 102,404,61 |
| Bill Pmt -Check | 06/02/2020 06/02/2020 | 203 | UNR Board of Rege University of Californ | | -4,429.89 -4,342.78 | -192,494.61 -196,837.39 |
| Bill Pmt -Check | 06/02/2020 | 197 | Best Best & Krieger | | -4,542.76 | -197,656.39 |
| Bill Pmt -Check | 06/02/2020 | 198 | Platinum Advisors, L | | -500.00 | -198,156.39 |
| Bill Pmt -Check | 06/02/2020 | 199 | Sani-Hut Company I | | -487,08 | -198,643,47 |
| Bill Pmt -Check | 06/09/2020 | 212 | Special District Risk | | -28,173.87 | -226,817.34 |
| Bill Pmt -Check | 06/09/2020 | 209 | Special District Risk | | -13,237.56 | -240,054.90 |
| Bill Pmt -Check | 06/09/2020 | 218 | University of Californ | | -8,006.08 | -248,060.98 |
| Bill Pmt -Check | 06/09/2020 | 210 | Tahoe Douglas Fire | | -5,000.00 | -253,060.98 |
| Bill Pmt -Check | 06/09/2020 | 213 | Desert Research Ins | | -2,805.83 | -255,866.81 |
| Bill Pmt -Check | 06/09/2020 | 214 | Geosyntec Consulta | | -2,115.38 | -257,982.19 |
| Bill Pmt -Check | 06/09/2020 | 216 | Marine Taxonomic S | | -1,291.67 | -259,273.86 |
| Bill Pmt -Check Bill Pmt -Check | 06/09/2020 06/09/2020 | 215 217 | High Sierra Water L Nevada Tahoe Cons | | -737.13 -313.30 | -260,010.99 -260,324.29 |
| Bill Pmt -Check | 06/09/2020 | 205 | Flyers Energy LLC | | -203.80 | -260,528.09 |
| Bill Pmt -Check | 06/09/2020 | 211 | US Bank Equipment | | -135.85 | -260,663.94 |
| Bill Pmt -Check | 06/09/2020 | 206 | GriffinSystems, Inc. | | -125.00 | -260,788.94 |
| Bill Pmt -Check | 06/09/2020 | 227 | Andrew Voelkel | | -70.15 | -260,859.09 |
| Bill Pmt -Check | 06/09/2020 | 207 | Liberty Utilities | | -16.22 | -260,875.31 |
| Bill Pmt -Check | 06/09/2020 | 208 | Meeks Lumber & Ha | | -7.72 | -260,883.03 |
| Check | 06/15/2020 | Online | CalPERS | | -6,436.14 | -267,319.17 |
| Check | 06/15/2020 | Onlin6 | Nationwide | | -1,450.44 | -268,769.61 |
| Bill Pmt -Check | 06/16/2020 | 242 | SDBX Studio, LLC | | -1,889.80 | -270,659.41 |
| Bill Pmt -Check Bill Pmt -Check | 06/16/2020 | 222 229 | HI-NRG Screenworks Geosyntec Consulta | | -1,344.72 | -272,004.13 |
| Bill Pmt -Check | 06/16/2020 06/16/2020 | 225 | Sani-Hut Company I | | -1,223.38 -798.24 | -273,227.51 -274,025.75 |
| Bill Pmt -Check | 06/16/2020 | 220 | Clean Tahoe Program | | -640.75 | -274,666.50 |
| Bill Pmt -Check | 06/16/2020 | 228 | Desert Research Ins | | -590.99 | -275,257.49 |
| Bill Pmt -Check | 06/16/2020 | 223 | Melinda Stearns | | -500.00 | -275,757.49 |
| Bill Pmt -Check | 06/16/2020 | 224 | Mind Body Physical | | -200.00 | -275,957.49 |
| Bill Pmt -Check | 06/16/2020 | 230 | High Sierra Water L | | -188.57 | -276,146.06 |
| Bill Pmt -Check | 06/16/2020 | 231 | Nevada Tahoe Cons | | -98.44 | -276,244.50 |
| Bill Pmt -Check | 06/16/2020 | 221 | DIY Home Center | | -52.33 | -276,296.83 |
| Bill Pmt -Check | 06/16/2020 | 219 | Andrea Buxton | | -38,18 | -276,335.01 |
| Bill Pmt -Check | 06/23/2020 | 244 | ASCENT Environme | | -54,105.35 | -330,440.36 |
| Bill Pmt -Check | 06/23/2020 | 245 | Hauge Brueck Asso | | -24,269.50 -23,666.39 | -354,709.86 |
| Bill Pmt -Check Check | 06/23/2020 06/23/2020 | 248 243 | UNR Board of Rege US Bank | | -23,666.39 -8,725.44 | -378,376.25 -387,101,60 |
| Bill Pmt -Check | 06/23/2020 | 243 247 | Marine Taxonomic S | | -6,075.00 | -387,101.69 -393,176.69 |
| Bill Pmt -Check | 06/23/2020 | 239 | Mckinney & Associa | | -4,709.60 | -397,886.29 |
| Bill Pmt -Check | 06/23/2020 | 249 | USDA Forest Service | | -3,612.80 | -401,499.09 |
| Bill Pmt -Check | 06/23/2020 | 237 | KLS Safety Solutions | | -1,200.00 | -402,699.09 |
| Bill Pmt -Check | 06/23/2020 | 236 | Flyers Energy LLC | | -843.09 | -403,542.18 |
| Bill Pmt -Check | 06/23/2020 | 238 | Lindsay Cline | | -422.38 | -403,964.56 |
| Bill Pmt -Check | 06/23/2020 | 235 | DIY Home Center | | -419.60 | -404,384.16 |
| Bill Pmt -Check | 06/23/2020 | 246 | High Sierra Water L | | -360.00 | -404,744,16 |
| | | | | | | |

Tahoe Resource Conservation District Reconciliation Detail

| Туре | Date | Num | Name | Clr | Amount | Balance |
|-----------------|---------------------|-----|----------------------|-----|-------------|--------------|
| Bill Pmt -Check | 06/23/2020 | 241 | Petty Cash - Margar | | -46.68 | -404,790.84 |
| Bill Pmt -Check | 06/23/2020 | 233 | Andrew Voelkel | | -36.23 | -404,827.07 |
| Bill Pmt -Check | 06/23/2020 | 234 | AT & T | | -21.17 | -404,848.24 |
| Bill Pmt -Check | 06/23/2020 | 240 | Meeks Lumber & Ha.,, | | -1.52 | -404,849.76 |
| Total Che | cks and Payments | | | | -404,849.76 | -404,849.76 |
| Deposits | and Credits - 18 it | ems | | | | |
| Deposit | 05/04/2020 | | | | 918.76 | 918.76 |
| Deposit | 05/05/2020 | | | | 2,429.24 | 3,348.00 |
| Deposit | 05/08/2020 | | | | 7,810.20 | 11,158.20 |
| Deposit | 05/08/2020 | | | | 35,731.79 | 46,889.99 |
| Deposit | 05/11/2020 | | | | 23,450.07 | 70,340.06 |
| Deposit | 05/18/2020 | | | | 49.50 | 70,389.56 |
| Deposit | 05/20/2020 | | | | 37,997.53 | 108,387.09 |
| Bill Pmt -Check | 05/26/2020 | | DIY Home Center | | 0.00 | 108,387.09 |
| Bill Pmt -Check | 05/26/2020 | | DIY Home Center | | 0.00 | 108,387.09 |
| Bill Pmt -Check | 05/26/2020 | | DIY Home Center | | 0.00 | 108,387.09 |
| Bill Pmt -Check | 05/27/2020 | | Truckee Tahoe Prop | | 0.00 | 108,387.09 |
| Bill Pmt -Check | 05/27/2020 | | Truckee Tahoe Prop | | 0.00 | 108,387.09 |
| Bill Pmt -Check | 05/27/2020 | | Truckee Tahoe Prop | | 0.00 | 108,387.09 |
| Deposit | 05/29/2020 | | | | 111,051.34 | 219,438.43 |
| Deposit | 06/05/2020 | | | | 7,187.67 | 226,626.10 |
| Deposit | 06/05/2020 | | | | 12,573.88 | 239,199.98 |
| Deposit | 06/12/2020 | | | | 18,068.19 | 257,268.17 |
| Deposit | 06/19/2020 | | | | 6,605.23 | 263,873.40 |
| Total Dep | osits and Credits | | | | 263,873.40 | 263,873.40 |
| Total New Tr | ansactions | | | | -140,976.36 | -140,976.36 |
| Ending Balance | | | | 22 | -143,143.58 | 1,120,484.27 |



JPMorgan Chase Bank, N.A. P O Box 182051 Columbus, OH 43218 - 2051

RECEIVED MAY 1 3 2020

April 01, 2020 through April 30, 2020
Account Number: **000000576779927**

CUSTOMER SERVICE INFORMATION

 Web site:
 www.Chase.com

 Service Center:
 1-877-425-8100

 Deaf and Hard of Hearing:
 1-800-242-7383

 Para Espanol:
 1-888-622-4273

 International Calls:
 1-713-262-1679

իսնուինիննիցը[[Մ][ՄՄընունցըը[ԱՄըդ[ոլիդեկը

00000402 DRE 703 252 12620 NNNNNNNNNN T 1 000000000 Z9 0000 TAHOE RESOURCE CONSERVATION DISTRICT 870 EMERALD BAY RD STE 108 SOUTH LAKE TAHOE CA 96150-9400

CHECKING SUMMARY

Chase Platinum Business Checking

| | INSTANCES | AMOUNT |
|------------------------|-----------|--|
| Beginning Balance | | \$1,263,627.85 |
| Deposits and Additions | 9 | 411,153.22 |
| Checks Paid | 32 | -119,644.19 -128,731.35 \$248,394.0cl |
| Electronic Withdrawals | 20 | -128,731.35 |
| Fees | 1 | -18.50 |
| Ending Balance | 62 | \$1,426,387.03 |
| | | |

Your Chase Platinum Business Checking account provides:

- No transaction fees for unlimited electronic deposits (including ACH, ATM, wire, Chase Quick Deposit)
- 500 debits and non-electronic deposits (those made via check or cash in branches) per statement cycle
- \$25,000 in cash deposits per statement cycle
- Unlimited return deposited items with no fee

There are additional fee waivers and benefits associated with your account – please refer to your Deposit Account Agreement for more information.

| DEPO | SITS AND ADDITIONS | |
|-------|---|--------------------|
| DATE | DESCRIPTION | AMOUNT PROPERTY DE |
| 04/06 | Tahoe Regional Ap040320 Tahoe014 CCD ID: 2941722895 | \$1,291.67 |
| 04/08 | Remote Online Deposit | 14,839.01 |
| 04/13 | State of NV EFT Payables T29034749 CTX ID: 8886000022 | 4,161.26 |
| 04/16 | State of NV EFT Payables T29034749 CTX ID: 8886000022 | 3,868.77 🗸 |
| 04/20 | Remote Online Deposit 1 | 75,598,99 |
| 04/24 | El Dorado County Cash Disb CCD ID: 4946000511 | 100,829.00 |
| 04/27 | Remote Online Deposit 1 | 135,149.11 |
| 04/29 | Remote Online Deposit 1 | 12,209.10 |
| 04/30 | Asap Grant Pay 042920H0000352 CTX ID: 9051036803 | 63,206.31 |

Total Deposits and Additions

\$411,153.22



April 01, 2020 through April 30, 2020

Account Number:

000000576779927

CHECKS PAID

| CHECK NO. | DESCRIPTION | DATE PAID | AMOUNT |
|-----------|-------------|--------------|-----------|
| 95 ^ | | 04/10 | \$50.00 |
| 96 ^ | | 04/10 | 535.57 |
| 99 * ^ | | 04/03 | 125.00 |
| 101 * ^ | | 04/01 | 16.10 |
| 102 ^ | | 04/02 | 4,709.60 |
| 103 ^ | | 04/20 | 45.22 |
| 105 * ^ | | 04/01 | 994.36 |
| 106 ^ | | 04/10 | 117.71 |
| 107 ^ | | 04/06 | 7,702.25 |
| 108 ^ | | 04/10 | 20,650.00 |
| 110 * ^ | | 04/06 | 100.00 |
| 111 ^ | | 04/09 | 16,900.00 |
| 112 ^ | | 04/07 | 500.00 |
| 113 ^ | | 04/10 | 200.56 |
| 116 * ^ | | 04/13 | 22,328.25 |
| 118 * ^ | | 04/17 | 32.44 |
| 119 ^ | | 04/27 | 13,809.41 |
| 122 * ^ | | 04/24 | 229.20 |
| 123 ^ | | 04/27 | 1,044.20 |
| 125 * ^ | | 04/23 | 3,704.83 |
| 126 ^ | | 04/29 | 2,456.75 |
| 127 ^ | | 04/21 | 50.00 |
| 128 ^ | | 04/30 | 45.88 |
| 129 ^ | | 04/29 | 33.42 🗸 |
| 130 ^ | | 04/28 | 177.55 |
| 131 ^ | | 04/28 | 136.92 |
| 132 ^ | | 04/29 | 32.32 |
| 134 * ^ | | 04/30 | 789.06 |
| 135 ^ | | 04/28 | 216.58 |
| 137 * ^ | | 04/29 | 7,944.35 |
| 139 * ^ | | 04/30 | 446.00 |
| 144 * ^ | | 04/30 | 13,520.66 |

Total Checks Paid \$119,644.19

If you see a description in the Checks Paid section, it means that we received only electronic information about the check, not the original or an image of the check. As a result, we're not able to return the check to you or show you an image.

ELECTRONIC WITHDRAWALS

| DATE | DESCRIPTION | AMOUNT |
|-------|--|-------------|
| 04/01 | Nationwide Payments Dcd0004977375 PPD ID: 9000190073 | \$1,434.85 |
| 04/02 | Paychex Payroll 86594400001194X CCD ID: 1161124166 | 27,652.67 |
| 04/02 | Paychex Cgs. Garnish Col0091352783 CCD ID: 1161124166 | 100.00 🗸 |
| 04/03 | Paychex Tps Taxes 86594800019934X CCD ID: 1161124166 | 12,298.69 🗸 |
| 04/03 | Paychex Eib Invoice X86606700012310 CCD ID: 1161124166 | 180.71 |
| 04/09 | Calpers 3100 2945824602 CCD ID: 1946207465 | 4,310.87 |
| 04/09 | Calpers 3100 2945824602 CCD ID: 1946207465 | 2,106.13 |
| 04/16 | Paychex-Rcx Payroll 86807700001650X CCD ID: 1161124166 | 27,349.60 ✓ |
| 04/16 | Paychex-Rcx Payroll 86807700001650X CCD ID: 1161124166 | 27,349.60 1 |

^{*} All of your recent checks may not be on this statement, either because they haven't cleared yet or they were listed on one of your previous statements.

[^] An image of this check may be available for you to view on Chase.com.



April 01, 2020 through April 30, 2020

Account Number: 000000576779927

ELECTRONIC WITHDRAWALS (continued) DATE DESCRIPTION **AMOUNT** 100:00 04/16 Paychex Cgs Garnish Col0091574531 CCD ID: 1161124166 X86791000014439 CCD ID: 1161124166 12.00 04/16 Paychex Eib Invoice 12,228.73 04/17 86805900009245X CCD ID: 1161124166 Paychex Tps Taxes 04/17 Paychex Eib Invoice X86810600007125 CCD ID: 1161124166 180,71 04/21 Calpers 3100 2945824602 CCD ID: 1946207465 3,840.21 3100 2945824602 CCD ID: 1946207465 2,106.13 04/21 Calpers 04/22 Nationwide Dcd0005067628 PPD ID: 9000190073 1,450.44 **Payments** 04/22 Nationwide **Payments** Dcd0005067782 PPD ID: 9000190073 1,450.44 3,780.70 04/27 Calpers 3100 2945824602 CCD ID: 1946207465 04/27 Calpers 3100 2945824602 CCD ID: 1946207465 2,213.59 04/30 Paychex - Rcx Payroll 87032200003058X CCD ID: 1161124166 25,834.88 04/30 Col0091780772 CCD ID: 1161124166 100.00 Paychex Cgs Garnish Total Electronic Withdrawals \$128,731.35 **FEES** DATE AMOUNT DESCRIPTION 04/03 Service Charges For The Month of March \$18.50 Total Fees \$18.50 DAILY ENDING BALANCE DATE **AMOUNT** DATE **AMOUNT** DATE AMOUNT 04/01 \$1,261,182.54 04/10 1,179,054.96 04/23 1,187,804.98 04/02 1,228,720,27 04/13 1,160,887,97 04/24 1,288,404,78 04/03 1.216.097.37 04/16 1,137,295.14 04/27 1,402,705,99 04/06 1,209,586.79 04/17 04/28 1,402,174.94 1,124,853.26

| SERVICE | CHARGE | SUMMARY |
|----------------|--------|---------|

1,209,086.79

1,223,925.80

1,200,608.80

Monthly Service Fee
Other Service Charges
Total Service Charges

04/07

04/08

04/09

\$0.00 \$18.50

1,200,407.03

1,194,410.69

1,191,509.81

\$18.50 Will be assessed on 5/5/20

04/29

04/30

The monthly service fee was waived on your Chase Platinum Business Checking account because you maintained the required relationship balance.

04/20

04/21

04/22

1,403,917.20

1,426,387.03

12552200092520040200020000000



April 01, 2020 through April 30, 2020

Account Number: 000000576779927

| SERVICE CHARGE DETAIL | SER | VICE | CHAI | RGE | DET | AIL |
|-----------------------|-----|------|------|-----|-----|-----|
|-----------------------|-----|------|------|-----|-----|-----|

| DESCRIPTION | VOLUME | ALLOWED | CHARGED | PRICE/ UNIT | TOTAL |
|--|------------|-----------|---------|-------------|----------|
| Monthly Service Fee | | | | | |
| Monthly Service Fee Waived | 0 | | | \$95.00 | \$0.00 |
| Other Service Charges: | | | | | |
| Electronic Credits | | | | | |
| Electronic Items Deposited | 8 | Unlimited | 0 | \$0.40 | \$0.00 |
| Electronic Credits | 5 | Unlimited | 0 | \$0.40 | \$0.00 |
| Credits | | | | | |
| Non-Electronic Transactions | 52 | 500 | 0 | \$0.40 | \$0.00 |
| Cash Management Services | | | | | |
| Debit Block Maintenance | 1 | 0 | 1 | \$10.00 | \$10.00 |
| ACH Debit Block - Authorized ID | 17 | 0 | 17 | \$0.50 | \$8.50 |
| Online - Positive Pay Exception | 1 | 0 | 1 | \$0.00 | \$0.00 1 |
| Online - Positive Pay Return | 1 | 0 | 1 | \$0.00 | \$0.00 1 |
| Quick Deposit Single Feed Maint | 1 | 0 | 1 | \$0.00 | \$0.00 |
| Subtotal Other Service Charges (Will be assessed | on 5/5/20) | | | | \$18.50 |

ACCOUNT 000000576779927

| Other Service Charges: | |
|---------------------------------|----|
| Electronic Credits | |
| Electronic Items Deposited | 8 |
| Electronic Credits | 5 |
| Credits | |
| Non-Electronic Transactions | 52 |
| Cash Management Services | |
| Debit Block Maintenance | 1 |
| ACH Debit Block - Authorized ID | 17 |
| Online - Positive Pay Exception | 1 |
| Online - Positive Pay Return | 1 |
| Quick Deposit Single Feed Maint | 1 |
| | |

¹ This charge represents a service provided in a previous month.

IN CASE OF ERRORS OR QUESTIONS ABOUT YOUR ELECTRONIC FUNDS TRANSFERS: Call us at 1-868-564-2262 or write us at the address on the front of this statement (non-personal accounts contact Customer Service) immediately if you think your statement or receipt is incorrect or if you need more information about a transfer listed on the statement or receipt.

For personal accounts only: We must hear from you no later than 60 days after we sent you the FIRST statement on which the problem or error appeared. Be prepared to give us the following information:

Your name and account number
 The dollar amount of the suspected error
 A description of the error or transfer you are unsure of, why you believe it is an error, or why you need more information.

We will investigate your complaint and will correct any error promptly. If we take more than 10 business days (or 20 business days for new accounts) to do this, we will credit your account for the amount you think is in error so that you will have use of the money during the time it takes us to complete our investigation.

IN CASE OF ERRORS OR QUESTIONS ABOUT NON-ELECTRONIC TRANSACTIONS: Contact the bank immediately if your statement is incorrect or if you need more information about any non-electronic transactions (checks or deposits) on this statement. If any such error appears, you must notify the bank in writing no later than 30 days after the statement was made available to you. For more complete details, see the Account Rules and Regulations or other applicable account agreement that governs your account. Deposit products and services are offered by JPMorgan Chase Bank, N.A. Member FDIC



JPMorgan Chase Bank, N.A. Member FDIC

2:41 PM 06/10/20

Tahoe Resource Conservation District Reconciliation Summary

0101 · EDC, Period Ending 04/30/2020

Beginning Balance Cleared Transactions Checks and Payments - 1 item Deposits and Credits - 2 items

Total Cleared Transactions

Cleared Balance

Register Balance as of 04/30/2020

Ending Balance

71,264.77
-100,829.00
29,943.92
-70,885.08
379.69
379.69



2:42 PM 06/10/20

Tahoe Resource Conservation District Reconciliation Detail 0101 · EDC, Period Ending 04/30/2020

| Туре | Date | Num | Name | Clr | Amount | Balance |
|-------------------------------------|--------------------|-----|------|-----|-------------|-------------|
| Beginning Balance Cleared Transa | | | | | | 71,264.77 |
| | Payments - 1 ite | m | | | | |
| Transfer | 04/30/2020 | | | X | -100,829.00 | -100,829.00 |
| Total Checks | s and Payments | | | | -100,829.00 | -100,829.00 |
| Deposits an | d Credits - 2 item | ıs | | | | |
| Deposit | 04/06/2020 | | | X | 97.49 | 97.49 |
| Deposit | 04/30/2020 | | | X | 29,846.43 | 29,943.92 |
| Total Deposi | ts and Credits | | | | 29,943.92 | 29,943.92 |
| Total Cleared T | ransactions | | | | -70,885.08 | -70,885.08 |
| Cleared Balance | | | | | -70,885.08 | 379.69 |
| Register Balance as o | of 04/30/2020 | | | | -70,885.08 | 379.69 |
| Ending Balance | | | | | -70,885.08 | 379.69 |

General Ledger

Details for the Accounting Period Ended: April 30, 2020

| | Debit | Credit | Balance |
|--|--------------------------------|--------------------------|----------------------|
| 81420420 TAHOE RESOURCE CNSRVTN DIST | | | |
| ASSETS | | | |
| 100 EQUITY IN POOLED CASH | | | |
| 4/1/2020 BEGINNING BALANCE | 3,243,980,23 | 3,172,715,46 | 71,264,77 |
| 4/6/2020 GEN 202010 308 | 97,49 | 0,00 | 71,362,26 |
| 4/14/2020 GNI 202010 1605 | 1,84 | 0,00 | 71,364,10 |
| 4/14/2020 GNI 202010 1607 | 275 88 | 0,00 | 71,639,98 |
| 4/14/2020 GNI 202010 1608 | 0.96 | 0,00 | 71,640.94 |
| 4/14/2020 GNI 202010 1611 | 8,952,90 | 0.00 | 80,593.84 |
| 4/14/2020 GNI 202010 1612 | 3.25 | 0.00 | 80,597.09 |
| 4/14/2020 GNI 202010 1613 | 3,27 | 0.00 | 80,600,36 |
| 4/14/2020 GNI 202010 1614 4/14/2020 GNI 202010 1623 | 22,937,33 | 0.00 2,329.00 | 103,537.69 |
| 4/24/2020 APP 202010 2676 | 0.00 | 100,829.00 | 101,208,69 379,69 |
| 100 EQUITY IN POOLED CA | (| 3,275,873.46 | 379.69 |
| 102 IMPREST (PETTY) CASH | | | 0 |
| 4/1/2020 BEGINNING BALANCE | 250 00 | 250.00 | 0.00 |
| 102 IMPREST (PETTY) CA | | 250.00 | 0.00 |
| 110 ACCOUNTS RECFIVABLE | | | |
| | 247 207 04 | 215 207 01 | 0.00 |
| 4/1/2020 BEGINNING BALANCE 110 ACCOUNTS RECEIVAB | 215,207.81 LE 215,207.81 | 215,207.81 215,207.81 | 0.00 |
| 132 DUE FROM: OTHER GOVERNMENTS | | ,, | |
| | | | |
| 4/1/2020 BEGINNING BALANCE 132 DUE FROM: OTHER GOVERN | 368,962.41 MENTS 368,962.41 | 368,962.41 368,962.41 | 0.00 |
| 143 PREPAID EXPENSES | WILITY GOO, GETTI | 000,002111 | 3.00 |
| | | | |
| 4/1/2020 BEGINNING BALANCE | 19,899.83 | 19,899.83 | 0.00 |
| 143 PREPAID EXPENSES | 5 19,899.83 | 19,899.83 | 0.00 |
| 164 EQUIPMENT | | | |
| 4/1/2020 BEGINNING BALANCE | 35,007.59 | 35,007.59 | 0.00 |
| 164 EQUIPMENT | 35,007.59 | 35,007.59 | 0.00 |
| 165 ACCUM DEPR: EQUIPMENT | | | |
| 4/1/2020 BEGINNING BALANCE | 11,307,72 | 11,307,72 | 0.00 |
| 165 ACCUM DEPR: EQUIPME | ENT 11,307.72 | 11,307,72 | 0.00 |
| | ASSETS 3,926,888.51 | 3,926,508.82 | 379,69 |
| LIABILITIES | | | |
| 201 VOUCHERS PAYABLE | | | |
| 4/1/2020 BEGINNING BALANCE | 2,109,337,71 | 2,109,337.71 | 0.00 |
| 4/20/2020 API 202010 2660 | 0.00 | 100,829-00 | -100,829.00 |
| 4/24/2020 APP 202010 2676 | 100,829.00 | 0.00 | 0.00 |
| 201 VOUCHERS PAYABLE | 2,210,166.71 | 2,210,166,71 | 0.00 |

8142420 - 8142420 GENERAL FUND

Printed 5/5/2020 1:10:21 PM

General Ledger

Details for the Accounting Period Ended: April 30, 2020

| | | Debit | Credit | Balance |
|---|----------------------------------|--|---|--------------------------------|
| 207 SALARIES & BENEFITS PAYAB | LE | | | |
| 4/1/2020 BEGINNING BALANCE | | 56,277.10 | 56,277,10 | 0.00 |
| | 207 SALARIES & BENEFITS PAYABLE | 56,277.10 | 56,277.10 | 0.00 |
| 210 AP RETAINAGE PAYABLE | | | | |
| 4/1/2020 BEGINNING BALANCE | | 4.38 | 4,38 | 0,00 |
| | 210 AP RETAINAGE PAYABLE | 4,38 | 4.38 | 0.00 |
| | LIABILITIES | 2,266,448.19 | 2,266,448.19 | 0,00 |
| FUND BALANCE | | | | |
| 313 FND BAL: RSVD IMPREST CASI | Н | | | |
| 4/1/2020 BEGINNING BALANCE | | 250.00 | 250.00 | 0.00 |
| 4/1/2020 BEGINNING BALANCE | 313 FND BAL: RSVD IMPREST CASH | 250.00 | 250.00 | 0.00 |
| 350 FND BAL: UNRSVD UNDESIGNA | ATED | | | |
| 4/1/2020 BEGINNING BALANCE | ATED | 0.00 | 1,513,588.86 | -1,513,588.86 |
| | 50 FND BAL: UNRSVD UNDESIGNATED | 0.00 | 1,513,588.86 | -1,513,588,86 |
| 395 INVESTMENT FIXED ASSETS | | | | |
| 4/1/2020 BEGINNING BALANCE | | 23,699.87 | 23,699.87 | 0.00 |
| 4/1/2020 BEGINNING BALANCE | 395 INVESTMENT FIXED ASSETS | 23,699.87 | 23,699.87 | 0.00 |
| 400 BUDGET CLEARING ACCOUNT | | | | |
| | | 0.00 | 1 200 200 01 | 1,369,288.91 |
| 4/1/2020 BEGINNING BALANCE | 400 BUDGET CLEARING ACCOUNT | 0.00 | 1,369,288,91 | -1,369,288.91 |
| 401 ESTIMATED DEVENUE | 400 BOBGET GEENNING NOOGONT | 0.00 | .,,,,,,,,,,,,,,,,,,,,,,,,,,,,,,,,,,,,,, | -,,,,, |
| 401 ESTIMATED REVENUE | | 0.010.150.01 | 0.00 | 0.010.150.01 |
| 4/1/2020 BEGINNING BALANCE | 401 ESTIMATED REVENUE | 8,219,152.21 8,219,152.21 | 0.00 | 8,219,152.21 8,219,152.21 |
| 444 ACTUAL DEVENUES | 401 ESTIMATED REVENUE | 0,210,132.21 | 0.00 | 0,2.0,.02.2. |
| 411 ACTUAL REVENUES | | 500 000 04 | 1.045.040.53 | 4 267 640 62 |
| 4/1/2020 BEGINNING BALANCE 4/6/2020 GEN 202010 308 | | 588,200 ₋ 01 0 ₋ 00 | 1,945,849.53 97.49 | -1,357,649.52 -1,357,747.01 |
| 4/14/2020 GNI 202010 308 | | 0.00 | 1.84 | -1,357,748-85 |
| 4/14/2020 GNI 202010 1607 | | 0.00 | 275.88 | =1,358,024.73 |
| 4/14/2020 GNI 202010 1608 | | 0-00 | 0.96 | -1,358,025.69 |
| 4/14/2020 GNI 202010 1611 | | 0.00 | 8,952.90 | -1,366,978.59 |
| 4/14/2020 GNI 202010 1612 | | 0.00 | 3,25 | -1,366,981.84 |
| 4/14/2020 GNI 202010 1613 | | 0.00 | 3.27 | -1,366,985,11 |
| 4/14/2020 GNI 202010 1614 | | 0.00 | 22,937 33 | 1,389,922,44 |
| 4/14/2020 GNI 202010 1623 | 411 ACTUAL REVENUES | 2,329.00 590,529.01 | 1,978,122.45 | -1,387,593.44 |
| 420 ORIGINAL BUDGET (APPROPTI | | | · | |
| | (NO.) | 0.00 | 6 040 063 30 | 6 0 40 052 20 |
| 4/1/2020 BEGINNING BALANCE | 420 ODICINAL DUDCET (ADDDODTNO) | 0.00 | 6,849,863,30 | -6,849,863.30 -6,849,863.30 |
| 4 | 420 ORIGINAL BUDGET (APPROPTNS.) | 0.00 | 6,849,863.30 | -0,049,003.30 |

Page 3 of 3

8142420 - 8142420 GENERAL FUND

Printed 5/5/2020 1:10:21 PM

General Ledger

Details for the Accounting Period Ended: April 30, 2020

| | Debit | Credit | Balance |
|--------------------------------------|---------------|---------------|--------------|
| 431 EXPENDITURES | | | |
| 4/1/2020 BEGINNING BALANCE | 2,930,717.52 | 130,743.91 | 2,799,973.61 |
| 4/20/2020 API 202010 2660 | 100,829.00 | 0.00 | 2,900,802.61 |
| 431 EXPENDITURES | 3,031,546.52 | 130,743.91 | 2,900,802.61 |
| FUND BALANCE | 11,865,177.61 | 11,865,557.30 | -379.69 |
| 81420420 TAHOE RESOURCE CNSRVTN DIST | 18,058,514.31 | 18,058,514.31 | 0.00 |

8142420 - 8142420 GENERAL FUND

General Ledger

Summary for the Accounting Period Ended: April 30, 2020

| | Debit | Credit | Balance |
|---|---------------|---------------|---------------|
| 81420420 TAHOE RESOURCE CNSRVTN DIST ASSETS | | | |
| 100 EQUITY IN POOLED CASH | 3,276,253.15 | 3,275,873.46 | 379.69 |
| 102 IMPREST (PETTY) CASH | 250.00 | 250.00 | 0.00 |
| 110 ACCOUNTS RECEIVABLE | 215,207.81 | 215,207.81 | 0.00 |
| 132 DUE FROM: OTHER GOVERNMENTS | 368,962.41 | 368,962.41 | 0.00 |
| 143 PREPAID EXPENSES | 19,899.83 | 19,899.83 | 0.00 |
| 164 EQUIPMENT | 35,007.59 | 35,007.59 | 0.00 |
| 165 ACCUM DEPR: EQUIPMENT | 11,307.72 | 11,307,72 | 0.00 |
| ASSETS | 3,926,888.51 | 3,926,508.82 | 379.69 |
| LIABILITIES | | | |
| 201 VOUCHERS PAYABLE | 2,210,166.71 | 2,210,166.71 | 0.00 |
| 207 SALARIES & BENEFITS PAYABLE | 56,277,10 | 56,277,10 | 0.00 |
| 210 AP RETAINAGE PAYABLE | 4,38 | 4.38 | 0.00 |
| LIABILITIES | 2,266,448.19 | 2,266,448.19 | 0.00 |
| FUND BALANCE | | | |
| 313 FND BAL: RSVD IMPREST CASH | 250.00 | 250.00 | 0.00 |
| 350 FND BAL: UNRSVD UNDESIGNATED | 0.00 | 1,513,588.86 | =1,513,588.86 |
| 395 INVESTMENT FIXED ASSETS | 23,699.87 | 23,699.87 | 0,00 |
| 400 BUDGET CLEARING ACCOUNT | 0.00 | 1,369,288.91 | =1,369,288.91 |
| 401 ESTIMATED REVENUE | 8,219,152,21 | 0.00 | 8,219,152.21 |
| 411 ACTUAL REVENUES | 590,529.01 | 1,978,122.45 | -1,387,593,44 |
| 420 ORIGINAL BUDGET (APPROPTNS.) | 0.00 | 6,849,863.30 | =6,849,863.30 |
| 431 EXPENDITURES | 3,031,546.52 | 130,743.91 | 2,900,802.61 |
| FUND BALANCE | 11,865,177,61 | 11,865,557.30 | -379.69 |
| 81420420 TAHOE RESOURCE CNSRVTN DIST | 18,058,514.31 | 18,058,514.31 | 0.00 |

Revenues and **Expenditures**

8142420 RCD: TAHOE RESOURCE

Details For the Accounting Period ended: April 30, 2020

| | Estimated / Budget | Actual Amount | Balance |
|---|--|---|------------------------|
| 8142420 RCD: TAHOE RESOURCE | | | |
| Revenue | | | |
| 01 Taxes | | | |
| 0100 PROP TAX: CURR SECURED | | | |
| 4/1/2020 BEGINNING BALANCE 4/14/2020 GNI 634 CS ROLL 14601 1% GENERAL TAX CS-B 4/14/2020 GNI 634 CS ROLL 14601 1% GENERAL TAX CS-S 4/14/2020 GNI 634 CS ROLL 14601 1% UNITARY TAX CS-S 4/14/2020 GNI 636 CS ROLL 14601 1% GENERAL TAX CS-B 4/14/2020 GNI 636 CS ROLL 14601 1% GENERAL TAX CS-S 4/14/2020 GNI 636 CS ROLL 14601 1% UNITARY TAX CS-S 4/14/2020 GNI 637RDA ALLOC ALLOCATION-50% TRANSFER | 135,000.00 0.00 0.00 0.00 0.00 0.00 0.00 | 46,848.22 34,65 8,916,91 1,34 88.58 22,485.25 363.50 -2,329,00 | \$29,561.23 |
| 0100 PROP TAX: CURR SECURED | 135,000.00 | 76,409.45 | 58,590.55 |
| 0110 PROP TAX: CURR UNSECURED | | | \$3.27 |
| 4/1/2020 BEGINNING BALANCE 4/14/2020 GNI 630 CU ROLL 14601 1% GENERAL TAX CU-U 0110 PROP TAX: CURR UNSECURED | 0.00 | 1,515.79 3,27 1,519.06 | -1,519.06 |
| 0130 PROP TAX: PRIOR UNSECURED | 0.00 | 1,313.00 | 1,310.00 |
| 4/1/2020 BEGINNING BALANCE 4/14/2020 GNI 631 DU ROLL 14601 1% GENERAL TAX DU-K 4/14/2020 GNI 631 DU ROLL 14601 1% GENERAL TAX DU-Y 0130 PROP TAX: PRIOR UNSECURED | 0.00 0.00 0.00 0.00 | 49.18 0.73 0.56 50.47 | \$1.29 -50.47 |
| 0140 PROP TAX: SUPP CURRENT | 5,00 | | 33.11 |
| 4/1/2020 BEGINNING BALANCE 4/14/2020 GNI 632 SS ROLL 14601 1% GENERAL TAX SUPP SS-C 4/14/2020 GNI 632 SS ROLL 14601 1% GENERAL TAX SUPP SS-M 4/14/2020 GNI 633 SU ROLL 14601 1% GENERAL TAX SUPP SU-Q 0140 PROP TAX: SUPP CURRENT | 0.00 0.00 0.00 0.00 0.00 | 1,296.12 272,68 3.20 0.96 | \$276.84 |
| 0150 PROP TAX: SUPP PRIOR | | | |
| 4/1/2020 BEGINNING BALANCE 4/14/2020 GNI 631 DU ROLL 14601 1% GENERAL TAX SUPP DU-X 4/14/2020 GNI 635 DS ROLL 14601 1% GENERAL TAX SUPP DS-E | 0.00 0.00 0.00 | 4,783.90 0.55 2,51 | \$3.06 |
| 0150 PROP TAX: SUPP PRIOR | 135,000.00 | 4,786.96 | -4,786.96 50,661.10 |
| 01 Taxes 03 Fines & Penalites | 135,000.00 | 84,338.90 | 30,001.10 |
| 0360 PEN & COST DELINQUENT TAXES | | | \$.74 |
| 4/1/2020 BEGINNING BALANCE 4/14/2020 GNI 635 DS ROLL 14601 PENALTIES SUPP DS-E | 0.00 | 13.94 0.74 | |
| 0360 PEN & COST DELINQUENT TAXES | 0.00 | 14.68 | -14.68 |
| 03 Fines & Penalites | 0.00 | 14.68 | -14.68 |

Total Taxes: \$29,846.43
Total Interest of 97.49

8142420 RCD: TAHOE RESOURCE

Revenues and Expenditures

Details For the Accounting Period ended: April 30, 2020

| | Estimated / Budget | Actual Amount | Balance |
|---|-----------------------|------------------|--------------|
| 04 Rev Use Money/Prop | | | |
| 0400 REV: INTEREST | | | |
| 4/1/2020 BEGINNING BALANCE | 10,000.00 | 9,581.98 | |
| 4/6/2020 GEN INT MAR 20 Interest Allocation Entry | 0.00 | 97,49 | |
| 0400 REV: INTEREST | 10,000.00 | 9,679.47 | 320.53 |
| 04 Rev Use Money/Prop | 10,000.00 | 9,679,47 | 320.53 |
| 05 IG Rev - State | | | |
| 0820 ST: HOMEOWNER PROP TAX RELIEF | | | |
| 4/1/2020 BEGINNING BALANCE | 0,00 | 371.63 | |
| 0820 ST: HOMEOWNER PROP TAX RELIEF | 0.00 | 371.63 | -371.63 |
| 0880 ST: OTHER | | | |
| 4/1/2020 BEGINNING BALANCE | 3,405,535.45 | 0,00 | |
| 0880 ST: OTHER | 3,405,535,45 | 0.00 | 3,405,535.45 |
| 05 IG Rev - State | 3,405,535.45 | 371.63 | 3,405,163.82 |
| 12 Other Gov Agency | | | |
| 1200 REV: OTHER GOVRNMNTL AGENCIES | | | |
| 4/1/2020 BEGINNING BALANCE | 3,155,027,90 | 1,293,188.76 | |
| 1200 REV: OTHER GOVRNMNTL AGENCIES | 3,155,027.90 | 1,293,188.76 | 1,861,839.14 |
| 12 Other Gov Agency | 3,155,027.90 | 1,293,188.76 | 1,861,839.14 |
| 22 Fund Balance | | | |
| 0001 FUND BALANCE | | | |
| 4/1/2020 BEGINNING BALANCE | 1,513,588.86 | 0.00 | |
| 0001 FUND BALANCE | 1,513,588.86 | 0.00 | 1,513,588.86 |
| 22 Fund Balance | 1,513,588.86 | 0.00 | 1,513,588.86 |
| Total Revenue | 8,219,152,21 | 1,387,593.44 | 6,831,558,77 |
| Expense | | | |
| 30 Salaries & Benefits | | | |
| 3000 PERM EMPLYEES / ELECT OFFICIAL | | | |
| 4/1/2020 BEGINNING BALANCE | 2,071,825,28 | 446,493.24 | |
| 3000 PERM EMPLYEES / ELECT OFFICIAL | 2,071,825.28 | 446,493.24 | 1,625,332.04 |
| 3001 TEMPORARY EMPLOYEES | | | |
| 4/1/2020 BEGINNING BALANCE | 0.00 | 363,852.15 | |
| 3001 TEMPORARY EMPLOYEES | 0.00 | 363,852.15 | -363,852.15 |
| 3002 OVERTIME | | | |
| 4/1/2020 BEGINNING BALANCE | 0.00 | 18,061.27 | |
| 3002 OVERTIME | 0.00 | 18,061.27 | -18,061.27 |

Revenues and Expenditures

8142420 RCD: TAHOE RESOURCE

Details For the Accounting Period ended: April 30, 2020

| | Estimated / Budget | Actual Amount | Balance |
|------------------------------------|-----------------------|------------------|--------------|
| 3004 OTHER COMPENSATION | | | |
| 4/1/2020 BEGINNING BALANCE | 0,00 | 5,208.79 | |
| 3004 OTHER COMPENSATION | 0.00 | 5,208.79 | -5,208.79 |
| 3020 RETIREMENT EMPLOYER SHARE | | | |
| 4/1/2020 BEGINNING BALANCE | 101,097,74 | 65,032.01 | |
| 3020 RETIREMENT EMPLOYER SHARE | 101,097.74 | 65,032.01 | 36,065.73 |
| 3021 O.A.S.D.I. EMPLOYER SHARE | | | |
| 4/1/2020 BEGINNING BALANCE | 75,402.28 | 50,647.98 | |
| 3021 O.A.S.D.I. EMPLOYER SHARE | 75,402.28 | 50,647.98 | 24,754.30 |
| 3022 MEDI CARE EMPLOYER SHARE | | 1 | |
| 4/1/2020 BEGINNING BALANCE | 17,654.34 | 11,845,18 | |
| 3022 MEDI CARE EMPLOYER SHARE | 17,654.34 | 11,845.18 | 5,809.16 |
| 3040 HLTH INS EMPLOYER SHARE | | | |
| 4/1/2020 BEGINNING BALANCE | 82,548.65 | 73,944.40 | |
| 3040 HLTH INS EMPLOYER SHARE | 82,548.65 | 73,944.40 | 8,604.25 |
| 3041 UNEMPLYMNT INS EMPLOYER SHARE | | | |
| 4/1/2020 BEGINNING BALANCE | 22,566.81 | 8,919_64 | |
| 3041 UNEMPLYMNT INS EMPLOYER SHARE | 22,566.81 | 8,919.64 | 13,647.17 |
| 3060 WORKERS' COMP EMPLOYER SHARE | | | |
| 4/1/2020 BEGINNING BALANCE | 32,553.00 | 26,457,52 | |
| 3060 WORKERS' COMP EMPLOYER SHARE | 32,553.00 | 26,457.52 | 6,095.48 |
| 3080 FLEXIBLE BENEFITS | | | |
| 4/1/2020 BEGINNING BALANCE | 6,000.00 | 0.00 | |
| 3080 FLEXIBLE BENEFITS | 6,000.00 | 0.00 | 6,000.00 |
| 30 Salaries & Benefits | 2,409,648.10 | 1,070,462.18 | 1,339,185.92 |
| 40 Services & Supplies | | | |
| 4020 CLOTHING & PERSONAL SUPPLIES | | | |
| 4/1/2020 BEGINNING BALANCE | 0.00 | 1,621,64 | |
| 4020 CLOTHING & PERSONAL SUPPLIES | 0.00 | 1,621.64 | -1,621.64 |
| 4040 TELEPHONE VENDOR PAYMENTS | | | |
| 4/1/2020 BEGINNING BALANCE | 14,129.07 | 6,904,68 | |
| 4040 TELEPHONE VENDOR PAYMENTS | 14,129.07 | 6,904.68 | 7,224.39 |
| 4060 FOOD AND FOOD PRODUCTS | | | |
| 4/1/2020 BEGINNING BALANCE | 1,250.00 | 820.33 | |
| 4060 FOOD AND FOOD PRODUCTS | 1,250.00 | 820.33 | 429.67 |
| 4082 HOUSEHOLD EXP: OTHER | | I | |
| 4/1/2020 BEGINNING BALANCE | 0.00 | 25.08 | |
| 4082 HOUSEHOLD EXP: OTHER | 0.00 | 25.08 | -25,08 |

8142420 RCD: TAHOE RESOURCE

Details For the Accounting Period ended: April 30, 2020

| | Estimated / Budget | Actual Amount | Balance |
|---|-----------------------|----------------------|-----------|
| 4085 REFUSE DISPOSAL | | | |
| 4/1/2020 BEGINNING BALANCE | 250.00 | 24.25 | |
| 4085 REFUSE DISPOSAL | 250.00 | 24.25 | 225.75 |
| 4100 INSURANCE: PREMIUM | | | |
| 4/1/2020 BEGINNING BALANCE | 35,908.42 | 25,670.30 | |
| 4100 INSURANCE: PREMIUM | 35,908.42 | 25,670.30 | 10,238.12 |
| 4140 MAINT: EQUIPMENT | | | |
| 4/1/2020 BEGINNING BALANCE | 26,209.50 | 3,431.81 | |
| 4140 MAINT: EQUIPMENT | 26,209.50 | 3,431.81 | 22,777.69 |
| 4160 VEH MAINT: SERVICE CONTRACT | | | |
| 4/1/2020 BEGINNING BALANCE | 0.00 | 89.09 | 00.00 |
| 4160 VEH MAINT: SERVICE CONTRACT | 0.00 | 89.09 | -89.09 |
| 4161 VEH MAINT: PARTS DIRECT CHARGE | | | |
| 4/1/2020 BEGINNING BALANCE | 0.00 | 887.53 887.53 | -887.53 |
| 4161 VEH MAINT: PARTS DIRECT CHARGE | 0,00 | 007.55 | -007,33 |
| 4162 VEH MAINT: SUPPLIES | | | |
| 4/1/2020 BEGINNING BALANCE | 9,618.13 | 49.54 49.54 | 9,568.59 |
| 4162 VEH MAINT: SUPPLIES | 3,010.13 | 45.54 | 3,300.33 |
| 4220 MEMBERSHIPS | 7.500.00 | 7.005.04 | |
| 4/1/2020 BEGINNING BALANCE 4220 MEMBERSHIPS | 7,500.00 | 7,625.21 7,625.21 | -125.21 |
| 4240 MISC: EXPENSE | 7,000.00 | 7,525.21 | |
| | 43,677.25 | 14,22 | |
| 4/1/2020 BEGINNING BALANCE 4240 MISC: EXPENSE | 43,677.25 | 14.22 | 43,663.03 |
| 4260 OFFICE EXPENSE | | | |
| 4/1/2020 BEGINNING BALANCE | 13,923.13 | 3,130.04 | |
| 4260 OFFICE EXPENSE | 13,923.13 | 3,130.04 | 10,793.09 |
| 4261 POSTAGE | | | |
| 4/1/2020 BEGINNING BALANCE | 9,209.45 | 418.79 | |
| 4261 POSTAGE | 9,209.45 | 418.79 | 8,790.66 |
| 4266 PRINTING SERVICES | | | |
| 4/1/2020 BEGINNING BALANCE | 17,523.40 | 7,369.81 | |
| 4266 PRINTING SERVICES | 17,523.40 | 7,369.81 | 10,153.59 |
| 4300 PROFESSIONAL & SPECIAL SRVS | | | |
| 4/1/2020 BEGINNING BALANCE | 46,800.00 | 22,810.00 | |
| 4300 PROFESSIONAL & SPECIAL SRVS | 46,800.00 | 22,810.00 | 23,990.00 |
| 4304 AGENCY ADMINISTRATION FEE | | | |
| 4/1/2020 BEGINNING BALANCE | 0.00 | 1,042.79 | |
| 4304 AGENCY ADMINISTRATION FEE | 0.00 | 1,042.79 | -1,042.79 |

8142420 RCD: TAHOE RESOURCE

Details For the Accounting Period ended: April 30, 2020

| | Estimated / Budget | Actual Amount | Balance |
|-------------------------------------|-----------------------|------------------|--------------|
| 4305 AUDIT & ACCOUNTING SERVICES | | T | |
| 4/1/2020 BEGINNING BALANCE | 17,000.00 | 700.00 | |
| 4305 AUDIT & ACCOUNTING SERVICES | 17,000.00 | 700.00 | 16,300.00 |
| 4313 LEGAL SERVICES | | | |
| 4/1/2020 BEGINNING BALANCE | 33,661,00 | 2,937,12 | |
| 4313 LEGAL SERVICES | 33,661,00 | 2,937.12 | 30,723.88 |
| 4400 PUBLICATION & LEGAL NOTICES | | | |
| 4/1/2020 BEGINNING BALANCE | 1,600,00 | 8,163,18 | |
| 4400 PUBLICATION & LEGAL NOTICES | 1,600.00 | 8,163.18 | -6,563.18 |
| 4420 RENT & LEASE: EQUIPMENT | | | |
| 4/1/2020 BEGINNING BALANCE | 8,172.06 | 3,977.81 | |
| 4420 RENT & LEASE: EQUIPMENT | 8,172.06 | 3,977.81 | 4,194.25 |
| 4440 RENT & LEASE: BUILD & IMPRV | | | |
| 4/1/2020 BEGINNING BALANCE | 59,000.00 | 33,787,87 | |
| 4440 RENT & LEASE: BUILD & IMPRV | 59,000.00 | 33,787.87 | 25,212.13 |
| 4462 EQUIP: COMPUTER | | ï | |
| 4/1/2020 BEGINNING BALANCE | 0.00 | 2,188.04 | |
| 4462 EQUIP: COMPUTER | 0,00 | 2,188.04 | -2,188.04 |
| 4500 SPECIAL DEPT EXPENSE | | 1 | |
| 4/1/2020 BEGINNING BALANCE | 235,355.37 | 119,439,18 | |
| 4500 SPECIAL DEPT EXPENSE | 235,355.37 | 119,439.18 | 115,916:19 |
| 4501 SPECIAL PROJECTS | | | |
| 4/1/2020 BEGINNING BALANCE | 3,755,817.51 | 428,060-65 | |
| 4501 SPECIAL PROJECTS | 3,755,817.51 | 428,060.65 | 3,327,756.86 |
| 4502 EDUCATIONAL MATERIALS | | | |
| 4/1/2020 BEGINNING BALANCE | 40,063.00 | 5,942.54 | |
| 4502 EDUCATIONAL MATERIALS | 40,063.00 | 5,942.54 | 34,120.46 |
| 4504 EDUCATIONAL TRAIN: DIRECTORS | | | |
| 4/1/2020 BEGINNING BALANCE | 2,000.00 | 0.00 | |
| 4504 EDUCATIONAL TRAIN: DIRECTORS | 2,000.00 | 0.00 | 2,000.00 |
| 4538 SOFTWARE | | | |
| 4/1/2020 BEGINNING BALANCE | 2,325,00 | 194.94 | |
| 4538 SOFTWARE | 2,325.00 | 194.94 | 2,130.06 |
| 4600 TRANSPORTATION (NO OVERNT) | | | |
| 4/1/2020 BEGINNING BALANCE | 8,200.43 | 497.33 | |
| 4600 TRANSPORTATION (NO OVERNT) | 8,200.43 | 497.33 | 7,703-10 |
| 4602 MILGE: EMPLOY AUTO (NO OVERNT) | | | |
| 4/1/2020 BEGINNING BALANCE | 12,860.85 | 2,208.84 | |
| 4602 MILGE: EMPLOY AUTO (NO OVERNT) | 12,860.85 | 2,208.84 | 10,652-01 |

8142420 RCD: TAHOE RESOURCE

Revenues and Expenditures

Details For the Accounting Period ended: April 30, 2020

| | Estimated / Budget | Actual Amount | Balance |
|--|-----------------------|------------------|---------------|
| 4606 FUEL PURCHASES (NO OVERNT) | | | |
| 4/1/2020 BEGINNING BALANCE | 23,322,88 | 7,907.34 | |
| 4606 FUEL PURCHASES (NO OVERNT) | 23,322.88 | 7,907.34 | 15,415.54 |
| 4607 BULK FUEL (CNTY CONTRACT) | | | |
| 4/1/2020 BEGINNING BALANCE | 000 | 26,27 | |
| 4607 BULK FUEL (CNTY CONTRACT) | 0.00 | 26,27 | -26,27 |
| 4609 STAFF DEVELOPMENT (NO OVERNT) | | | |
| 4/1/2020 BEGINNING BALANCE | 14,838.75 | 737,11 | |
| 4609 STAFF DEVELOPMENT (NO OVERNT) | 14,838.75 | 737.11 | 14,101,64 |
| 4620 UTILITIES | | | |
| 4/1/2020 BEGINNING BALANCE | 0.00 | 135.79 | -135.79 |
| 4620 UTILITIES | 0.00 | 135.79 | -135.79 |
| 4650 OVERNIGHT TRVL: REGISTRATION | | | |
| 4/1/2020 BEGINNING BALANCE | 0.00 | 1,304.00 | -1,304.00 |
| 4650 OVERNIGHT TRVL: REGISTRATION | 0.00 | 1,304.00 | -1,304.00 |
| 4656 OVERNIGHT TRVL: HOTEL | | | |
| 4/1/2020 BEGINNING BALANCE 4656 OVERNIGHT TRVL: HOTEL | 0.00 | 729.76 729.76 | -729.76 |
| 4700 UTILITIES | 0.00 | 7.55170 | 723173 |
| | 0.00 | 5,272.55 | |
| 4/1/2020 BEGINNING BALANCE 4700 UTILITIES | 0.00 | 5,272.55 | -5,272.55 |
| 40 Services & Supplies | 4,440,215.20 | 706,145.43 | 3,734,069.77 |
| 89 Agency Uses | | | |
| os Agency Uses | | | |
| 8900 AGENCY FUNDS RELEASED | | | |
| 4/1/2020 BEGINNING BALANCE | 0,00 | 1,023,366.00 | |
| 4/20/2020 API 455777 TRCD TRANSFER TAXES 8900 AGENCY FUNDS RELEASED | 0.00 | 1,124,195.00 | -1,124,195.00 |
| | 0.00 | 1,124,195.00 | -1,124,195.00 |
| 89 Agency Uses | | | 3,949,060.69 |
| Total Expense | 6,849,863.30 | 2,900,802.61 | |
| 8142420 RCD: TAHOE RESOURCE | 1,513,588.86 | -1,513,209.17 | 2,882,498.08 |
| | | | |
| Report Total | | | |
| Total Revenue | 8,219,152.21 | 1,387,593.44 | 6,831,558.77 |
| Total Expense | 6,849,863.30 | 2,900,802.61 | 3,949,060,69 |
| • | 1,369,288.91 | -1,513,209.17 | 2,882,498.08 |

8142420 RCD: TAHOE RESOURCE

Summary For the Month ended: April 30, 2020

| | Estimated / Budget | Actual Amount | Balance |
|-------------------------------------|-----------------------|------------------|--------------|
| 8142420 RCD: TAHOE RESOURCE | Budget | Amount | Datarice |
| Revenue | | | |
| 01 Taxes | | | |
| 0100 PROP TAX: CURR SECURED | 135,000.00 | 76,409.45 | 58,590.55 |
| 0110 PROP TAX: CURR UNSECURED | 0.00 | 1,519.06 | -1,519.06 |
| 0130 PROP TAX: PRIOR UNSECURED | 0.00 | 50.47 | -50.47 |
| 0140 PROP TAX: SUPP CURRENT | 0,00 | 1,572.96 | -1,572,96 |
| 0150 PROP TAX: SUPP PRIOR | 0.00 | 4,786.96 | -4,786.96 |
| 01 Taxes | 135,000.00 | 84,338.90 | 50,661.10 |
| 03 Fines & Penalites | | | |
| 0360 PEN & COST DELINQUENT TAXES | 0.00 | 14.68 | -14.68 |
| 03 Fines & Penalites | 0.00 | 14.68 | -14.68 |
| 04 Rev Use Money/Prop | | | |
| 0400 REV: INTEREST | 10,000.00 | 9,679.47 | 320.53 |
| 04 Rev Use Money/Prop | 10,000.00 | 9,679.47 | 320.53 |
| 05 IG Rev - State | | | |
| 0820 ST: HOMEOWNER PROP TAX RELIEF | 0.00 | 371.63 | -371.63 |
| 0880 ST: OTHER | 3,405,535.45 | 0,00 | 3,405,535.45 |
| 05 IG Rev - State | 3,405,535.45 | 371,63 | 3,405,163.82 |
| 12 Other Gov Agency | | | |
| 1200 REV: OTHER GOVRNMNTL AGENCIES | 3,155,027.90 | 1,293,188.76 | 1,861,839.14 |
| 12 Other Gov Agency | 3,155,027.90 | 1,293,188,76 | 1,861,839.14 |
| 22 Fund Balance | | | |
| 0001 FUND BALANCE | 1,513,588.86 | 0.00 | 1,513,588.86 |
| 22 Fund Balance | 1,513,588.86 | 0.00 | 1,513,588.86 |
| Total Revenue | 8,219,152,21 | 1,387,593.44 | 6,831,558.77 |
| Expense | | | |
| 30 Salaries & Benefits | | | |
| 3000 PERM EMPLYEES / ELECT OFFICIAL | 2,071,825.28 | 446,493.24 | 1,625,332.04 |
| 3001 TEMPORARY EMPLOYEES | 0.00 | 363,852.15 | -363,852,15 |
| 3002 OVERTIME | 0.00 | 18,061.27 | -18,061.27 |
| 3004 OTHER COMPENSATION | 0.00 | 5,208.79 | -5,208.79 |

8142420 RCD: TAHOE RESOURCE

Summary For the Month ended: April 30, 2020

| | Estimated / Budget | Actual Amount | Balance |
|-------------------------------------|-----------------------|------------------|--------------|
| 3020 RETIREMENT EMPLOYER SHARE | 101,097,74 | 65,032,01 | 36,065.73 |
| 3021 O.A.S.D.I. EMPLOYER SHARE | 75,402,28 | 50,647.98 | 24,754.30 |
| 3022 MEDI CARE EMPLOYER SHARE | 17,654,34 | 11,845.18 | 5,809,16 |
| 3040 HLTH INS EMPLOYER SHARE | 82,548,65 | 73,944.40 | 8,604.25 |
| 3041 UNEMPLYMNT INS EMPLOYER SHARE | 22,566.81 | 8,919.64 | 13,647.17 |
| 3060 WORKERS' COMP EMPLOYER SHARE | 32,553,00 | 26,457.52 | 6,095.48 |
| 3080 FLEXIBLE BENEFITS | 6,000,00 | 0.00 | 6,000.00 |
| 30 Salaries & Benefits | 2,409,648.10 | 1,070,462.18 | 1,339,185.92 |
| 40 Services & Supplies | | | |
| 4020 CLOTHING & PERSONAL SUPPLIES | 0.00 | 1,621.64 | -1,621.64 |
| 4040 TELEPHONE VENDOR PAYMENTS | 14,129.07 | 6,904.68 | 7,224.39 |
| 4060 FOOD AND FOOD PRODUCTS | 1,250.00 | 820,33 | 429.67 |
| 4082 HOUSEHOLD EXP: OTHER | 0.00 | 25.08 | -25.08 |
| 4085 REFUSE DISPOSAL | 250.00 | 24.25 | 225.75 |
| 4100 INSURANCE: PREMIUM | 35,908.42 | 25,670.30 | 10,238.12 |
| 4140 MAINT: EQUIPMENT | 26,209.50 | 3,431.81 | 22,777.69 |
| 4160 VEH MAINT: SERVICE CONTRACT | 0.00 | 89.09 | -89.09 |
| 4161 VEH MAINT: PARTS DIRECT CHARGE | 0.00 | 887.53 | -887,53 |
| 4162 VEH MAINT: SUPPLIES | 9,618.13 | 49.54 | 9,568.59 |
| 4220 MEMBERSHIPS | 7,500.00 | 7,625.21 | -125.21 |
| 4240 MISC: EXPENSE | 43,677.25 | 14.22 | 43,663.03 |
| 4260 OFFICE EXPENSE | 13,923,13 | 3,130.04 | 10,793.09 |
| 4261 POSTAGE | 9,209,45 | 418.79 | 8,790.66 |
| 4266 PRINTING SERVICES | 17,523,40 | 7,369.81 | 10,153.59 |
| 4300 PROFESSIONAL & SPECIAL SRVS | 46,800.00 | 22,810.00 | 23,990.00 |
| 4304 AGENCY ADMINISTRATION FEE | 0.00 | 1,042,79 | -1,042,79 |
| 4305 AUDIT & ACCOUNTING SERVICES | 17,000.00 | 700.00 | 16,300.00 |
| 4313 LEGAL SERVICES | 33,661,00 | 2,937,12 | 30,723,88 |
| 4400 PUBLICATION & LEGAL NOTICES | 1,600.00 | 8,163,18 | -6,563.18 |
| 4420 RENT & LEASE: EQUIPMENT | 8,172.06 | 3,977.81 | 4,194.25 |
| 4440 RENT & LEASE: BUILD & IMPRV | 59,000.00 | 33,787.87 | 25,212.13 |
| 4462 EQUIP: COMPUTER | 0.00 | 2,188.04 | -2,188.04 |
| 4500 SPECIAL DEPT EXPENSE | 235,355.37 | 119,439.18 | 115,916.19 |
| 4501 SPECIAL PROJECTS | 3,755,817.51 | 428,060.65 | 3,327,756.86 |
| 4502 EDUCATIONAL MATERIALS | 40,063.00 | 5,942.54 | 34,120.46 |
| 4504 EDUCATIONAL TRAIN: DIRECTORS | 2,000.00 | 0.00 | 2,000.00 |
| 4538 SOFTWARE | 2,325 00 | 194.94 | 2,130.06 |

8142420 RCD: TAHOE RESOURCE

Revenues and Expenditures

Summary For the Month ended: April 30, 2020

| | Estimated / Budget | Actual Amount | Balance |
|-------------------------------------|-----------------------|------------------|---------------|
| 4600 TRANSPORTATION (NO OVERNT) | 8,200.43 | 497.33 | 7,703.10 |
| 4602 MILGE: EMPLOY AUTO (NO OVERNT) | 12,860.85 | 2,208.84 | 10,652.01 |
| 4606 FUEL PURCHASES (NO OVERNT) | 23,322.88 | 7,907.34 | 15,415.54 |
| 4607 BULK FUEL (CNTY CONTRACT) | 0.00 | 26.27 | -26.27 |
| 4609 STAFF DEVELOPMENT (NO OVERNT) | 14,838.75 | 737.11 | 14,101.64 |
| 4620 UTILITIES | 0.00 | 135.79 | -135.79 |
| 4650 OVERNIGHT TRVL: REGISTRATION | 0.00 | 1,304.00 | -1,304.00 |
| 4656 OVERNIGHT TRVL: HOTEL | 0.00 | 729.76 | -729.76 |
| 4700 UTILITIES | 0.00 | 5,272.55 | -5,272.55 |
| 40 Services & Supplies | 4,440,215.20 | 706,145.43 | 3,734,069,77 |
| 89 Agency Uses | | | |
| 8900 AGENCY FUNDS RELEASED | 0.00 | 1,124,195.00 | -1,124,195.00 |
| 89 Agency Uses | 0.00 | 1,124,195.00 | -1,124,195.00 |
| Total Expense | 6,849,863.30 | 2,900,802.61 | 3,949,060.69 |
| 8142420 RCD: TAHOE RESOURCE | 1,513,588.86 | 1,513,209.17 | 2,882,498.08 |
| | | | |
| Report Total | | | |
| · | D 210 152 24 | 1 207 502 44 | 6 024 550 77 |
| Total Revenue | | 1,387,593.44 | 6,831,558,77 |
| Total Expense | 6,849,863.30 | 2,900,802.61 | 3,949,060.69 |
| | 1,369,288.91 | ÷1,513,209.17 | 2,882,498.08 |

2:51 PM 06/10/20

Tahoe Resource Conservation District Reconciliation Summary 0101 · EDC, Period Ending 05/31/2020

| | May 31, 20 | |
|---|------------|----------|
| Beginning Balance Cleared Transactions | 379.69 | |
| Deposits and Credits - 2 items | 2,940.20 | 2) (|
| Total Cleared Transactions | 2,940.20 | 30/1/20 |
| Cleared Balance | 3,319.89 | 1111 |
| Register Balance as of 05/31/2020 | 3,319.89 | 01, |
| Ending Balance | 3,319.89 | 10/18/20 |
| | | G. |

2:52 PM 06/10/20

Tahoe Resource Conservation District Reconciliation Detail

0101 · EDC, Period Ending 05/31/2020

| Туре | Date | Num | Name | Cir | Amount | Balance |
|--------------------|---------------------|-----|------|-----|----------|----------|
| Beginning Baland | e | | | | | 379.69 |
| Cleared Tra | nsactions | | | | | |
| Deposits | and Credits - 2 ite | ems | | | | |
| Deposit | 04/06/2020 | | | X | 2,865.09 | 2,865.09 |
| Deposit | 05/07/2020 | | | Х | 75.11 | 2,940.20 |
| Total Dep | osits and Credits | | | | 2,940.20 | 2,940.20 |
| Total Cleare | d Transactions | | | | 2,940.20 | 2,940.20 |
| Cleared Balance | | | | | 2,940.20 | 3,319.89 |
| Register Balance a | s of 05/31/2020 | | | | 2,940.20 | 3,319.89 |
| Ending Balance | | | | | 2,940.20 | 3,319.89 |

General Ledger

| | Debit | Credit | Balance |
|--|--------------------|--------------|--------------------|
| 81420420 TAHOE RESOURCE CNSRVTN DIST | | | |
| ASSETS | | | |
| 100 EQUITY IN POOLED CASH | | | |
| 5/1/2020 BEGINNING BALANCE | 3,276,253,15 | 3,275,873,46 | 379.69 |
| 5/4/2020 GNI 202011 497 | 260.14 | 0.00 | 639,83 |
| 5/6/2020 GNI 202011 671 | 2,98 | 0.00 | 642.81 |
| 5/6/2020 GNI 202011 682 5/6/2020 GNI 202011 688 | 1.79 | 0.00 | 644,60 |
| 5/6/2020 GNI 202011 689 | 320,04 2,276.57 | 0.00 | 964.64 3,241.21 |
| 5/6/2020 GNI 202011 690 | 0.00 | 0.04 | 3,241.17 |
| 5/6/2020 GNI 202011 691 | 3.61 | 0.00 | 3,244,78 |
| 5/7/2020 GEN 202011 496 | 75.11 | 0.00 | 3,319,89 |
| 100 EQUITY IN POOLED CASH | 3,279,193.39 | 3,275,873.50 | 3,319.89 |
| 102 IMPREST (PETTY) CASH | | | |
| 5/1/2020 BEGINNING BALANCE | 250.00 | 250.00 | 0.00 |
| 102 IMPREST (PETTY) CASH | 250.00 | 250.00 | 0.00 |
| 110 ACCOUNTS RECEIVABLE | | ~ | |
| | | | |
| 5/1/2020 BEGINNING BALANCE | 215,207.81 | 215,207.81 | 0.00 |
| 110 ACCOUNTS RECEIVABLE | 215,207.81 | 215,207.81 | 0.00 |
| 132 DUE FROM: OTHER GOVERNMENTS | | | |
| 5/1/2020 BEGINNING BALANCE | 368,962.41 | 368,962.41 | 0.00 |
| 132 DUE FROM: OTHER GOVERNMENTS | S 368,962.41 | 368,962.41 | 0.00 |
| 143 PREPAID EXPENSES | | | |
| 5/1/2020 BEGINNING BALANCE | 19,899.83 | 19,899.83 | 0.00 |
| 143 PREPAID EXPENSES | 19,899.83 | 19,899.83 | 0.00 |
| 164 EQUIPMENT | | , | |
| | | | |
| 5/1/2020 BEGINNING BALANCE | 35,007,59 | 35,007.59 | 0.00 |
| 164 EQUIPMENT | 35,007.59 | 35,007.59 | 0.00 |
| 165 ACCUM DEPR: EQUIPMENT | | | |
| 5/1/2020 BEGINNING BALANCE | 11,307.72 | 11,307-72 | 0,00 |
| 165 ACCUM DEPR: EQUIPMENT | 11,307,72 | 11,307.72 | 0.00 |
| ASSE | TS 3,929,828.75 | 3,926,508.86 | 3,319.89 |
| LIABILITIES | | .,, | 3,3 . 3 . 3 |
| | | , | |
| 201 VOUCHERS PAYABLE | | | |
| 5/1/2020 BEGINNING BALANCE | 2,210,166.71 | 2,210,166,71 | 0,00 |
| 201 VOUCHERS PAYABLE | 2,210,166.71 | 2,210,166.71 | 0.00 |
| 207 SALARIES & BENEFITS PAYABLE | | | |
| 5/1/2020 BEGINNING BALANCE | 56,277.10 | 56,277.10 | 0.00 |
| 207 SALARIES & BENEFITS PAYABLE | | 56,277.10 | 0.00 |
| ZU/ SALAKIES & BENEFITS PAYABLE | E 56,277.10 | 56,277.10 | 0.00 |

Printed 6/1/2020 10:22:59 AM

8142420 - 8142420 GENERAL FUND

General Ledger

| | | Debit | Credit | Balance |
|----------------------------------|--------------------------------------|--------------------|-----------------------|--------------------------------|
| 210 AP RETAINAGE PAYABLE | | | T | |
| 5/1/2020 BEGINNING BALANCE | | 4.38 | 4.38 | 0.00 |
| | 210 AP RETAINAGE PAYABLE | 4.38 | 4.38 | 0.00 |
| | LIABILITIES | 2,266,448,19 | 2,266,448.19 | 0:00 |
| FUND BALANCE | | | | |
| 313 FND BAL: RSVD IMPREST CAS | SH | | | |
| 5/1/2020 BEGINNING BALANCE | | 250,00 | 250,00 | 0.00 |
| | 313 FND BAL: RSVD IMPREST CASH | 250.00 | 250.00 | 0.00 |
| 350 FND BAL: UNRSVD UNDESIGN | NATED | | 1 | |
| 5/1/2020 BEGINNING BALANCE | | 0.00 | 1,513,588.86 | -1,513,588.86 |
| | 350 FND BAL: UNRSVD UNDESIGNATED | 0.00 | 1,513,588.86 | -1,513,588.86 |
| 395 INVESTMENT FIXED ASSETS | | | | |
| 5/1/2020 BEGINNING BALANCE | | 23,699.87 | 23,699.87 | 0.00 |
| 5. 7.2525 | 395 INVESTMENT FIXED ASSETS | 23,699.87 | 23,699.87 | 0.00 |
| 400 BUDGET CLEARING ACCOUN | T | | | |
| 5/1/2020 BEGINNING BALANCE | | 0.00 | 1,369,288.91 | 1,369,288.91 |
| 5. 1/2020 B26.11.11.10 B1.6.11.0 | 400 BUDGET CLEARING ACCOUNT | 0.00 | 1,369,288.91 | -1,369,288.91 |
| 401 ESTIMATED REVENUE | | | | |
| 5/1/2020 BEGINNING BALANCE | | 8,219,152.21 | 0.00 | 8,219,152,21 |
| 3/1/2020 BEGINNING BALANGE | 401 ESTIMATED REVENUE | 8,219,152.21 | 0.00 | 8,219,152.21 |
| 411 ACTUAL REVENUES | | | | |
| 5/1/2020 BEGINNING BALANCE | | 590,529-01 | 1,978,122.45 | -1,387,593.44 |
| 5/4/2020 GNI 202011 497 | | 0.00 | 260.14 | -1,387,853.58 |
| 5/6/2020 GNI 202011 671 | | 0.00 | 2.98 | -1,387,856,56 |
| 5/6/2020 GNI 202011 682 | | 0.00 | 1.79 | -1,387,858.35 |
| 5/6/2020 GNI 202011 688 | | 0.00 | 320.04 | -1,388,178,39 |
| 5/6/2020 GNI 202011 689 | | 0.00 | 2,276.57 | -1,390,454,96 |
| 5/6/2020 GNI 202011 690 | | 0.04 | 0,00 | -1,390,454.92 |
| 5/6/2020 GNI 202011 691 | | 0.00 | 3.61 | -1,390,458.53 |
| 5/7/2020 GEN 202011 496 | 411 ACTUAL REVENUES | 0.00 590,529.05 | 75.11 1,981,062.69 | -1,390,533.64 -1,390,533.64 |
| 420 ORIGINAL BUDGET (APPROP | | | | |
| | 11103.) | 0.00 | 6,849,863.30 | -6,849,863.30 |
| 5/1/2020 BEGINNING BALANCE | 420 ORIGINAL BUDGET (APPROPTNS.) | 0.00 | 6,849,863.30 | -6,849,863:30 |
| 431 EXPENDITURES | TEO ORIGINAL BODGET (AT TROIT 1103.) | 5.50 | | |
| | | 3 031 545 53 | 130,743 91 | 2,900,802.61 |
| 5/1/2020 BEGINNING BALANCE | 431 EXPENDITURES | 3,031,546,52 | 130,743.91 | 2,900,802.61 |
| | FUND BALANCE | 11,865,177.65 | 11,868,497.54 | -3,319.89 |
| | | | | |
| 814204 | 20 TAHOE RESOURCE CNSRVTN DIST | 18,061,454.59 | 18,061,454,59 | 0.00 |

8142420 - 8142420 GENERAL FUND

General Ledger

Summary for the Accounting Period Ended: May 31, 2020

| | Debit | Credit | Balance |
|--------------------------------------|---------------|---------------|---------------|
| 81420420 TAHOE RESOURCE CNSRVTN DIST | | | |
| ASSETS | | | |
| 100 EQUITY IN POOLED CASH | 3,279,193.39 | 3,275,873.50 | 3,319.89 |
| 102 IMPREST (PETTY) CASH | 250.00 | 250,00 | 0.00 |
| 110 ACCOUNTS RECEIVABLE | 215,207.81 | 215,207.81 | 0.00 |
| 132 DUE FROM: OTHER GOVERNMENTS | 368,962.41 | 368,962.41 | 0.00 |
| 143 PREPAID EXPENSES | 19,899.83 | 19,899.83 | 0.00 |
| 164 EQUIPMENT | 35,007,59 | 35,007,59 | 0.00 |
| 165 ACCUM DEPR: EQUIPMENT | 11,307.72 | 11,307.72 | 0.00 |
| ASSETS | 3,929,828.75 | 3,926,508.86 | 3,319.89 |
| LIABILITIES | | | |
| 201 VOUCHERS PAYABLE | 2,210,166.71 | 2,210,166.71 | 0.00 |
| 207 SALARIES & BENEFITS PAYABLE | 56,277.10 | 56,277.10 | 0.00 |
| 210 AP RETAINAGE PAYABLE | 4.38 | 4.38 | 0.00 |
| LIABILITIES | 2,266,448.19 | 2,266,448.19 | 0.00 |
| FUND BALANCE | | | |
| 313 FND BAL: RSVD IMPREST CASH | 250.00 | 250.00 | 0.00 |
| 350 FND BAL: UNRSVD UNDESIGNATED | 0.00 | 1,513,588.86 | -1,513,588.86 |
| 395 INVESTMENT FIXED ASSETS | 23,699.87 | 23,699.87 | 0.00 |
| 400 BUDGET CLEARING ACCOUNT | 0.00 | 1,369,288.91 | -1,369,288.91 |
| 401 ESTIMATED REVENUE | 8,219,152.21 | 0.00 | 8,219,152.21 |
| 411 ACTUAL REVENUES | 590,529.05 | 1,981,062.69 | -1,390,533.64 |
| 420 ORIGINAL BUDGET (APPROPTNS.) | 0.00 | 6,849,863.30 | -6,849,863.30 |
| 431 EXPENDITURES | 3,031,546.52 | 130,743.91 | 2,900,802.61 |
| FUND BALANCE | 11,865,177.65 | 11,868,497.54 | -3,319.89 |
| | 10 | | |

8142420 RCD: TAHOE RESOURCE

Details For the Accounting Period ended: May 31, 2020

Printed 6/1/2020 10:23:02 AM

Total Taxes \$2865.09 Total Interest: \$75.11

| | Estimated / Budget | Actual Amount | Balance |
|--|--|--|---------------------|
| 8142420 RCD: TAHOE RESOURCE | | | |
| Revenue | | | |
| 01 Taxes | | | |
| 0100 PROP TAX: CURR SECURED | | | |
| 5/1/2020 BEGINNING BALANCE 5/6/2020 GNI 202011689 14601 1% GENERAL TAX CS-B 5/6/2020 GNI 202011689 14601 1% GENERAL TAX CS-S 5/6/2020 GNI 202011689 14601 1% UNITARY TAX CS-S 0100 PROP TAX: CURR SECURED | 135,000.00 0.00 0.00 0.00 135,000.00 | 76,409.45 11,84 2,210.54 54.19 78,686.02 | \$2276.57 |
| 0110 PROP TAX: CURR UNSECURED | ,00,000 | 7 8/000/02 | 00,010.00 |
| 5/1/2020 BEGINNING BALANCE 5/6/2020 GNI 202011671 14601 1% GENERAL TAX CU-U 0110 PROP TAX: CURR UNSECURED | 0.00 0.00 0.00 | 1,519.06 2,98 1,522.04 | \$2.98 -1,522,04 |
| 0130 PROP TAX: PRIOR UNSECURED | | ,,,,,,,,,,,,,,,,,,,,,,,,,,,,,,,,,,,,,,, | ,,922,0 |
| 5/1/2020 BEGINNING BALANCE 5/6/2020 GNI 202011682 14601 1% GENERAL TAX DU-K 5/6/2020 GNI 202011682 14601 1% GENERAL TAX DU-Y 0130 PROP TAX: PRIOR UNSECURED | 0.00 0.00 0.00 0.00 | 50.47 0.71 0.98 52.16 | \$1.69 |
| 0140 PROP TAX: SUPP CURRENT | 5,65 | 02.10 | 02.10 |
| 5/1/2020 BEGINNING BALANCE 5/6/2020 GNI 202011688 14601 1% GENERAL TAX SUPP SS-C 5/6/2020 GNI 202011688 14601 1% GENERAL TAX SUPP SS-M 5/6/2020 GNI 202011690 14601 1% GENERAL TAX SUPP SU-Q 0140 PROP TAX: SUPP CURRENT | 0.00 0.00 0.00 0.00 0.00 | 1,572.96 318.81 1.23 -0.04 1,892.96 | \$320.00 |
| 0150 PROP TAX: SUPP PRIOR | | | |
| 5/1/2020 BEGINNING BALANCE 5/6/2020 GNI 202011682 14601 1% GENERAL TAX SUPP DU-G 5/6/2020 GNI 202011682 14601 1% GENERAL TAX SUPP DU-X 5/6/2020 GNI 202011691 14601 1% GENERAL TAX SUPP DS-E | 0.00 0.00 0.00 0.00 | 4,786.96 0.06 0.04 2.58 | \$2.68 |
| 0150 PROP TAX: SUPP PRIOR | 0.00 | 4,789 64 | -4,789.64 |
| 01 Taxes | 135,000.00 | 86,942.82 | 48,057.18 |
| 03 Fines & Penalites | | | |
| 0360 PEN & COST DELINQUENT TAXES | | | |
| 5/1/2020 BEGINNING BALANCE 5/6/2020 GNI 202011691 14601 PENALTIES SUPP DS-E | 0.00 | 14 <u>-</u> 68 1.03 | \$1.03 |
| 0360 PEN & COST DELINQUENT TAXES | 0.00 | 15.71 | -15,71 |
| 03 Fines & Penalites | 0.00 | 15.71 | 15.71 |

8142420 RCD: TAHOE RESOURCE

Revenues and Expenditures

| | Estimated / Budget | Actual Amount | Balance |
|---|-----------------------|--------------------------|--------------|
| 04 Rev Use Money/Prop | | | |
| 0400 REV: INTEREST | | | |
| 5/1/2020 BEGINNING BALANCE | 10,000.00 | 9,679.47 | |
| 5/7/2020 GEN INT APR 20 Interest Allocation Entry | 0.00 | 75,11 | |
| 0400 REV: INTEREST | 10,000.00 | 9,754.58 | 245.42 |
| 04 Rev Use Money/Prop | 10,000.00 | 9,754.58 | 245.42 |
| 05 IG Rev - State | | | |
| 0820 ST: HOMEOWNER PROP TAX RELIEF | | | |
| 5/1/2020 BEGINNING BALANCE | 0,00 | 371.63 | \$260.14 |
| 5/4/2020 GNI 202011497 14601 1% HOMEOWNER EXEMPTN 35% | 0,00 | 260.14 | |
| 0820 ST: HOMEOWNER PROP TAX RELIEF | 0,00 | 631.77 | -631.77 |
| 0880 ST: OTHER | | | |
| 5/1/2020 BEGINNING BALANCE | 3,405,535,45 | 0.00 | 0.405.505.45 |
| 0880 ST: OTHER | 3,405,535.45 | 0.00 | 3,405,535.45 |
| 05 IG Rev - State | 3,405,535.45 | 631.77 | 3,404,903.68 |
| 12 Other Gov Agency | | | |
| 1200 REV: OTHER GOVRNMNTL AGENCIES | | | |
| 5/1/2020 BEGINNING BALANCE | 3,155,027.90 | 1,293,188.76 | |
| 1200 REV: OTHER GOVRNMNTL AGENCIES | 3,155,027.90 | 1,293,188.76 | 1,861,839,14 |
| 12 Other Gov Agency | 3,155,027 90 | 1,293,188.76 | 1,861,839.14 |
| 22 Fund Balance | | | |
| 0001 FUND BALANCE | | | |
| 5/1/2020 BEGINNING BALANCE | 1,513,588.86 | 0.00 | |
| 0001 FUND BALANCE | 1,513,588.86 | 0.00 | 1,513,588.86 |
| 22 Fund Balance | 1,513,588.86 | 0.00 | 1,513,588.86 |
| Total Revenue | 8,219,152.21 | 1,390,533.64 | 6,828,618.57 |
| Expense | | | |
| 30 Salaries & Benefits | | | |
| 3000 PERM EMPLYEES / ELECT OFFICIAL | | | |
| 5/1/2020 BEGINNING BALANCE | 2,071,825.28 | 446,493,24 | |
| 3000 PERM EMPLYEES / ELECT OFFICIAL | 2,071,825.28 | 446,493.24 | 1,625,332.04 |
| 3001 TEMPORARY EMPLOYEES | | | |
| 5/1/2020 BEGINNING BALANCE 3001 TEMPORARY EMPLOYEES | 0.00 | 363,852,15 363,852.15 | -363,852.15 |
| 3001 TEMPORARY EMPLOYEES 3002 OVERTIME | 0.00 | 300,002.10 | 100,000,00 |
| 5/1/2020 BEGINNING BALANCE | 0.00 | 18,061.27 | |
| 3002 OVERTIME | 0.00 | 18,061.27 | -18,061.27 |

8142420 RCD: TAHOE RESOURCE

| | Estimated / Budget | Actual Amount | Balance |
|--|-----------------------|------------------|--------------|
| 3004 OTHER COMPENSATION | | | |
| 5/1/2020 BEGINNING BALANCE | 0.00 | 5,208.79 | |
| 3004 OTHER COMPENSATION | 0.00 | 5,208.79 | -5,208.79 |
| 3020 RETIREMENT EMPLOYER SHARE | | | |
| 5/1/2020 BEGINNING BALANCE | 101,097,74 | 65,032.01 | |
| 3020 RETIREMENT EMPLOYER SHARE | 101,097.74 | 65,032.01 | 36,065.73 |
| 3021 O.A.S.D.I. EMPLOYER SHARE | | | |
| 5/1/2020 BEGINNING BALANCE | 75,402,28 | 50,647.98 | |
| 3021 O.A.S.D.I. EMPLOYER SHARE | 75,402.28 | 50,647.98 | 24,754.30 |
| 3022 MEDI CARE EMPLOYER SHARE | | | |
| 5/1/2020 BEGINNING BALANCE | 17,654.34 | 11,845,18 | |
| 3022 MEDI CARE EMPLOYER SHARE | 17,654.34 | 11,845.18 | 5,809.16 |
| 3040 HLTH INS EMPLOYER SHARE | | 1 | |
| 5/1/2020 BEGINNING BALANCE | 82,548,65 | 73,944.40 | 0.004.05 |
| 3040 HLTH INS EMPLOYER SHARE | 82,548.65 | 73,944.40 | 8,604.25 |
| 3041 UNEMPLYMNT INS EMPLOYER SHARE | | | |
| 5/1/2020 BEGINNING BALANCE | 22,566.81 | 8,919.64 | 10.017.17 |
| 3041 UNEMPLYMNT INS EMPLOYER SHARE | 22,566.81 | 8,919.64 | 13,647.17 |
| 3060 WORKERS' COMP EMPLOYER SHARE | | | |
| 5/1/2020 BEGINNING BALANCE 3060 WORKERS' COMP EMPLOYER SHARE | 32,553,00 | 26,457.52 | 6.005.40 |
| 3080 FLEXIBLE BENEFITS | 32,553.00 | 26,457.52 | 6,095,48 |
| | | | |
| 5/1/2020 BEGINNING BALANCE 3080 FLEXIBLE BENEFITS | 6,000.00 | 0.00 | 6,000.00 |
| 30 Salaries & Benefits | 2,409,648.10 | 1,070,462.18 | 1,339,185.92 |
| 40 Services & Supplies | 2,403,048.10 | 1,070,402.10 | 1,339,103.92 |
| 4020 CLOTHING & PERSONAL SUPPLIES | | | |
| 5/1/2020 BEGINNING BALANCE | 0,00 | 1,621-64 | |
| 4020 CLOTHING & PERSONAL SUPPLIES | 0.00 | 1,621.64 | -1,621.64 |
| 4040 TELEPHONE VENDOR PAYMENTS | | | |
| 5/1/2020 BEGINNING BALANCE | 14,129.07 | 6,904.68 | |
| 4040 TELEPHONE VENDOR PAYMENTS | 14,129,07 | 6,904.68 | 7,224.39 |
| 4060 FOOD AND FOOD PRODUCTS | | | |
| 5/1/2020 BEGINNING BALANCE | 1,250.00 | 820.33 | |
| 4060 FOOD AND FOOD PRODUCTS | 1,250.00 | 820.33 | 429.67 |
| 4082 HOUSEHOLD EXP: OTHER | | | |
| 5/1/2020 BEGINNING BALANCE | 0.00 | 25.08 | |
| 4082 HOUSEHOLD EXP: OTHER | 0.00 | 25.08 | -25.08 |

8142420 RCD: TAHOE RESOURCE

Revenues and Expenditures

| | Estimated / Budget | Actual Amount | Balance |
|---|------------------------|----------------------|-----------|
| 4085 REFUSE DISPOSAL | | | |
| 5/1/2020 BEGINNING BALANCE | 250.00 | 24.25 | |
| 4085 REFUSE DISPOSAL | 250.00 | 24.25 | 225.75 |
| 4100 INSURANCE: PREMIUM | | | |
| 5/1/2020 BEGINNING BALANCE | 35,908.42 | 25,670,30 | |
| 4100 INSURANCE: PREMIUM | 35,908.42 | 25,670.30 | 10,238.12 |
| 4140 MAINT: EQUIPMENT | | | |
| 5/1/2020 BEGINNING BALANCE | 26,209.50 | 3,431.81 | |
| 4140 MAINT: EQUIPMENT | 26,209.50 | 3,431.81 | 22,777.69 |
| 4160 VEH MAINT: SERVICE CONTRACT | | | |
| 5/1/2020 BEGINNING BALANCE | 0,00 | 89.09 | |
| 4160 VEH MAINT: SERVICE CONTRACT | 0.00 | 89.09 | 89.09 |
| 4161 VEH MAINT: PARTS DIRECT CHARGE | | | |
| 5/1/2020 BEGINNING BALANCE | 0.00 | 887.53 | |
| 4161 VEH MAINT: PARTS DIRECT CHARGE | 0.00 | 887.53 | -887.53 |
| 4162 VEH MAINT: SUPPLIES | | ľ | |
| 5/1/2020 BEGINNING BALANCE | 9,618,13 | 49,54 | 0.500.50 |
| 4162 VEH MAINT: SUPPLIES | 9,618,13 | 49.54 | 9,568.59 |
| 4220 MEMBERSHIPS | | | |
| 5/1/2020 BEGINNING BALANCE | 7,500.00 | 7,625.21 | 100.01 |
| 4220 MEMBERSHIPS | 7,500.00 | 7,625.21 | =125.21 |
| 4240 MISC: EXPENSE | | | |
| 5/1/2020 BEGINNING BALANCE | 43,677,25 | 14.22 | 42.002.02 |
| 4240 MISC: EXPENSE | 43,677.25 | 14.22 | 43,663.03 |
| 4260 OFFICE EXPENSE | | | |
| 5/1/2020 BEGINNING BALANCE | 13,923.13 | 3,130.04 | 40 702 00 |
| 4260 OFFICE EXPENSE | 13,923.13 | 3,130.04 | 10,793.09 |
| 4261 POSTAGE | | | |
| 5/1/2020 BEGINNING BALANCE | 9,209.45 | 418.79 | 8,790.66 |
| 4261 POSTAGE | 9,209,45 | 418.79 | 0,790.00 |
| 4266 PRINTING SERVICES | | | |
| 5/1/2020 BEGINNING BALANCE | 17,523,40 | 7,369.81 7,369.81 | 10,153.59 |
| 4266 PRINTING SERVICES | 17,523.40 | 7,309,61 | 10,155.55 |
| 4300 PROFESSIONAL & SPECIAL SRVS | | | |
| 5/1/2020 BEGINNING BALANCE | 46,800.00 46,800.00 | 22,810.00 | 23,990.00 |
| 4300 PROFESSIONAL & SPECIAL SRVS | 40,000.00 | 22,010.00 | 23,330,00 |
| 4304 AGENCY ADMINISTRATION FEE | . 1 | | |
| 5/1/2020 BEGINNING BALANCE 4304 AGENCY ADMINISTRATION FEE | 0.00 | 1,042.79 | -1,042,79 |

8142420 RCD: TAHOE RESOURCE

| | Estimated / Budget | Actual Amount | Balance |
|---|--|--------------------------|--------------|
| 4305 AUDIT & ACCOUNTING SERVICES | | Ï | |
| 5/1/2020 BEGINNING BALANCE | 17,000,00 | 700,00 | |
| 4305 AUDIT & ACCOUNTING SERVICES | 17,000.00 | 700.00 | 16,300,00 |
| 4313 LEGAL SERVICES | | | |
| 5/1/2020 BEGINNING BALANCE | 33,661.00 | 2,937.12 | |
| 4313 LEGAL SERVICES | 33,661.00 | 2,937,12 | 30,723,88 |
| 4400 PUBLICATION & LEGAL NOTICES | | | |
| 5/1/2020 BEGINNING BALANCE | 1,600.00 | 8,163.18 | |
| 4400 PUBLICATION & LEGAL NOTICES | 1,600.00 | 8,163.18 | -6,563.18 |
| 4420 RENT & LEASE: EQUIPMENT | | | |
| 5/1/2020 BEGINNING BALANCE | 8,172.06 | 3,977.81 | |
| 4420 RENT & LEASE: EQUIPMENT | 8,172.06 | 3,977,81 | 4,194,25 |
| 4440 RENT & LEASE: BUILD & IMPRV | | | |
| 5/1/2020 BEGINNING BALANCE | 59,000,00 | 33,787.87 | |
| 4440 RENT & LEASE: BUILD & IMPRV | 59,000.00 | 33,787,87 | 25,212.13 |
| 4462 EQUIP: COMPUTER | | | |
| 5/1/2020 BEGINNING BALANCE | 0.00 | 2,188.04 | |
| 4462 EQUIP: COMPUTER | 0.00 | 2,188.04 | -2,188.04 |
| 4500 SPECIAL DEPT EXPENSE | ,,,,,,,,,,,,,,,,,,,,,,,,,,,,,,,,,,,,,, | | |
| 5/1/2020 BEGINNING BALANCE | 235,355.37 | 119,439,18 | 115 010 10 |
| 4500 SPECIAL DEPT EXPENSE | 235,355.37 | 119,439.18 | 115,916.19 |
| 4501 SPECIAL PROJECTS | | | |
| 5/1/2020 BEGINNING BALANCE 4501 SPECIAL PROJECTS | 3,755,817.51 3,755,817.51 | 428,060.65 428,060.65 | 3,327,756,86 |
| 4502 EDUCATIONAL MATERIALS | 3,755,617,51 | 428,000.03 | 3,327,730,00 |
| | | | |
| 5/1/2020 BEGINNING BALANCE 4502 EDUCATIONAL MATERIALS | 40,063.00 | 5,942.54 | 34,120.46 |
| 4504 EDUCATIONAL TRAIN: DIRECTORS | 10,000.00 | 3,342.04 | 34,120,40 |
| 5/1/2020 BEGINNING BALANCE | 2,000,00 | 0.00 | |
| 4504 EDUCATIONAL TRAIN: DIRECTORS | 2,000.00 | 0.00 | 2,000.00 |
| 4538 SOFTWARE | -, | .,,. | _, |
| 5/1/2020 BEGINNING BALANCE | 2,325,00 | 194.94 | |
| 4538 SOFTWARE | 2,325.00 | 194.94 | 2,130.06 |
| 4600 TRANSPORTATION (NO OVERNT) | | | |
| 5/1/2020 BEGINNING BALANCE | 8,200.43 | 497.33 | |
| 4600 TRANSPORTATION (NO OVERNT) | 8,200.43 | 497.33 | 7,703.10 |
| 4602 MILGE: EMPLOY AUTO (NO OVERNT) | | ~~ | |
| 5/1/2020 BEGINNING BALANCE | 12,860.85 | 2,208.84 | |
| 4602 MILGE: EMPLOY AUTO (NO OVERNT) | 12,860,85 | 2,208.84 | 10,652,01 |

8142420 RCD: TAHOE RESOURCE

Revenues and Expenditures

| | Estimated / Budget | Actual Amount | Balance |
|------------------------------------|-----------------------|----------------------|---------------|
| 4606 FUEL PURCHASES (NO OVERNT) | | | |
| 5/1/2020 BEGINNING BALANCE | 23,322.88 | 7,907.34 | |
| 4606 FUEL PURCHASES (NO OVERNT) | 23,322.88 | 7,907,34 | 15,415.54 |
| 4607 BULK FUEL (CNTY CONTRACT) | | | |
| 5/1/2020 BEGINNING BALANCE | 0.00 | 26.27 | |
| 4607 BULK FUEL (CNTY CONTRACT) | 0.00 | 26.27 | -26.27 |
| 4609 STAFF DEVELOPMENT (NO OVERNT) | | | |
| 5/1/2020 BEGINNING BALANCE | 14,838,75 | 737.11 | |
| 4609 STAFF DEVELOPMENT (NO OVERNT) | 14,838.75 | 737.11 | 14,101,64 |
| 4620 UTILITIES | | | |
| 5/1/2020 BEGINNING BALANCE | 0.00 | 135.79 | |
| 4620 UTILITIES | 0.00 | 135,79 | -135.79 |
| 4650 OVERNIGHT TRVL: REGISTRATION | | | |
| 5/1/2020 BEGINNING BALANCE | 0.00 | 1,304.00 | |
| 4650 OVERNIGHT TRVL: REGISTRATION | 0.00 | 1,304.00 | =1,304.00 |
| 4656 OVERNIGHT TRVL: HOTEL | | | |
| 5/1/2020 BEGINNING BALANCE | 0.00 | 729.76 | -729.76 |
| 4656 OVERNIGHT TRVL: HOTEL | 0.00 | 729,76 | -129.70 |
| 4700 UTILITIES | | | |
| 5/1/2020 BEGINNING BALANCE | 0.00 | 5,272.55 5,272.55 | -5,272.55 |
| 4700 UTILITIES | 0.00 | | 3,734,069.77 |
| 40 Services & Supplies | 4,440,215.20 | 706,145.43 | 3,734,009.77 |
| 89 Agency Uses | | | |
| 8900 AGENCY FUNDS RELEASED | | | |
| 5/1/2020 BEGINNING BALANCE | 0.00 | 1,124,195,00 | 1 124 105 00 |
| 8900 AGENCY FUNDS RELEASED | 0.00 | 1,124,195.00 | -1,124,195.00 |
| 89 Agency Uses | 0.00 | 1,124,195.00 | -1,124,195.00 |
| Total Expense | 6,849,863.30 | 2,900,802.61 | 3,949,060.69 |
| 8142420 RCD: TAHOE RESOURCE | 1,369,288.91 | -1,510,268,97 | 2,879,557.88 |
| | | | |
| Report Total | | | |
| Total Revenue | 8,219,152.21 | 1,390,533.64 | 6,828,618.57 |
| Total Expense | 6,849,863,30 | 2,900,802.61 | 3,949,060.69 |
| | 1,369,288.91 | ≆1,510,268.97 | 2,879,557.88 |

8142420 RCD: TAHOE RESOURCE

Summary For the Month ended: May 31, 2020

| | Estimated / Budget | Actual Amount | Balance |
|-------------------------------------|-----------------------|------------------|--------------|
| 8142420 RCD: TAHOE RESOURCE | | | |
| Revenue | | | |
| 01 Taxes | | | |
| 0100 PROP TAX: CURR SECURED | 135,000.00 | 78,686.02 | 56,313,98 |
| 0110 PROP TAX: CURR UNSECURED | 0.00 | 1,522,04 | -1,522.04 |
| 0130 PROP TAX: PRIOR UNSECURED | 0.00 | 52,16 | -52.16 |
| 0140 PROP TAX: SUPP CURRENT | 0.00 | 1,892.96 | -1,892.96 |
| 0150 PROP TAX: SUPP PRIOR | 0.00 | 4,789,64 | -4,789,64 |
| 01 Taxes | 135,000,00 | 86,942,82 | 48,057.18 |
| 03 Fines & Penalites | | | |
| 0360 PEN & COST DELINQUENT TAXES | 0.00 | 15.71 | ±15.71 |
| 03 Fines & Penalites | 0.00 | 15.71 | -15.71 |
| 04 Rev Use Money/Prop | | | |
| 0400 REV: INTEREST | 10,000.00 | 9,754.58 | 245,42 |
| 04 Rev Use Money/Prop | 10,000.00 | 9,754.58 | 245.42 |
| 05 IG Rev - State | | | |
| 0820 ST: HOMEOWNER PROP TAX RELIEF | 0.00 | 631,77 | -631,77 |
| 0880 ST: OTHER | 3,405,535.45 | 0,00 | 3,405,535.45 |
| 05 IG Rev - State | 3,405,535 45 | 631.77 | 3,404,903.68 |
| 12 Other Gov Agency | | | |
| 1200 REV: OTHER GOVRNMNTL AGENCIES | 3,155,027.90 | 1,293,188.76 | 1,861,839.14 |
| 12 Other Gov Agency | 3,155,027.90 | 1,293,188.76 | 1,861,839.14 |
| 22 Fund Balance | | | |
| 0001 FUND BALANCE | 1,513,588.86 | 0.00 | 1,513,588.86 |
| 22 Fund Balance | 1,513,588.86 | 0.00 | 1,513,588.86 |
| Total Revenue | 8,219,152.21 | 1,390,533.64 | 6,828,618,57 |
| Expense | | | |
| 30 Salaries & Benefits | | | |
| 3000 PERM EMPLYEES / ELECT OFFICIAL | 2,071,825,28 | 446,493,24 | 1,625,332.04 |
| 3001 TEMPORARY EMPLOYEES | 0.00 | 363,852.15 | -363,852.15 |
| 3002 OVERTIME | 0.00 | 18,061,27 | -18,061,27 |
| 3004 OTHER COMPENSATION | 0,00 | 5,208.79 | -5,208.79 |

8142420 RCD: TAHOE RESOURCE

Revenues and Expenditures

Summary For the Month ended: May 31, 2020

| | Estimated / Budget | Actual Amount | Balance |
|-------------------------------------|-----------------------|------------------|--------------|
| 3020 RETIREMENT EMPLOYER SHARE | 101,097.74 | 65,032.01 | 36,065.73 |
| 3021 O.A.S.D.I. EMPLOYER SHARE | 75,402.28 | 50,647.98 | 24,754.30 |
| 3022 MEDI CARE EMPLOYER SHARE | 17,654,34 | 11,845.18 | 5,809.16 |
| 3040 HLTH INS EMPLOYER SHARE | 82,548.65 | 73,944.40 | 8,604.25 |
| 3041 UNEMPLYMNT INS EMPLOYER SHARE | 22,566.81 | 8,919.64 | 13,647.17 |
| 3060 WORKERS' COMP EMPLOYER SHARE | 32,553.00 | 26,457.52 | 6,095.48 |
| 3080 FLEXIBLE BENEFITS | 6,000.00 | 0.00 | 6,000_00 |
| 30 Salaries & Benefits | 2,409,648.10 | 1,070,462 18 | 1,339,185.92 |
| 40 Services & Supplies | | | |
| 4020 CLOTHING & PERSONAL SUPPLIES | 0.00 | 1,621.64 | -1,621,64 |
| 4040 TELEPHONE VENDOR PAYMENTS | 14,129.07 | 6,904.68 | 7,224.39 |
| 4060 FOOD AND FOOD PRODUCTS | 1,250,00 | 820.33 | 429.67 |
| 4082 HOUSEHOLD EXP: OTHER | 0.00 | 25.08 | -25.08 |
| 4085 REFUSE DISPOSAL | 250.00 | 24.25 | 225.75 |
| 4100 INSURANCE: PREMIUM | 35,908.42 | 25,670,30 | 10,238.12 |
| 4140 MAINT: EQUIPMENT | 26,209.50 | 3,431.81 | 22,777.69 |
| 4160 VEH MAINT: SERVICE CONTRACT | 0.00 | 89.09 | -89.09 |
| 4161 VEH MAINT: PARTS DIRECT CHARGE | 0.00 | 887.53 | -887.53 |
| 4162 VEH MAINT: SUPPLIES | 9,618.13 | 49.54 | 9,568.59 |
| 4220 MEMBERSHIPS | 7,500.00 | 7,625.21 | -125.21 |
| 4240 MISC: EXPENSE | 43,677.25 | 14.22 | 43,663.03 |
| 4260 OFFICE EXPENSE | 13,923.13 | 3,130.04 | 10,793.09 |
| 4261 POSTAGE | 9,209.45 | 418.79 | 8,790.66 |
| 4266 PRINTING SERVICES | 17,523.40 | 7,369.81 | 10,153.59 |
| 4300 PROFESSIONAL & SPECIAL SRVS | 46,800.00 | 22,810.00 | 23,990.00 |
| 4304 AGENCY ADMINISTRATION FEE | 0.00 | 1,042.79 | -1,042.79 |
| 4305 AUDIT & ACCOUNTING SERVICES | 17,000.00 | 700,00 | 16,300.00 |
| 4313 LEGAL SERVICES | 33,661.00 | 2,937.12 | 30,723,88 |
| 4400 PUBLICATION & LEGAL NOTICES | 1,600,00 | 8,163.18 | -6,563.18 |
| 4420 RENT & LEASE: EQUIPMENT | 8,172.06 | 3,977.81 | 4,194.25 |
| 4440 RENT & LEASE: BUILD & IMPRV | 59,000.00 | 33,787.87 | 25,212.13 |
| 4462 EQUIP: COMPUTER | 0.00 | 2,188.04 | -2,188.04 |
| 4500 SPECIAL DEPT EXPENSE | 235,355.37 | 119,439.18 | 115,916.19 |
| 4501 SPECIAL PROJECTS | 3,755,817.51 | 428,060.65 | 3,327,756.86 |
| 4502 EDUCATIONAL MATERIALS | 40,063.00 | 5,942.54 | 34,120.46 |
| 4504 EDUCATIONAL TRAIN: DIRECTORS | 2,000.00 | 0.00 | 2,000.00 |
| 4538 SOFTWARE | 2,325.00 | 194.94 | 2,130.06 |

8142420 RCD: TAHOE RESOURCE

Summary For the Month ended: May 31, 2020

| | Estimated / Budget | Actual Amount | Balance |
|-------------------------------------|-----------------------|------------------|---------------|
| 4600 TRANSPORTATION (NO OVERNT) | 8,200.43 | 497.33 | 7,703.10 |
| 4602 MILGE: EMPLOY AUTO (NO OVERNT) | 12,860.85 | 2,208.84 | 10,652.01 |
| 4606 FUEL PURCHASES (NO OVERNT) | 23,322.88 | 7,907.34 | 15,415.54 |
| 4607 BULK FUEL (CNTY CONTRACT) | 0.00 | 26.27 | -26.27 |
| 4609 STAFF DEVELOPMENT (NO OVERNT) | 14,838.75 | 737.11 | 14,101.64 |
| 4620 UTILITIES | 0.00 | 135.79 | -135.79 |
| 4650 OVERNIGHT TRVL: REGISTRATION | 0.00 | 1,304.00 | -1,304.00 |
| 4656 OVERNIGHT TRVL: HOTEL | 0.00 | 729.76 | -729.76 |
| 4700 UTILITIES | 0.00 | 5,272.55 | -5,272.55 |
| 40 Services & Supplies | 4,440,215,20 | 706,145.43 | 3,734,069.77 |
| 89 Agency Uses | | | |
| 8900 AGENCY FUNDS RELEASED | 0.00 | 1,124,195.00 | -1,124,195.00 |
| 89 Agency Uses | 0.00 | 1,124,195.00 | -1,124,195,00 |
| Total Expense | 6,849,863.30 | 2,900,802.61 | 3,949,060.69 |
| 8142420 RCD: TAHOE RESOURCE | 1,369,288.91 | -1,510,268.97 | 2,879,557.88 |
| | | | |
| Report Total | | | |
| Total Revenue | 8,219,152.21 | 1,390,533.64 | 6,828,618.57 |
| Total Expense | 6,849,863.30 | 2,900,802,61 | 3,949,060.69 |
| | 1,369,288.91 | -1,510,268.97 | 2,879,557.88 |

Tahoe Resource Conservation District

Board Meeting Minutes

Tuesday June 9, 2020

Attendees:

District Directors: Carl Ribaudo, President

Shelly Thomsen, Vice President

Harold Singer, Treasurer

Martin Goldberg Jason Burke

District Staff: Nicole Cartwright, Executive Director

Mollie Hurt, Director of Programs

Tori Walton, Director of Finance and Administration Meg Peart, Human Resources/Grant Manager

Andrea Buxton, Program Manager Chris Kilian, Program Manager Andrew Schurr, Program Manager Nicole Shaw, Program Manager

Guests: Dane Wadle, CSDA

I. Call to Order

Vice President Thomsen called the meeting to order at 10:03 a.m. The meeting was held via Zoom Teleconference.

II. Directors' Roll Call

Present: Vice President Thomsen, Treasurer Singer, & Director Burke.

Absent: President Ribaudo, Director Goldberg

*Director Goldberg joined at 10:05am *President Ribaudo joined at 10:49am

III. Changes or Additions to the Agenda

Chris Kilian's staff report was moved to follow the Executive Director's report.

IV. Approval of the Agenda

Motion by Director Burke, Seconded by Treasurer Singer; Vice President Thomsen, Treasurer Singer, Director Goldberg, & Director Burke, voted yes, for approval of the agenda.

XI. Financials

1. Financials through April 2020

Motion by Director Burke, seconded by Treasurer Singer; Vice President Thomsen, Treasurer Singer, Director Goldberg & Director Burke, voted yes, for approval of the financials through April 2020.

2. Invoice Transmittals 54

Motion by Director Goldberg seconded by Director Burke; Vice President Thomsen, Treasurer Singer, Director Goldberg & Director Burke, voted yes, for approval of the invoice transmittals.

XII. NRCS

None

XIII. Consent Agenda

Motion by Treasurer Singer, seconded by Director Burke; Vice President Thomsen, Treasurer Singer, Director Goldberg, & Director Burke, voted yes, to approve the consent agenda.

XIV. Consent Forward

XIV. Reports

1. Executive Director May 2020 No Discussion

Activity Report - Nicole Cartwright

2. Program Manager May 2020

Activity Report - Chris Kilian

- Watercraft Inspection stations limited operations beginning in June
 Chris Kilian gave a general outline of the re-opening process for the watercraft inspection stations.
- 3. Program Manager May 2020

Activity Report - Nicole Shaw

- Tahoe Network virtual events community engagement and outreach No Discussion
- 4. Program Manager May 2020

Activity Report – Andrea Buxton

- Pavement improvement planning study proposal update
 The revised proposal was submitted to CTC.
- Recommend next steps for the enhanced stormwater resource plan (ESRP)
 The Enhanced SRP was submitted to the CTC. Staff will potentially will be working with EIP working groups to review how to better link performance measures to results chains, in order to better asses program effectiveness.
- 5. Program Manager May 2020

Activity Report – Andrew Schurr

- Continuation of Johnson Meadow management operations under COVID-19
 No Discussion
- Transition of in person to digital outreach for Johnson Meadow Restoration Phase 1 Planning

No Discussion

XIV. New Business

1. California Special District Association (CSDA) Special Districts Provide Essential Services Act support request and general update

Motion by Director Burke, seconded by Director Goldberg; Vice President Thomsen, Treasurer Singer, Director Goldberg and Director Burk, voted yes, to support the CSDA Special Districts Provide Essential Services Act.

2. Tahoe RCD FY 20/21 Annual Budget

No action taken. Item will be brought back to special board meeting on June 23, 2020.

XIV. Old Business

None

XIV. Closing Statements

• President Ribuado reassured District staff that budget cuts are happening everywhere and that they are not alone in this exercise. District staff should look at this situation in an opportunistic way.

XIV. Adjournment

| Motion by President Ribaudo, seconded by Trea Thomsen, Treasurer Singer, Director Goldberg a 11:57 a.m. | nd Director Burke, voted to adjourn at approximately |
|---|--|
| Carl Ribaudo, President | Tori Walton, Executive Assistant |

Tahoe Resource Conservation District

Special Board Meeting Minutes

Tuesday June 23, 2020

Attendees:

District Directors: Carl Ribaudo, President

Shelly Thomsen, Vice President

Harold Singer, Treasurer Jason Burke, Director

District Staff: Nicole Cartwright, Executive Director

Mollie Hurt, Director of Programs

Tori Walton, Director of Finance and Administration Meg Peart, Human Resources Manager/Grant Manager

Andrea Buxton, Program Manager Chris Kilian, Program Manager Nicole Shaw, Program Manager Andrew Schurr, Program Manager

I. Call to Order

President Ribaudo called the meeting to order at 10:05 a.m. The meeting was held via Zoom teleconference.

II. Directors' Roll Call

Present: President Ribaudo, Vice President Thomsen, Treasurer Singer, and Director Burke.

Absent: Director Goldberg

III. Changes or Additions to the Agenda

None

IV. Approval of the Agenda

Motion by Director Burke, Seconded by Vice President Thomsen; President Ribaudo, Vice President Thomsen, Treasurer Singer and Director Burke, voted yes, for approval of the agenda.

V. New Business

1. Tahoe RCD FY 20/21 Annual Budget

Motion by Vice President Thomsen, seconded by Director Burke; President Ribaudo, Vice President Thomsen and Director Burke voted yes, to approve the Tahoe RCD FY 20/21 Annual Budget option #2. Treasurer Singer voted no.

Request for allocation of \$10,000.00 from District Savings to pay for Tahoe RCD ADA website compliance

Motion by Director Burke, seconded by Vice President Thomsen, President Ribaudo, Vice President Thomsen, Treasurer Singer, and Director Burke, voted yes, to approve the request

to allocate \$10,000.00 from District Savings to pay for the Tahoe RCD ADA website compliance.

| VI. Adjournmen | t |
|----------------|---|
|----------------|---|

| Motion by Director Burke, seconded by Treasure Treasurer Singer, and Director Burke voted to ad | r Singer; President Ribaudo, Vice President Thomsen, journ at approximately 11:03 am. |
|---|---|
| | |
| Carl Ribaudo, President | Tori Walton, Executive Assistant |



Date: July 8, 2020

To: Tahoe RCD Board of Directors

From: Nicole Cartwright, Executive Director

June 2020 Staff Report

Recommendation:

It is recommended the Board read and file this staff report.

COVID-19 Response and Organizational Update

Tahoe RCD continues to respond, plan, and react to the constant changes related to the COVID-19 pandemic. Most staff are continuing to work from home, but office and vehicle use has increased with the start of the field season. Staff developed a specific COVID safety protocol for outreach as an addendum to the overall protocol.

Tahoe Conservation Partnership/Joint Powers Agreement – Field Crews

Tahoe RCD and the California Tahoe Conservancy have been meeting regularly to discuss the potential scenarios and contingency plans for the 2020 field season. On May 14th we decided to hire on a reduced workforce to safely accommodate social distancing, transportation limitations and priority project. The full forestry crew (5) and a reduced land management crew (2) started on June 1st. On June 18th, the potential to hire additional land management crew members and a restoration crew was discussed. It was determined that to ensure safety, only 3 additional members would be brought on with no additional hires for the remainder of the season. This allows us to have 10 of the expected 16 positions filled.

Special Projects

Polaris Creek Feasibility Study Project

The final report is complete and available here: https://tahoercd.org/pomin-park-polaris-creek-project/

Website Redesign and ADA Compliance

Tahoe RCD received 13 proposals on June 19th for the redesign of our website. Staff reviewed all proposals and interviews were schedule for July for the top four proposals.

Outreach and Partnership Development with Public and Private Partners

Here is a summary of interactions with partners and working groups in *June:*

- Met with Danielle Hughes of TTD to discuss potential next steps with the hazard mitigation plan and potential funding.
- Met with Chris Mertens & Scott Carroll from CTC to discuss future funding for Polaris Creek Restoration.
- Met with TRPA staff to discuss our potential involvement in the update of the EIP Performance Measures using the technique created for stormwater.

- Met with Danny from NRCS to discuss future funding and cooperative agreements with the current agreement for office space sunsetting.
- Met with TRPA and CTC to discuss next steps for the potential use of asset lands in Meyers for a permanent boat inspection station and employee housing.

Funding

Secured

None at this time

Submitted/In Progress

Stimulus drill projects to California Tahoe Conservancy and Tahoe Alliance – included JM design, Polaris Creek planning, AIS prevention and control, stormwater infrastructure maintenance program, pavement condition continuation, land management needs for JM, forest management plan for JM, invasive fish control.

Rejected

Staff submitted to CARCD for COVID-19 project funds to support the Tahoe Take Care outreach campaign, but the proposal was denied.

Partnerships/Collaborations

<u>California Tahoe Alliance</u> – The Alliance is working on a priority list for EIP and potential stimulus funding from State (overlap with Conservancy) and Federal funding. The Alliance agreed upon a set of metrics to rank the priority projects. Metrics include funding status, shovel ready, matches state priorities, etc. Our July meeting will be dedicated to a prioritization exercise.

<u>California Association of RCD</u> –Staff attended the final monthly interactive webinar on Diversity, Equity and Inclusion hosted by CARCD and led by the Center for Diversity and the Environment specifically tailored for California RCD District Managers. Tahoe RCD will remain engaged on DEI endeavors with CARCD and ways to incorporate into Tahoe RCD operations and culture. SAVE THE DATE: CARCD will be hosting their annual conference virtually, November 12- 24, 2020.

Financial Implications: None at this time

Attachments: None at this time



Date: July 7, 2020

To: Tahoe RCD Board of Directors

From: Nicole Shaw - Landscape Conservation Program Manager

June 2020 Staff Report

Recommendation:

It is recommended the Board read and file this staff report.

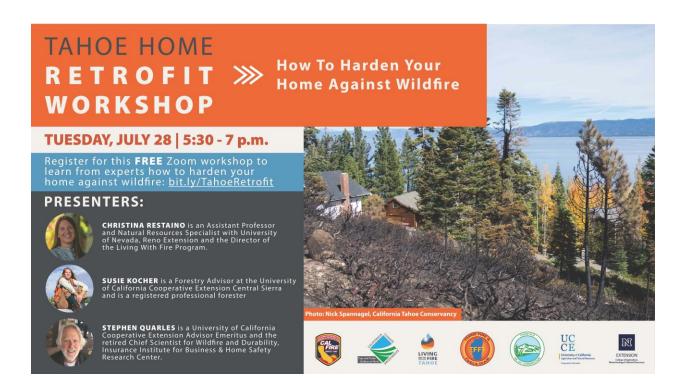
Programs and Projects

Landscape Conservation

Tahoe Network of Fire Adapted Communities

FAC program staff facilitated two successful virtual community outreach and engagement events, kicking off with a Tahoe Fund-sponsored free screening of the documentary, *Wilder Than Wild*, hosted by the Tahoe Art Haus and Cinema with a virtual Q&A with Chief Schwartz (North Tahoe FPD), Forest Schafer (California Tahoe Conservancy), and the film maker on June 11th. During the free screening period the film was viewed by over 1,100 people. Approximately 40 viewers joined the subsequent panel discussion. A Neighborhood Leader Meet and Greet event was hosted by FAC staff virtually on June 16th. Staff were joined by 39 new or interested neighborhood leaders and fire district representatives from around the Basin. The event featured presentations and break-out discussion Zoom 'rooms.' Live feedback was very positive and there were multiple requests for more similar events and trainings specifically for neighborhood leaders.

The final draft version of the *Tahoe Home Retrofit Guide* was distributed for limited pre-review to the fire chiefs at Tahoe Douglas and North Tahoe Fire Protection Districts and a building professional with expertise in each Nevada and California. The next review is anticipated from the Lake Tahoe Regional Fire Chiefs Association in late July, with submission for the peer review publication process to begin in late August at University of Nevada, Reno. The published *Guide* will not be available in print until early 2021, but the workshop deliverables will be met within the grant period (ends 12/31/2020), starting with the virtual workshop for the public on July 28th at 5:30 PM. See flyer below for details.



<u>Financial Implications</u>: none <u>Attachments</u>: none



Date: July 8, 2020

To: Tahoe RCD Board of Directors

From: Chris Kilian - AIS Program Manager

June 2020 Staff Report

Recommendation:

It is recommended the Board read and file this staff report.

Programs and Projects AIS Prevention

Watercraft Inspection Program (WIP)

As state orders across the country were relaxed to allow for more activity, a phased approach to opening the inspection stations was implemented this month. Three inspection stations (Meyers Spooner and Truckee) were open. Services were prioritized to align, and encourage compliance with, the Health and Safety orders at the time as well as travel restrictions within the basin.

Phase 1A – By appointment only, Meyers and Truckee were open Monday through Thursday for a 2 week period. Spooner was open 1 day each week. Only customers who had vessels registered within the Tahoe basin were eligible to receive and inspection.

Phase 1B – Continuing with the appointment system, Phase 1B included all three stations open 4 days a week. Only customers who were eligible for phase 1A and those who could verify they had a Tahoe Only sticker in the past were eligible.

Phase 2 – Beginning June 26th, all visitors were eligible to schedule an inspection using the appointment system. The appointment system will remain for the duration of the season, or until COVID restrictions are further relaxed with the exception of July 1 through July 5 which will be first-come, first-served as normal.

Because of the backlog of uninspected vessels due to COVID operational protocols, the period of July 1-July 5 is expected to be extremely busy. Additional staff from TRPA and Tahoe RCD will help with traffic control, education, and compliance with COVID operational protocols. Masks will be required by staff and customers at every station.

Onboarding has proven to be difficult. Concerns for health and competition with higher than normal unemployment compensation are the top reasons provided by applicants. The condensed time period to re-hire a new crew (previously completed in March) was also a contributor. Program staff continue to onboard and prepare equipment and permits to open the Alpine inspection station. In addition, Tahoe RCD will begin to increase capacity at all stations in July as new staff become more capable.

Inspections & Decontaminations for June, 2020:

- 611 New Tahoe inspections
- 331 Decontaminations (54%)
- 245 inspections at Meyers, 169 at Spooner, and 197 at Truckee

Outreach and Education

• Outreach staff began this month at the Tahoe RCD. Questions and emails are being answered by RCD staff, as well as Jeff Cowen and Tom Boos at the TRPA. The number of hotline calls and emails required the hotline to be redesigned. Messages with all current information were

recorded periodically throughout the month to alert customers of the changes. The option to speak with a representative was removed as the Program lacked the capacity to address all the calls, numbering over 2800 so far this billing period. In addition, for much of the month, information and guidance was unknown or changing frequently so there was limited information to provide.

• Program staff continue to attend AIS Outreach committee meetings.

Additional Group and Partnership Involvement-

• <u>Lake Tahoe Aquatic Invasive Species Coordinating Committee:</u> Tahoe RCD attended and contributed to meetings of the AISCC.

AIS Control

- Preparation of the draft IS/IEC/EA Environmental Review and Permitting for Lake-wide Aquatic Invasive Plant Control continues. An agency draft document was circulated in June. We expect to release the draft document to the public in July.
- Aquatic invasive plant control work is proceeding at infestation sites in California and Nevada, including Tahoe City Dam, Lakeside Marina, Elk Point Marina, Timber Cove Pier, Tahoe Keys Channels, Camp Richardson, Baldwin Beach, and surveillance monitoring at Emerald Bay, General Creek, Fleur du Lac, Sunnyside Marina, Tahoe Vista, Wavoka Estates, and Elk Point Rock Crib
- COVID-19 Response and Planning: Our contractors are implementing an addendum to their Health and Safety Plan to address protection measures for themselves and the others while they perform aquatic invasive plant control work.

Financial Implications: None at this time CEQA Implications: None at this time Attachments: None at this time



Date: July 7, 2020

To: Tahoe RCD Board of Directors

From: Andrew Schurr, Restoration Program Manager

June 2020 Staff Report

Recommendations

It is recommended that the Board read and file this staff report.

Restoration Program

Johnson Meadow Phase 1

Restoration planning is continuing and preparing for initial public outreach in August. The first public site tour will be conducted on the evening of August 12th. The Project Development Team will be meeting following the July Tahoe RCD board meeting to set appropriate policy and protocol in line with District policy and state and local guidance. Other field work has continued and is on schedule.

Johnson Meadow Operations

Management and operations actions in the meadow have continued while accounting for all safety needs and following State of California and local guidelines. Planning for potential public events has continued with a Forest Stewardship Day in partnership with the League to Save Lake Tahoe planed for July 25th in compliance with all appropriate public health and district policy. July field work has been scheduled and homeless encampment clean up has begun using CalRecycle and other grant funds. In an effort to better address issues of illegal camping the Restoration program manager will be attending and assisting to facilitate a multi-jurisdictional meeting with regional land management and law enforcement agencies along with Clean Tahoe and the CTC.

Continued Response to Covid-19

The Restoration Program Manager will continue to monitor the situation and direct actions and planning processes as appropriate in accordance with State, local, and district guidance.

Financial Implications: None at this time. Attachments: None at this time.

CEQA Implications: None at this time.



Date: July 10, 2020

To: Tahoe RCD Board of Directors

From: Nicole Cartwright, Executive Director

Nationwide Plan Updates

Recommendation:

Approve Option 2 for the Nationwide Guaranteed Minimum Interest Rate of the Fixed Annuity Contract and consent to the new investment options to be updated in October 2020.

Discussion:

Tahoe RCD received two notices regarding changes to our optional 457(b) Deferred Compensation Plan. The first notice is asking the District to consider two options that will change the Guaranteed Minimum Interest Rate of the Fixed Annuity contract in our plan. Both options are very similar, however option two offers more flexibility to the participant with an increased exchange and transfer limit from 20% to 40%. The second notice is to improve our investment options by adding three new investment options and directing existing contributions to the new investment classes.

Attachments:

- 1. Nationwide notice on plan changes to the Guaranteed Minimum Interest Rate, received June 8, 2020
- 2. Nationwide notice on changes to the investment options for Tahoe RCD plan, received June 29, 2020

We Do Conservation tahoercd.org



RECEIVED JUN 0 8 2020

Dear Kim Boyd,

RE: TAHOE RESOURCE CONSERVATION DISTRICT CA

IMPORTANT PLAN UPDATES - YOUR ACTION NEEDED

As a mutual company focused on protecting people, businesses and futures with extraordinary care—we recognize that employers and employees are now facing a myriad of financial and psychological challenges responding to COVID-19. Nationwide recognizes these are difficult times and is committed to helping your employees to continue to save with confidence.

Our goal is to help America's workers prepare for and live in retirement. One of the ways we work to achieve this goal is by periodically evaluating our suite of products, tools and resources. These evaluations lead to adjustments which allow for the continued delivery of an *On Your Side®* service experience to you and your participants.

Nationwide is taking steps to change the Guaranteed Minimum Interest Rate of the Fixed Annuity Contract available in your 457(b) Deferred Compensation Plan. As a contract holder, you have options. The following packet includes all the steps required to make the necessary changes to your plan. We ask that you please review the attached information and respond by the requested date of July 16, 2020.

Next Steps

As part of this change, we are asking you to consider the options outlined in the enclosed *Guaranteed Minimum Interest Rate Change: Explanation of Options*. As Plan Sponsor, you have a responsibility to make decisions on behalf of the entire plan regarding products and features available to your plan participants.

Please take time to review the options and sign and return the required documents to Nationwide. If you do not select one of the options provided, new contributions will no longer be accepted to your current Fixed Contract. This includes, but is not limited to, payroll contributions, rollovers, transfers and exchanges. All future contributions will be invested into your plan's Default Investment Alternative Fund.

Questions?

Refer to the enclosed FAQ for more information. If you have additional questions about this change or the options available for the adjustment, please contact our service center at 877-496-1630 or your local Nationwide Retirement Solutions Representative. Our specialists are available Monday through Friday, 8 a.m. to 8 p.m. Eastern time.

Thank you for your partnership as we mutually work to help your participants prepare for and live in retirement.

Sincerely,

Nationwide Retirement Solutions

Nationwide, the Nationwide N and Eagle and Nationwide is on your side are service marks of Nationwide Mutual Insurance Company. © 2020

Nationwide.



Guaranteed Minimum Interest Rate Change: Explanation of Options

Please consider your available options before making a selection on the *Guaranteed Minimum Interest Rate*Change: Options Form (the Options Form). The Options Form and required documents are enclosed. An option will need to be chosen and sent in to prevent your current fixed fund from being closed to future contributions, including rollovers, transfers and exchanges.

1) Option One

Your contract is amended to lower the Guaranteed Minimum Interest Rate annually on the following schedule:

| 2023 | 2024 |
|------|--------|
| | 0.5% |
| 6 | 6 1.0% |

Nationwide commits to limiting the reduction of the Crediting Rate¹ to no more than 0.12% per quarter for the next 12 quarters. The reduction is based on market conditions and investment performance and may be less than 0.12%, which is the maximum per quarter as illustrated in the following table:

| | GMIR | Minimum Gross Crediting Rate | Exchange/Transfer Limit |
|---------|-------|---------------------------------|----------------------------|
| Q1 2021 | 2.50% | 3.38% | 20% annual |
| Q2 2021 | 2.50% | 3.26% | 20% annual |
| Q3 2021 | 2.50% | 3.14% | 20% annual |
| Q4 2021 | 2.50% | 3.02% | 20% annual |
| Q1 2022 | 2.00% | 2.90% | 20% annual |

2) Option Two

The contract is amended to lower the Guaranteed Minimum Interest Rate annually on the same schedule shown in Option One. Additionally, the annual per participant exchange and transfer limit is also increased from 20% to 40%.

Nationwide commits to limiting the reduction of the Crediting Rate¹ to no more than 0.12% for the next 12 quarters. However, because of the increased exchange and transfer limit, the Crediting Rate under this option will be 0.10% less per quarter than under Option One, as illustrated in the following table:

| THE PARTY | GMIR | Minimum Gross Crediting Rate | Exchange/Transfer Limit |
|-----------|-------|---------------------------------|----------------------------|
| Q1 2021 | 2.50% | 3.28% | 40% annual |
| Q2 2021 | 2.50% | 3.16% | 40% annual |
| Q3 2021 | 2.50% | 3.04% | 40% annual |
| Q4 2021 | 2.50% | 2.92% | 40% annual |
| Q1 2022 | 2.00% | 2.80% | 40% annual |

¹The Crediting Rate is the interest rate credited as an annual effective yield as determined by your Fixed Annuity Contract.

What happens if I don't select an Option?

Default If you do not act on any option, you are electing to place future participant allocations into your existing Default Investment Alternative Fund (DIA), or in the most conservative investment option in the plan's core fund line up if a DIA does not exist. Subsequently, if your participants do not elect a new investment to replace the Fixed Annuity Contract option, the DIA will be used for future contributions that would have otherwise been allocated into the Fixed Annuity Contract. Your plan's current fund lineup can be viewed online at www.nrsforu.com/plansponsor. The participants will be notified of the change so that they may have the opportunity to change their allocation.

Important Note: Please see the notice below on how plans that offer ProAccount Managed Account Services, provided by Nationwide Investment Advisors, will be affected by not choosing an option and defaulting.

Important notification concerning ProAccount Managed Account Services and the Guaranteed Minimum Interest Rate Changes

If your plan offers Nationwide ProAccount Managed Account Services, please take a moment to read why your option selection is important to ProAccount balances of your participants. By selecting Options 1 or 2 on the enclosed Options Form, there will be no changes to the participant's allocation within ProAccount and your participants will have no disruption to their managed account services.

However, if you do not act on either option, you are electing to place future participant allocations into your existing Default Investment Alternative Fund (DIA), or in the most conservative investment option in the plan's core fund line up if a DIA does not exist. Your plan will no longer have an active Fixed Annuity Contract and ProAccount will no longer have access to the existing balances of the Fixed Assets that are currently under ProAccount management. The Fixed Assets will be held in the participants' account outside of ProAccount at the 3.5% GMIR and will not be open to new contributions. Those participants with ProAccount will no longer have the Fixed Annuity Contract available in their ProAccount allocation and will be invested in other conservative allocation options available in your plan.

Participants who wish to fully incorporate their Nationwide retirement plan assets in professional management can contact Nationwide to move the assets currently invested in the Fixed Annuity Contract into their ProAccount Portfolio. Plan Level Exchange and Transfer contract features will still apply.

Please contact our service center at 877-496-1630 or your local Nationwide Retirement Solutions Representative if you have any questions. Our specialists are available Monday through Friday, 8 a.m. to 8 p.m. Eastern time.



FAQ: Guaranteed Minimum Interest Rate

What is changing?

We're adjusting the Guaranteed Minimum Interest Rate (GMIR) to ensure we can continue offering current and future participants valuable retirement plan solutions. Accordingly, Nationwide must align with the market and gradually reduce the GMIR in our fixed annuity contracts.

What is a Guaranteed Minimum Interest Rate?

The Guaranteed Minimum Interest Rate is the lowest Crediting Rate that Nationwide will credit to participant accounts under the terms of the contract.

What is a Crediting Rate?

The Crediting Rate is the interest rate credited as an annual effective yield to participants that are invested in the fixed annuity on a daily basis. The Crediting Rate is determined on a quarterly basis by Nationwide and is different than the GMIR.

Why is Nationwide making this change?

As we survey the retirement plans market, we've recognized a need to change a feature of our product suite—the Guaranteed Minimum Interest Rate (GMIR) of the fixed annuity contract available in your plan. Over the past five years, many providers have lowered their GMIRs. During that time, Nationwide did not take any action; however, long-term interest rates are near record lows, creating an interest rate environment in which we can no longer offer an above-market crediting rate.

For the last several years, the industry has operated in a consistently low interest rate environment, which has directly impacted the investment returns available in the market. During this time, Nationwide has continued to provide an above-market crediting rate to participants invested in our fixed contract, but now recognizes the need to adjust the GMIR to allow for more market driven crediting rates.

What is the difference between a Crediting Rate and a GMIR?

While the quarterly Crediting Rate may vary depending on market conditions and investment performance, the GMIR is the minimum interest rate established under the Contract. It is meant to act as a floor, meaning regardless of market conditions or investment performance, participants with assets invested in the Contract will not receive a crediting rate that is lower than the GMIR.

What happens when the crediting rate wants to drop below the GMIR but is limited by the guarantee?

Nationwide's goal is to pay a competitive crediting rate to participants. Reducing the Guaranteed Minimum Interest Rate may not have a direct impact on the crediting rate that is paid to the participant. Even though Nationwide will annually step down the Guaranteed Minimum Interest Rate to 0.50% the crediting rate may change quarterly. And while it may be reduced occasionally due to market conditions or investment performance, it will never drop below the Guaranteed Minimum Interest Rate.

What can I expect from Nationwide?

You can expect Nationwide to continue to offer a competitive crediting rate to your participants. Our goal is to help America's workers prepare for and live in retirement and we will help do this through the products and services that we offer. Nationwide can also provide materials and tools to help communicate this change to affected participants upon request.

What is the exchange and transfer limit under Option 2?

The percentage of the participant's assets invested in the contract which can be exchanged or transferred out of the contract per year will be increased from 20% to 40%, enabling your participants to transfer more money out of their Fixed asset. If the limit is exceeded, no further exchanges or transfers will be permitted until the following year.

When will the change to the GMIR be effective?

The adjustment for any option selected and the default option, if no option is selected, will be effective in January 2021.



KIM BOYD

Page 1 of 1

Date prepared

June 18, 2020

Plan name

TAHOE RESOURCE CONSERVATION

DISTRICT CA

Plan number

0045945001

Questions? Visit us online Call 877-496-1630 www.nrsforu.com

KIM BOYD DIST MGR 870 EMERALD BAY RD STE 108 SOUTH LAKE TAHOE CA 96150-9400 RECEIVED JUN 29 2020

Important information about the investment options in your Plan

Nationwide regularly assesses the current investment options available in the product that you have selected for your Plan. We've identified opportunities to improve our product offering to enhance its competitiveness and simplify investment choices for participants. As a result, we're excited to offer you an updated investment lineup, detailed below.

Plan details

Plan name:

TAHOE RESOURCE CONSERVATION DISTRICT CA

Plan number:

0045945001

What to expect

Subject to your approval, on or about October 16, 2020, the investment options will be updated as indicated on the enclosed insert. Please review this insert carefully.

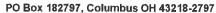
Next steps

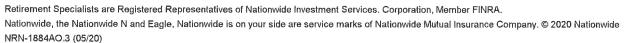
As the Plan Sponsor, it's your decision to determine which investment options are made available in your Plan. If you consent to these changes, no further action is needed and the changes outlined will occur on the date indicated. If you don't wish to accept these changes, please complete the enclosed Opt-Out form and return it to us by July 27, 2020.

NOTE: If you accept, you and your participants can find the updated product offering on the online service center after the effective date of the change. Additionally, Nationwide will notify Plan participants in advance of the effective date of the change. If we receive your Opt-Out form after July 27, 2020, you'll be responsible for notifying the participants the changes won't take place.

We're here to help

If you have any questions or need additional information, contact our solutions center at 877-496-1630. Our specialists are available Monday through Friday, 8 a.m. to 8 p.m. Eastern time.













Investment Lineup Changes

Page 1 of 2

The following investment options will be added to your Plan on approximately October 16, 2020. If your Plan previously deactivated any of these investment options, they will be reactivated and available for investment.

| Investment Addition Name | Ticker |
|---|--------|
| Nationwide Destination 2065 Fund InstI Sv Class | NWATX |
| Parnassus Core Equity Fund Investor Shares | PRBLX |
| Loomis Sayles Limited Term Govt and Agency Fund Class Y | NELYX |

Assets invested in and contributions to the closing investment options will be redirected as follows on approximately October 16, 2020. The closing investment options will no longer be available for investment.

| Assets invested in and contributions to: | | Will be directed to: | | |
|---|--------|---|--------|--|
| Closing Investment Name | Ticker | Replacement Investment Name | Ticker | |
| Neuberger Berman Sustainable Equity Fund Investor Class | NBSRX | Parnassus Core Equity Fund Investor Shares | PRBLX | |
| Invesco Quality Income Fund Class Y | VUSIX | Loomis Sayles Limited Term Govt and Agency Fund Class Y | NELYX | |

Why are we making these changes?

- Nationwide Destination 2065 Fund Institutional Service Class, a new investment option to your plan, is being added as it is part of a target date series that has already been adopted by your plan
- Parnassus Core Equity Fund Investor Shares, a new investment option to your plan, will replace Neuberger Berman Sustainable Equity Fund Investor Class; Neuberger Berman Sustainable Equity Fund Investor Class is being replaced as it is no longer meeting performance criteria
- Loomis Sayles Limited Term Government and Agency Fund Class Y, a new investment option to your plan, will replace Invesco Quality Income Fund Class Y; the replacement fund will complement the other funds in the lineup by providing exposure to the short government category

Investment Lineup Changes

Page 2 of 2

| | Investment Addition: | Assets invested in and contributions to: | Will be directed to: | Assets invested in and contributions to: | Will be directed to: |
|--|---|--|-----------------------------------|--|--|
| Fund Name | Nationwide Destination 2065 Instl Sv ⁵ | Neuberger Berman Sustainable Eq Investor | Parnassus Core Equity Investor | Invesco Quality Income Y | Loomis Sayles Ltd Term Govt and Agency Y |
| Ticker ¹ | NWATX ⁵ | NBSRX | PRBLX | VUSIX | NELYX |
| Share Class | Institutional Service | Investor | Investor | Υ | Υ |
| Morningstar Category | US Fund Target-Date 2060+5 | US Fund Large Blend | US Fund Large Blend | US Fund Intermediate Core Bond | US Fund Short Government |
| 1-Year ² | N/A | -3.77% | 1.58% | 6.36% | 4.83% |
| 3-Year ² | N/A | 4.98% | 9.76% | 3.25% | 2.61% |
| 5-Year ² | N/A | 5.97% | 9.13% | 2.83% | 1.82% |
| 10-Year ² | N/A | 9.41% | 11.28% | 3.40% | 1.98% |
| Since Inception ² | -7.80% | 8.75% | 10.49% | 3.63% | 3.99% |
| Inception Date | 2/28/2020 | 3/16/1994 | 8/31/1992 | 9/25/2006 | 3/31/1994 |
| Gross Prospectus Expense Ratio | 0.68% | 0.86% | 0.86% | 0.61% | 0.55% |
| Expense Waiver ³ | N/A | N/A | N/A | 0.10% | N/A |
| Expense Waiver Type ³ | N/A | N/A | N/A | Contractual | N/A |
| Expense Waiver Expiration ³ | N/A | N/A | N/A | 5/31/2021 | N/A |
| Net Prospectus Expense Ratio | 0.68% | 0.86% | 0.86% | 0.51% | 0.55% |
| Maximum Asset Management Charge | 0.80% | 0.95% | 0.95% | 0.95% | 0.95% |
| Total Net Expenses (maximum) | 1.48% | 1.81% | 1.81% | 1.46% | 1.50% |
| Mutual Fund Service Fee Payments to Nationwide ⁴ | 0.25% | 0.30% | 0.50% | 0.25% | 0.20% |

Both the product informational brochures and underlying fund prospectuses can be obtained by calling 877-849-8282. Before investing, carefully consider the fund's investment objectives, risks, and charges and expenses. The product informational brochure and underlying fund prospectus contain this and other important information. Read the prospectuses carefully before investing.

Retirement Specialists are Registered Representatives of Nationwide Investment Svcs. Corporation, Member FINRA.

Nationwide, the Nationwide N and Eagle, Nationwide is on your side are service marks of Nationwide Mutual Insurance Company, © 2020 Nationwide

NRX-0426AO.0520

¹ Ticker symbols are provided to help you research mutual funds. Pricing and performance data for these funds published in publicly available media, such as newspapers and websites, may be different than what's specific to your Plan.

² Performance data is as of April 30, 2020. Performance data represents past performance and is no guarantee of future results. Investment return and principal value will fluctuate and you may have a gain or loss if your investment option is redirected. Current performance may be higher or lower than the listed data. Returns are net of all fees charged by the fund and represent change in Net Asset Value (NAV) with capital gains and dividends reinvested.

³ Please refer to the prospectus with information about the expense waiver.

A Nationwide may receive service fee payments from mutual funds or their affiliates in connection with certain investment options, Learn more about these payments by visiting your Plan's website.

⁵ The target date is the approximate date when investors plan to start withdrawals. The Funds offer continuous rebalancing over time to become more conservative as investors approach their planned retirement date. The principal value of the Funds are not guaranteed at any time, including the target date.

Nationwide®

Fund Change Opt Out Form

If you do NOT wish to have the indicated changes made to your Plan and wish to retain the investment options currently available, please complete this form and email a copy to RPFundCommunications@nationwide.com or fax to 855-326-8053. Completed forms must be received by July 27, 2020. Please note opting out of changes will decline ALL proposed changes to your Plan.

| 1. Plan Inf | formation | | | |
|----------------------------|---------------------------------|---------------------|--------|-------|
| Plan name: Plan number: | TAHOE RESOURCE CO 0045945001 | NSERVATION DISTRICT | CA | |
| Plan Mailing A | Address: | | | |
| City: | | | State: | Zip: |
| Phone: | | Email Address: | | |
| 2. Opt Out | t & Authorization | | | |
| ☑ I choose to | o opt out of the proposed ch | anges to my Plan. | | |
| Signature: | | | | Date: |
| Printed Name |): | | | |
| 3. Submiss | ion Information | | | |
| Please send th | ne completed form to one o | f the following: | | |
| Fax to: 855-32 | 26-8053 | nwide com | | |



NOTE: If any information on this form has changed, please submit the enclosed Plan Sponsor Contact/Address

Update form in addition to this form.



Nationwide Retirement Solutions

Plan Sponsor Contact & Address Update Form

| Plan Information | |
|--|--------------|
| Plan Name: | Plan Number: |
| Plan Address & Contact Change | |
| Address Change: | |
| Primary Contact Name: | |
| Primary Contact Title: | |
| Telephone Number: | Fax Number: |
| Email Address: | |
| Payroll Contact Change | |
| Payroll Contact Name: | |
| Payroll Contact Title: | |
| Telephone Number: | Fax Number: |
| Email Address: | |
| Authorization | |
| Signature of Plan Sponsor Authorized Person: | Date: |
| | |

Form Return

By mail: Nationwide Retirement Solutions

PO Box 182797

Columbus, OH 43218-2797

By fax: 877-677-4329

(please be sure to include a fax coversheet which

reflects the Plan Sponsor Name)

By email: NRSFORU@nationwide.com

